

AGENDA

BOARD OF SUPERVISORS, COUNTY OF MONO STATE OF CALIFORNIA

Regular Meetings: The First, Second, and Third Tuesday of each month. Location of meeting is specified just below.

MEETING LOCATION Mammoth Lakes Suite Z, 437 Old Mammoth Rd, Suite Z, Mammoth Lakes, CA 93546

Regular Meeting November 19, 2019

TELECONFERENCE LOCATIONS:

1) First and Second Meetings of Each Month: Mammoth Lakes CAO Conference Room, 3rd Floor Sierra Center Mall, 452 Old Mammoth Road, Mammoth Lakes, California, 93546; 2) Third Meeting of Each Month: Mono County Courthouse, 278 Main, 2nd Floor Board Chambers, Bridgeport, CA 93517.

Board Members may participate from a teleconference location. Note: Members of the public may attend the open-session portion of the meeting from a teleconference location, and may address the board during any one of the opportunities provided on the agenda under Opportunity for the Public to Address the Board.

NOTE: In compliance with the Americans with Disabilities Act if you need special assistance to participate in this meeting, please contact Shannon Kendall, Clerk of the Board, at (760) 932-5533. Notification 48 hours prior to the meeting will enable the County to make reasonable arrangements to ensure accessibility to this meeting (See 42 USCS 12132, 28CFR 35.130).

Full agenda packets are available for the public to review in the Office of the Clerk of the Board (Annex I - 74 North School Street, Bridgeport, CA 93517). Any writing distributed less than 72 hours prior to the meeting will be available for public inspection in the Office of the Clerk of the Board (Annex I - 74 North School Street, Bridgeport, CA 93517). **ON THE WEB**: You can view the upcoming agenda at http://monocounty.ca.gov. If you would like to receive an automatic copy of this agenda by email, please subscribe to the Board of Supervisors Agendas on our website at http://monocounty.ca.gov/bos.

UNLESS OTHERWISE SPECIFIED BY TIME, ITEMS SCHEDULED FOR EITHER THE MORNING OR AFTERNOON SESSIONS WILL BE HEARD ACCORDING TO AVAILABLE TIME AND PRESENCE OF INTERESTED PERSONS. PUBLIC MAY COMMENT ON AGENDA ITEMS AT THE TIME THE ITEM IS HEARD.

9:00 AM Call meeting to Order

Pledge of Allegiance

1. OPPORTUNITY FOR THE PUBLIC TO ADDRESS THE BOARD

on items of public interest that are within the subject matter jurisdiction of the Board. (Speakers may be limited in speaking time dependent upon the press of business

and number of persons wishing to address the Board.)

2. RECOGNITIONS

A. PSPS Operational Effectiveness Innovation Award

Departments: Information Technology

5 minutes

(Nate Greenberg) - The Mono County Information Technology Department was recently presented with an Innovation Award for its work on managing Public Safety Power Shutoff events. IT Director Greenberg would like to formally recognize the good work from County and Town staff which led to receiving this award.

Recommended Action: Informational item only.

Fiscal Impact: None.

3. COUNTY ADMINISTRATIVE OFFICE

CAO Report regarding Board Assignments Receive brief oral report by County Administrative Officer (CAO) regarding work activities.

4. DEPARTMENT/COMMISSION REPORTS

5. CONSENT AGENDA

(All matters on the consent agenda are to be approved on one motion unless a board member requests separate action on a specific item.)

A. Children's Medical Services Plan

Departments: Health Department

Mono County Children's Medical Services (CMS) Fiscal Year 2019-2020 Plan. This document includes Certification Statements, agency information, data forms, performance measures and budgets and is an annual requirement for the CMS program. These programs are funded with a mix of Federal Title XIX (Medicaid), Federal Title XXI funds, State General Fund and Realignment dollars totaling \$199,174. This year's allocation is \$82,883 less than the prior year's allocation, yet the scope of work and caseload remains unchanged.

Recommended Action: Approve the Mono County Children's Medical Services (CMS) Plan for fiscal year 2019 – 2020 and authorize the Chairman to sign two copies of the California Children's Services Certification Statement and two copies of the Child Health and Disability Prevention Program Certification Statement.

Fiscal Impact: The Fiscal Year 2019-20 allocation is \$82,883 less than appropriated in the budget. The Department will mitigate the revenue shortfall from a portion of the carryover balance of Public Health Realignment funds.

B. YARTS Grant Application to CalSTA for the 2020 TIRCP Grant

Departments: Board of Supervisors

The Transit and Intercity Rail Capital Program (TIRCP) provides grants from the Greenhouse Gas Reduction Fund (GGRF) to fund transformative capital improvements that will modernize California's intercity, commuter, and urban rail systems, and bus and ferry transit systems, to significantly reduce emissions of greenhouse gases, vehicle miles traveled, and congestion. The Yosemite Area Regional Transportation System (YARTS) has asked the Mono County Board of Supervisors to write a letter if support for its grant application to the California State Transportation Agency (CalSTA).

Recommended Action: Approve letter of support for the YARTS application to CalSTA for the 2020 TIRCP Grant for the purchase of six battery electric over-the-road coach buses and solar mobile charging systems.

Fiscal Impact: None.

C. Consolidation of Elections - Mammoth Lakes Fire Protection District

Departments: Elections

The Mammoth Lakes Fire Protection District has requested that its Special Election on the imposition of a special tax on each parcel of land within the boundaries of the District to pay for fire protection services be consolidated with the 2020 Presidential Primary Election on March 3, 2020. and that the Mono County Elections Division conduct the election and canvass the returns.

Recommended Action: Consider and potentially adopt Resolution R19-____, Approving the Mammoth Lakes Fire Protection District's Request to Consolidate its Special Election with the March 3, 2020 Presidential Primary Election.

Fiscal Impact: Minor costs associated with adding an extra item(s) to the already scheduled ballot. These costs will not be known until after the election. In accordance with Elections Code Section 10002, the Mammoth Lakes Fire Protection District shall reimburse the County for these additional costs.

6. CORRESPONDENCE RECEIVED

All items listed are located in the Office of the Clerk of the Board, and are available for review. Direction may be given to staff regarding, and/or the Board may discuss, any item of correspondence listed on the agenda.

A. Letter from U.S. Congressman Rodney Davis re Ballot Harvesting and State's Response

Departments:

The Mono County Elections office recently received a letter from a ranking member of the U.S. House Committee on House Administration, Rodney Davis, regarding concern over "ballot harvesting" in the State of California. Apparently all

California counties were sent this letter. Upon notification from various counties to the Secretary of State regarding the letter, Secretary Padilla drafted and sent out a reply letter on behalf of all the counties in the state. Both the original letter and his response are attached, for informational purposes.

B. Letter regarding Mill Creek and Wilson System

Letter from the Mono Lake Committee, Inyo National Forest, Bureau of Land Management, California Department of Fish and Wildlife, American Rivers, California Trout and Southern California Edison responding to Board of Supervisors' July 16th letter regarding environmental stewardship and transparency in the Mill Creek and Wilson System in the northern Mono Basin of Mono County. This letter was intended for inclusion with the November 12, 2019, agenda, but was inadvertently omitted.

C. Letter from Crystal Joy Condor re Housing Issues in Mono County

Letter received from Crystal Joy Condor regarding her concerns about housing issues in Mono County.

7. REGULAR AGENDA - MORNING

A. Public Hearing: Proposed Ordinance Amending Chapter 15.40 of Title 15 of the Mono County Code Enacting Housing Mitigation Requirements

Departments: Community Development, Finance

Public Hearing: 9:30 AM (1 hour 30 minutes)

(Wendy Sugimura, Megan Mahaffey) - Proposed ordinance amending Chapter 15.40 of the Mono County Code enacting housing mitigation requirements and resolution setting the fee structure and proposed ordinance continuing existing suspension of housing mitigation requirements until February 9, 2019, or another date as directed.

Recommended Action: (1) Conduct a public hearing on the proposed Housing Mitigation Ordinance, direct staff to make any desired modifications, and introduce, read title and waive further reading of proposed ordinance amending Chapter 15.40 of the Mono County Code enacting housing mitigation requirements; and (2) Introduce, read title and waive further reading of proposed ordinance extending the current suspension of the Mono County Housing Mitigation Ordinance to February 9, 2020, if the new HMO is introduced or another date if the newly proposed HMO is not ready for adoption. Provide direction to staff on the proposed fee schedule resolution and provide any other direction to staff.

Fiscal Impact: None other than staff time. An adopted HMO would create new revenue for housing programs.

B. Public Safety Power Shut-Off Discussion

Departments: Board of Superivsors

One Hour

Discussion of public safety power shut-off events (PSPS events) in Mono County, including specific local concerns and proposed solutions. SCE Executives had been scheduled to attend this item, but before the agenda was finalized, they were called to a meeting in Sacramento. Comments on November 8, 2019 post-event report by Southern California Edison.

Recommended Action: Direct staff to provide feedback to California State Association of Counties (CSAC) on November 8, 2019 PSPS post-event report of Southern California Edison.

Fiscal Impact: None.
Civic Center Update

Departments: Public Works

5 minutes

C.

(Tony Dublino, Director of Public Works) - Monthly update on the progress of the Mono County Civic Center at 96 Thompson Way in Mammoth Lakes

Recommended Action: None, informational only.

Fiscal Impact: None, informational only.

D. Solid Waste Update

Departments: Public Works - Solid Waste

20 minutes

(Justin Nalder) - Update and discussion on recommendations from the 2019 Grand Jury Report relating to future solid waste services.

Recommended Action: Receive information and provide staff with direction as needed.

Fiscal Impact: None - informational only

E. 2019 / 2020 California State Association of Counties (CSAC) Nominations

Departments: Board of Supervisrs

5 minutes

(Chair Peters) - Nomination of a member and alternate to serve on the California State Association of Counties (CSAC) Board of Directors for 2019/20. Appointment of individuals nominated by the Board is made by the CSAC Executive Committee and appointments are for one year.

Recommended Action: Appoint Supervisor Peters to serve on the CSAC Board

of Directors for the 2019/2020 Association year beginning December 5, 2019; appoint Supervisor Jennifer Kreitz to serve as the alternate.

Fiscal Impact: Fiscal impact limited to cost to attend meetings and conferences, estimated at \$2,700 per Supervisor, which is included in the General Fund budget.

F. Appointment of 2020 RCRC Delegates

Departments: Board of Supervisors

5 minutes

(Chair Peters) - Each year the Mono County Board of Supervisors appoints a Delegate and two alternates to serve on the RCRC board. The Delegate and first alternate (for RCRC and Golden State Finance Authority Boards) are Mono County Supervisors; the second alternate (who serves on the RCRC Environmental Services Joint Powers Authority) is typically the Solid Waste Superintendent. RCRC has requested confirmation of delegates/alternates for the 2020 calendar year.

Recommended Action: Appoint Supervisor Stacy Corless as the 2020 RCRC delegate; appoint Supervisor John Peters as the first alternate; appoint Justin Nalder as the second alternate (to the RCRC ESJPA board in his capacity as Solid Waste Superintendent). These appointments will expire in December 2020.

Fiscal Impact: None.

G. Letter of Support for California Department of Fish & Wildlife Proposition 1 Grant Application

Departments: Board of Supervisors

5 minutes

(Chair Peters) - The proposed letter is in support of a Proposition 1 Grant Application to the California Department of Fish & Wildlife for the John Muir Trail Foundation Wilderness Restoration Program, in the Ansel Adams Wilderness.

Recommended Action: Approve and authorize Chair to sign letter of support.

Fiscal Impact: None.

8. OPPORTUNITY FOR THE PUBLIC TO ADDRESS THE BOARD

on items of public interest that are within the subject matter jurisdiction of the Board. (Speakers may be limited in speaking time dependent upon the press of business and number of persons wishing to address the Board.)

9. CLOSED SESSION

A. Closed Session - Human Resources

CONFERENCE WITH LABOR NEGOTIATORS. Government Code Section 54957.6. Agency designated representative(s): Steve Barwick, Stacey Simon,

Dave Butters, Janet Dutcher, and Anne Larsen. Employee Organization(s): Mono County Sheriff's Officers Association (aka Deputy Sheriff's Association), Local 39 - majority representative of Mono County Public Employees (MCPE) and Deputy Probation Officers Unit (DPOU), Mono County Paramedic Rescue Association (PARA), Mono County Public Safety Officers Association (PSO), and Mono County Sheriff Department's Management Association (SO Mgmt). Unrepresented employees: All.

B. Closed Session - Public Employment

PUBLIC EMPLOYEE PERFORMANCE EVALUATION. Government Code section 54957. Title: County Administrative Officer.

C. Closed Session - Exposure to Litigation

CONFERENCE WITH LEGAL COUNSEL – ANTICIPATED LITIGATION. Significant exposure to litigation pursuant to paragraph (2) of subdivision (d) of Government Code section 54956.9. Number of potential cases: one.

D. Closed Session - Existing Litigation

CONFERENCE WITH LEGAL COUNSEL – EXISTING LITIGATION. Paragraph (1) of subdivision (d) of Government Code section 54956.9. Name of case: *United States, Walker River Paiute Tribe v. Walker River Irrigation District et al*, U.S. District Court of Nevada, Case No. 3:73-cv-00127-MMD-WGC.

THE AFTERNOON SESSION WILL RECONVENE NO EARLIER THAN 1:00 P.M.

10. OPPORTUNITY FOR THE PUBLIC TO ADDRESS THE BOARD

on items of public interest that are within the subject matter jurisdiction of the Board. (Speakers may be limited in speaking time dependent upon the press of business and number of persons wishing to address the Board.)

11. BOARD MEMBER REPORTS

The Board may, if time permits, take Board Reports at any time during the meeting and not at a specific time.

ADJOURN



REGULAR AGENDA REQUEST

☐ Print

Denartments: Info	rmation Technology
MEETINGDATE	November 19, 2019

TIME REQUIRED 5 minutes PERSONS Nate Greenberg

SUBJECT PSPS Operational Effectiveness

Innovation Award

APPEARING BEFORE THE BOARD rate Creenberg

AGENDA DESCRIPTION:

(A brief general description of what the Board will hear, discuss, consider, or act upon)

The Mono County Information Technology Department was recently presented with an Innovation Award for its work on managing Public Safety Power Shutoff events. IT Director Greenberg would like to formally recognize the good work from County and Town staff which led to receiving this award.

RECOMMENDED ACTION: Informational item only.
FISCAL IMPACT: None.
CONTACT NAME: Nate Greenberg PHONE/EMAIL: (760) 924-1819 / ngreenberg@mono.ca.gov
SEND COPIES TO:
MINUTE ORDER REQUESTED: YES NO
ATTACHMENTS:
Click to download
No Attachments Available

History

Time	Who	Approval
11/13/2019 3:07 PM	County Administrative Office	Yes
11/13/2019 3:40 PM	County Counsel	Yes
11/13/2019 5:36 PM	Finance	Yes



REGULAR AGENDA REQUEST

____ Print

MEETING DATE November 19, 2019 **Departments: Health Department**

TIME REQUIRED PERSONS APPEARING SUBJECT Children's Medical Services Plan **BEFORE THE BOARD**

AGENDA DESCRIPTION:

(A brief general description of what the Board will hear, discuss, consider, or act upon)

Mono County Children's Medical Services (CMS) Fiscal Year 2019-2020 Plan. This document includes Certification Statements, agency information, data forms, performance measures and budgets and is an annual requirement for the CMS program. These programs are funded with a mix of Federal Title XIX (Medicaid), Federal Title XXI funds, State General Fund and Realignment dollars totaling \$199,174. This year's allocation is \$82,883 less than the prior year's allocation, yet the scope of work and caseload remains unchanged.

RECOMMENDED ACTION:

Approve the Mono County Children's Medical Services (CMS) Plan for fiscal year 2019 - 2020 and authorize the Chairman to sign two copies of the California Children's Services Certification Statement and two copies of the Child Health and Disability Prevention Program Certification Statement.

FISCAL IMPACT:

revenue shortfall from a portion of the carryover balance of Public Health Realignment funds.
CONTACT NAME: Shelby Stockdale PHONE/EMAIL: 760-924-1841 / sstockdale@mono.ca.gov
SEND COPIES TO:
Shelby Stockdale
Sandra Pearce
Kim Bunn
MINUTE ORDER REQUESTED: VES IN NO

ATTACHMENTS:

Click to download D Staff Report CMS Plan FY 19-20

History

Time	Who	Approval
11/8/2019 3:05 PM	County Administrative Office	Yes
11/12/2019 10:24 AM	County Counsel	Yes
11/13/2019 5:33 PM	Finance	Yes

P.O. Box 476, Bridgeport, Ca 93517 Phone (760) 932-5580 • Fax (760) 932-5284 P.O. Box 3329, Mammoth Lakes, Ca 93546 Phone (760) 924-1830 • Fax (760) 924-1831

DATE: November 19, 2019

TO: Honorable Board of Supervisors

FROM: Shelby Stockdale, Health Program Manager/PHN SUBJECT: Mono County Children's Medical Services (CMS) Plan

Fiscal Year 2019-2020.

RECOMMENDED ACTION:

That the Board of Supervisors approve the Mono County Children's Medical Services (CMS) Plan for fiscal year 2019 – 2020 and authorize the Chairman to sign two copies of the California Children's Services Certification Statement and two copies of the Child Health and Disability Prevention Program Certification Statement.

DISCUSSION:

In Mono County, California Children's Services (CCS), California Health and Disability Prevention Program (CHDP) and Health Care Program for Children in Foster Care (HCPCFC) services are provided through the Mono County Health Department. All three programs are integrated within the California Department of Health Care Services (DHCS) under Children's Medical Services (CMS). These programs provide a variety of medical services to eligible children. The Mono County Health Department receives funding to provide administration and case management services in support of these programs.

The CCS Program provides diagnostic and treatment services to financially eligible children with qualifying medical conditions. Case management, provided by a Mono County Public Health CCS nurse, includes finding appropriate providers; obtaining authorizations for care, equipment, supplies and medications; assistance with scheduling; reviewing medical reports; and acting on recommendations and referrals. Additionally, a Medical Therapy Conference is held twice a year to coordinate referrals for care, physical and occupational therapy, and the ordering and creation of specialized equipment for children with chronic orthopedic or neuromuscular conditions.

The CHDP Program provides periodic, well child exams for financially eligible children. The program includes physical exams and immunizations; and referrals for treatment. CMS staff at Mono County

Public Health review all reports and make referrals to appropriate agencies and specialists as needed.

The HCPCFC Program provides medical case management for Mono County children who are placed in Foster Care through Child Welfare Services or the Probation Department. The HCPCFC nurse at Mono County Public Health provides medical case management services to ensure each child's health needs are met until the child returns to his or her family; is emancipated at age 18; is placed in extended Foster Care through AB 12; or finishes high school.

FISCAL IMPACT:

There is zero impact to the Mono County General Fund.

These programs are funded with a mix of Federal Title XIX (Medicaid), Federal Title XXI funds, State General Fund, and Realignment dollars totaling \$199,174.

The Fiscal Year 2019 – 2020 allocation is \$82,883 less than the 2018-2019 allocation of \$282,057, however, the scope of work for the program and caseload remain unchanged. The Department intends to mitigate the revenue shortfall with Public Health Realignment funds.

If there any questions regarding this item, please contact Shelby Stockdale at 760.924.1841.

Submitted by: Shelby Stockdale, Health Program Manager/PHN

Reviewed by: Sandra Pearce, Public Health Director

CHILDREN'S MEDICAL SERVICES PLAN

MONO COUNTY

FISCAL YEAR

2019-2020

Plan and Budget Required Documents Checklist

MODIFIED FY 2019-2020

County/City:		y: MONO	Fiscal Year:2019-2020
		Document	Page Number
1.	Checklis	st	2,3
2.	Agency	Information Sheet	4,5
3.	Certifica	tion Statements	
	A. Certif	ication Statement (CCS) – Original and one photocopy	6
	B. Certif	ication Statement (CHDP) – Original and one photocopy	7
4.	Agency	Description	
	A. Bri	ef Narrative	8-9
	B. Or	ganizational Charts for CCS, CHDP, and HCPCFC	Retain locally
	C. CC	S Staffing Standards Profile	Retain locally
	D. Inc	numbent Lists for CCS, CHDP, and HCPCFC	11-13
		ril Service Classification Statements – Include if newly established, oposed, or revised	N/A
	F. Du	ty Statements – Include if newly established, proposed, or revised	15-29
5.	Impleme	entation of Performance Measures – Performance Measures	31-50
6.	Data Fo	rms	
	A. CC	S Caseload Summary	52-54
	B. CH	IDP Program Referral Data	55
7.	Memora	nda of Understanding and Interagency Agreements List	
	A. MC	DU/IAA List	57
	B. Ne	w or Revised MOU or IAA	none
	C. CH	IDP IAA with DSS biennially	Retain locally
	D. Into	erdepartmental MOU for HCPCFC biennially	Retain locally
8.	Budgets		
	A. CH	IDP Administrative Budget (No County/City Match)	
	1.	Budget Summary	59
	2.	Budget Worksheet	60
			·

County/City:		/City:	MONO	Fiscal Year:2019-2020
			Document	Page Number
	B.	CHDF	P Administrative Budget (County/City Match) - Optional	
		1.	Budget Summary	N/A
		2.	Budget Worksheet	N/A
	C.	CHDF	P Foster Care Administrative Budget (County/City Match) - Option	onal
		1.	Budget Summary	61
		2.	Budget Worksheet	62
	D.	НСРО	CFC Administrative Budget	
		1.	Budget Summary	63
		2.	Budget Worksheet	64
		3.	Budget Justification Narrative	N/A
	E.	ccs.	Administrative Budget	
		1.	Budget Summary	67, 68
		2.	Budget Worksheet	69-75
		3.	Budget Justification Narrative	N/A
	G.	Other	Forms	
		1.	County/City Capital Expenses Justification Form	N/A
		2.	County/City Other Expenses Justification Form	N/A
9.		Mana	gement of Equipment Purchased with State Funds	
		1.	Contractor Equipment Purchased with DHCS Funds Form (DHCS1203)	N/A
		2.	Inventory/Disposition of DHCS Funded Equipment Form (DHCS1204)	N/A
		3.	Property Survey Report Form (STD 152)	N/A

Agency Information Sheet

County/City: Mono	Fiscal Year: 2019-2020
-------------------	-------------------------------

Official Agency

Name:	Mono County Health Department	Address:	437 Old Mammoth Rd, Suite Q PO Box 3329
Health Officer	Tom Boo, MD, FAAFP, DTM&H	-	Mammoth Lakes, CA 93546

CMS Director (if applicable)

Name:	Shelby Stockdale BSN, RN, PHN	Address:	437 Old Mammoth Rd, Suite Q PO Box 3329
Phone:	760-924-1841	_	Mammoth Lakes, CA 93546
Fax:	760-924-1831	E-Mail:	sstockdale@mono.ca.gov

CCS Administrator

Name:	Shelby Stockdale BSN, RN, PHN	Address:	437 Old Mammoth Rd, Suite Q PO Box 3329
Phone:	760-924-1841	_	Mammoth Lakes, CA 93546
Fax:	760-924-1831	E-Mail:	sstockdale@mono.ca.gov

CHDP Director

Name:	Tom Boo, MD, FAAFP, DTM&H	Address:	437 Old Mammoth Rd, Suite Q PO Box 3329
Phone:	760-924-1830	_	Mammoth Lakes, CA 93546
Fax:	760-924-1831	E-Mail:	tboo@mono.ca.gov

CHDP Deputy Director

Name:	Shelby Stockdale BSN, RN, PHN	Address:	437 Old Mammoth Rd, Suite Q PO Box 3329
Phone:	760-924-1841	_	Mammoth Lakes, CA 93546
Fax:	760-924-1831	E-Mail:	sstockdale@mono.ca.gov

Clerk of the Board of Supervisors or City Council

Name:	Shannon Kendall	Address:	PO Box 237
Phone:	760-932-5533		Bridgeport, CA 93517
Fax:	760-932-5531	E-Mail:	skendall@mono.ca.gov

Director of Social Services Agency

Name:	Kathy Peterson		PO Box 2969	
Phone:	760.924.1763	_	Mammoth Lakes, CA 93546	
Fax:	760.932-5287	E-Mail:	kpeterson@mono.ca.gov	

Chief Probation Officer

Name:	Karin Humiston		PO Box 596	
Phone:	760-932-5572		Bridgeport, CA 93517	
Fax:	760-932-5571	E-Mail:	khumiston@mono.ca.gov	

Certification Statement - California Children's Services (CCS)

County/City: _	Mono	Fiscal Year:	<u>2019 - 2020</u>				
I certify that the CCS Program will comply with all applicable provisions of Health and Safety Code, Division 106, Part 2, Chapter 3, Article 5, (commencing with Section 123800) and Chapters 7 and 8 of the Welfare and Institutions Code (commencing with Sections 14000-14200), and any applicable rules or regulations promulgated by DHCS pursuant to this article and these Chapters. I further certify that this CCS Program will comply with the Children's Medical Services Plan and Fiscal Guidelines Manual, including but not limited to, Section 9 Federal Financial Participation. I further certify that this CCS Program will comply with all federal laws and regulations governing and regulating recipients of funds granted to states for medical assistance pursuant to Title XIX of the Social Security Act (42 U.S.C. Section 1396 et seq.) and recipients of funds allotted to states for the Maternal and Child Health Services Block Grant pursuant to Title V of the Social Security Act (42 U.S.C. Section 701 et seq.). I further agree that this CCS Program may be subject to all sanctions or other remedies applicable if this CCS Program violates any of the above laws, regulations and policies with which it has certified it will comply.							
Signature of CC	S Administrator	Date Signed					
Signature of Director or Health Officer Date Signed							
Signature and T	Signature and Title of Other – Optional Date Signed						
I certify that this	plan has been approved by the local governing	body.					
Signature of Loc	al Governing Body Chairperson	Date					

Certification Statement - Child Health and Disability Prevention (CHDP) Program

County/City:	city: Mono		2019-2020					
Code, Division 1 and Institutions (and 14200), Wel	certify that the CHDP Program will comply with all applicable provisions of Health and Safety Code, Division 106, Part 2, Chapter 3, Article 6 (commencing with Section 124025), Welfare and Institutions Code, Division 9, Part 3, Chapters 7 and 8 (commencing with Section 14000 and 14200), Welfare and Institutions Code Section 16970, and any applicable rules or regulations promulgated by DHCS pursuant to that Article, those Chapters, and that section. further certify that this CHDP Program will comply with the Children's Medical Services Plan and Fiscal Guidelines Manual, including but not limited to, Section 9 Federal Financial							
and Fiscal Guide Participation. I for regulations gove assistance pursu further agree that applicable if this		on 9 Federal I bly with all fede d to states for J.S.C. Section ctions or othe	Financial eral laws and medical 1396 et seq.). I r remedies					
Signature of CHI	DP Director	Date Signed						
Signature of Dire	Signature of Director or Health Officer Date Signed							
Signature and Ti	Signature and Title of Other – Optional Date Signed							
I certify that this	certify that this plan has been approved by the local governing body.							
Signature of Loc	al Governing Body Chairperson	Date						

Agency Brief Narrative

As Mono County is an extremely rural county, specialist medical care requires out of county travel of at least 5 hours or more. Travel out of the county can be very difficult at times of the year due to heavy snow fall, road closures, or travel restrictions. Very few specialists practice in Mono County, especially pediatric specialists. In addition to the four pediatricians, the only local clinic with pediatric specialists is the dental clinic.

Since many families are at or below the federal poverty level in Mono County, out of pocket payments and out of county travel have significant financial impact and often families are not able to follow through with the recommended specialist care as a result. For our out of town specialist referrals, families may not be able to take the needed days off from work or have the transportation and must coordinate with other family and friends to travel, thus adding to the delay in receiving care. We have also found that some specialists have more than a month long wait list and, finally, fewer and fewer local and state-wide providers accept Managed Care Medi-Cal for payment.

The California Children's Services (CCS) program provides diagnosis and treatment services at Loma Linda University Medical Center; Lucille Packard; University of California at Davis; Children's Hospitals of Orange County, Los Angeles, San Diego, and Central California for special needs children to age 21 in Mono County. The CCS program is mandated by the Welfare and Institutions Code and the California Code of Regulations (Title 22, Section 51013) to act as an "agent of Medi-Cal" for Medi-Cal beneficiaries with CCS medically eligible conditions. Services for children with CCS eligible medical conditions are 'carved out', which means that children receive treatment directly related to their CCS medical condition through the CCS program; and primary care and other medical services are provided through their Medi-Cal Managed Care plan. The CCS administrator at Mono County Health Department coordinates medical eligibility through the California DHCS Systems of Care Division, Southern California Regional Office; provides case management services; and coordinates physical and occupational therapy with Mammoth Hospital, Northern Inyo Hospital and Mono County Office of Education.

A Medical Therapy Conference is held twice a year for children in Inyo and Mono Counties with neuromuscular, musculoskeletal, or muscular disabilities. Families and children consult with a pediatric orthopedic surgeon, pediatrician, registered dietician, physical and occupational therapists, an orthotist, and a durable medical equipment provider. The goal of the Medical Therapy Program is to assist each eligible child to obtain his or her maximum physical potential by evaluating needs for therapy, special equipment, or bracing.

Due to the small population size of Mono County, the structure of the Child Health and Disability Prevention (CHDP) program is the interface between two agencies: Mono County Public Health and Department of Social Services. In Mono County, the Health Department handles the administrative aspects of CHDP; the Department of Social Services educates and refers their clients to CHDP when appropriate; and Sierra Park Pediatric pediatricians are the providers. The CHDP Deputy Director works with the Medi-Cal eligibility program manager in Social Services as well as the physicians within the CHDP program. The CHDP Deputy Director meets quarterly with Managed Care Medi-Cal providers to facilitate case coordination with the medical referrals documented on the CHDP exam. Managed Care Medi-Cal providers in Mono County are California Health and Wellness and Anthem Blue Cross. The CHDP case worker handles the data input and vision, dental, and other pediatric specialty referrals.

The CHDP Deputy Director coordinates both Social Services and the CHDP providers for the most accurate and comprehensive care to the CHDP clients and their families. Reviews for audiology, vision screening, and anthropometric BMI training are completed by Sierra Park Pediatric nurses. In-services for Social Services eligibility workers consisted of a history of CHDP and the referral process. CHDP staff use the MEDS system to ensure the best collaboration with the Department of Social Services.

Health Department CHDP staff also participate in the Breastfeeding Taskforce, Nutrition and Physical Activity Task Force, Prevention Coalition, and Oral Health Coalition to increase collaborative efforts and develop linkages to care.

The Health Care Program for Children in Foster Care is housed at the Public Health Department with collaboration between the Health Department, Department of Social Services and Department of Probation for case management purposes. The Foster Care Nurse works with Child Protective Services and Probation during out-of-home placement of children 0-18 and those young adults who are part of AB 12 (California Fostering Connections to Success Act) to ensure that developmental, medical, dental and mental health needs are met. As required, all medical information obtained by the Foster Care Nurse is then entered into CWS/CMS by Child Welfare Services or Probation for documentation purposes.

The Foster Care Nurse participates in CPS visits, Multidisciplinary Team Conferences with the Department of Social Services, Child, Family and Team meetings and 'Wraparound Services.' The latter is a family-centered process which focuses on the needs of the family and child who has been or is at risk of out of home placement. The desired outcome is for more children to be able to remain with their families or relatives in the community.

CHILDREN'S MEDICAL SERVICES PLAN

MONO COUNTY

INCUMBENT LISTS

FISCAL YEAR

2019-2020

Incumbent List - California Children's Services

For FY 2019-2020, complete the table below for all personnel listed in the CCS budgets. Use **the same** job titles for both the budget and the incumbent list. Total percent for an individual incumbent should **not be over 100 percent**.

Specify whether job duty statements or civil service classification statements have been revised or changed. Only submit job duty statements and civil service classification statements that are new or have been revised. This includes (1) changes in job duties or activities, (2) changes in percentage of time spent for each activity, and (3) changes in percentage of time spent for enhanced and non-enhanced job duties or activities.

Identify Nurse Liaison positions using: **MCMC** for Medi-Cal Managed Care; **IHO** for In-Home Operations, and; **RC** for Regional Center.

County/City:Mono Fiscal Year: 2019-2020

Job Title	Incumbent Name	FTE % on CCS Admin Budget	Have Job Duties Changed? (Yes or No)	Has Civil Service Classification Changed? (Yes or No)
CCS Administrator	Shelby Stockdale	.05	No	No
CCS Case Manager	Shelby Stockdale	.40	No	No
CCS Case Manager	Jacinda Croissant	.025	No	No
MTP Liaison	Shelby Stockdale	.05	No	No
MTP Liaison	Jacinda Croissant	.00	No	No
CCS Coordinator	Olivia Wilson	.90	No	No
CMS Fiscal Agent	Kimberly Bunn	.01	No	No
Public Health Director	Sandra Pearce	.01	No	No

State of California - Health and Human Services Agency Department of Health Care Services - Children's Medical Services

Incumbent List - Child Health and Disability Prevention Program

For FY 2019-2020, complete the table below for all personnel listed in the CHDP budgets. Use **the same** job titles for both the budget and the incumbent list. Total percent for an individual incumbent should **not be over 100 percent**.

Specify whether job duty statements or civil service classification statements have been revised or changed. Only submit job duty statements and civil service classification statements that are new or have been revised. This includes (1) changes in job duties or activities, (2) changes in percentage of time spent for each activity, and (3) changes in percentage of time spent for enhanced and non-enhanced job duties or activities.

County/City: Mono Fiscal Year: 2019-2020

Job Title	Incumbent Name	FTE % on CHDP No County/ City Match Budget	FTE % on CHDP County/ City Match Budget	FTE % in Other Programs (Specify)	Have Job Duties Changed ? (Yes or No)	Has Civil Service Classificatio n Changed? (Yes or No)
CHDP Director	Dr. Tom Boo	.01	-	.99 other	No	No
CHDP Deputy Director	Shelby Stockdale	.015	-	.45 CCS .05 MTP .16 HCPCFC .31 other	No	No
CHDP Case Manager	Shelby Stockdale	.015	-	.45 CCS .05 MTP .16 HCPCFC .31 other	No	No
CHDP Coordinator	Olivia Wilson	.01	-	.90 CCS .01 MTP .08 other	No	No
CMS Fiscal Agent	Kimberly Bunn	.01	-	.01 CCS .98 Other	No	No
Public Health Director	Sandra Pearce	.01	-	.01 CCS .98 Other	No	No

Incumbent List - Health Care Program for Children in Foster Care

For FY 2019-20 complete the table below for all personnel listed in the HCPCFC and CHDP Foster Care Administrative (County/City) budgets. Use **the same** job titles for both the budget and the incumbent list. Total percent for an individual incumbent should **not be over 100 percent**.

Specify whether job duty statements or civil service classification statements have been revised or changed. Only submit job duty statements and civil service classification statements that are new or have been revised. This includes (1) changes in job duties or activities, (2) changes in percentage of time spent for each activity, and (3) changes in percentage of time spent for enhanced and non-enhanced job duties or activities.

County/City: Mono Fiscal Year: 2019-2020

Job Title	Incumbent Name	FTE % on HCPCFC Budget	FTE % on FC Admin County/City Match Budget	FTE % in Other Programs (Specify)	Have Job Duties Changed? (Yes or No)	Has Civil Service Classification Changed? (Yes or No)
Foster Care PHN	Shelby Stockdale	.12	.04	.03 CHDP .45 CCS .05 MTP .31other	No	No

CMS PLAN MONO COUNTY

DUTY STATEMENTS

FISCAL YEAR **2019-2020**

CCS ADMINISTRATOR—DUTY STATEMENT

(HEALTH PROGRAM MANAGER)

Shelby Stockdale BSN, RN, PHN .05 CCS

The public health nurse administers the CCS program in the local dependent county. The public health nurse has direct contact with the family, acting as an advocate in obtaining the appropriate health services and as a liaison between the medical provider, the community, and the regional office that provides the administrative component of the program.

- 5% Prepare and submit the annual CCS administrative plan and budget including required documents and reports.
- 5% Provide consultation and technical assistance for program administration. Assess and evaluate CCS program on a continuing basis. Assess, plan for and develop any needed CCS specialty clinics.
- 5% Recruit CCS providers, including the paneling process and orientation to CCS, and support to maintain ongoing provider commitment to CCS.
- Supervise CCS staff in case management and in the maintenance of the CCS program, assuring program compliance, including performance evaluations and scheduling.
- 5% Provide training and orientation to new CCS staff. Provide outreach and education to providers about CCS program and paneling opportunities.
- 3% Supervise local CCS activities and referrals in coordination with SCRO.
- 2% Attend interagency and community meetings to enhance and integrate CCS services into the community.

CCS CASE MANAGER - DUTY STATEMENT

(HEALTH PROGRAM MANAGER/PHN)

Shelby Stockdale BSN, RN, PHN .40 CCS

Jacinda Croissant BSN, RN, PHN .025 CCS

The public health nurse administers the CCS program in the local dependent county. The public health nurse has direct contact with the family, acting as an advocate in obtaining the appropriate health services and as a liaison between the medical provider, the community, and the regional office that provides the administrative component of the program.

- 5% Identify children with potential CCS medically eligible conditions and assists with the referral/application process.
- 10% Act as liaison between the family, medical provider, community and the Southern California Regional Office through a case management plan developed with the family.
- Participate in conferences on behalf of CCS clients as necessary to coordinate service needs and program benefits.
- 15% Using skilled professional nursing expertise, review CCS medical reports to coordinate appropriate action with regional office.
- 5% Coordinate client care by referring to other appropriate agencies. Coordinate client care between specialty CCS clinics and providers.
- 5% Attend training programs provided by CCS to stay current with policy/procedure and case management.
- 2% Direct clerical staff in correspondence to families, providers and the regional office.

MTP LIAISON – DUTY STATEMENT

(HEALTH PROGRAM MANAGER)

Shelby Stockdale BSN, RN, PHN .05 MTP

Jacinda Croissant BSN, RN, PHN .00 MTP

The public health nurse administers the CCS program in the local dependent county. The public health nurse has direct contact with the family, acting as an advocate in obtaining the appropriate health services and as a liaison between the medical provider, the community, and the regional office that provides the administrative component of the program.

Administration:

- Act as Medical Therapy Program (MTP) liaison to the Local Education Agency (LEA) to coordinate activities with special education. Participate in interagency meetings for planning, coordination of client care, and training.
- 5% Assist in the maintenance of an IAA with MCOE.
- 5% Coordinate the biannual MTCs for CCS clients. Direct clerical assistance for MTP liaison and MTC activities.

Case Management:

- 5% Attend IEP and IFSP meetings for MTP clients when requested by the parent or LEA to coordinate client care or supervise designee.
- 2% Attend training and updates for CCS-MTP liaison activities.
- 3% Coordinate client care and follow-up services from the MTC.

CCS COORDINATOR - DUTY STATEMENT

(Community Health Outreach Specialist)

Olivia Moreno .90 CCS

This is a non-professional position under the direct supervision of the CCS Administrator that assists with various components and client case management of the CCS program. State CMS refers to this county position as a Case Management/Program Eligibility Technician. This position includes but is not limited to identification of potential medically eligible children, assistance in case management including the application process, insurance coverage, financial/residential eligibility, maintenance of records and program timelines. It also assists with coordination of clinics, outreach and health education promotion, reporting and administrative assistance, and translation.

PROGRAM ELIGIBILITY

- 10% Receive and process CCS referrals. Utilize CMSNet for client data and communication with regional office. Obtain necessary medical documentation from family/provider to ensure a completed CCS referral as required by the program. Give to skilled nursing staff for review. Provide correspondence to the family and providers regarding client eligibility.
- Determine financial and residential CCS eligibility through MEDS, EDS, and interviews of the applicant and family. Do annual CCS financial and residential eligibility re-determinations.
- 5% Communicate effectively with Medi-Cal eligibility as needed. Help family problem-solve with Medi-Cal when needed. Must have a working knowledge of EDS and MEDS system.

CASE MANAGEMENT

- 15% Work closely with and under the direction of the local nurse case manager and regional office to provide case management activities for the client/family, obtain medical reports, request and monitor authorizations, coordinate appointments with CCS providers, keep records, and monitor CMSNet updates.
- 2% Maintain a tracking system to ensure a timely response to the family and compliance with CCS case management timelines. Process case closures when applicable. Send county CCS Notice of Action letters.
- 3% Identify barriers to client services, including family's need for transportation, food and lodging assistance; need for interpreter. Refer family for assistance.

- Assist with interpretation for CCS case management work with Spanish-speaking families. Some of this may be strictly translation and some may be independent case management in Spanish as directed by the PHN.
- 10% Refer to Medi-Cal and other services if potentially eligible.
- Assist in coordination of specialty CCS clinics, i.e. MTC. Assist in preparation, scheduling, collection of medical documents and reports, authorizations for clinics and IEP.

PROVIDER SUPPORT

- 5% Assist with CCS orientation and trainings to providers, and ongoing staff education.
- 10% Respond to inquiries by clients and providers regarding program difficulties (billing, missing authorizations, scheduling appointments) and help to problem-solve.
- Participate in required training by county/state including CCS program and case management, including MEDS, CMSNet and EDSNet training.
- 2% Monitor and verify CCS claims on monthly expenditure reports. Follow-up if claim problems noted for specific providers.

ADMINISTRATIVE SUPPORT

Maintain CCS databases and do data entry for case management, analysis and reporting. Assist in preparation of annual CMS plan. Prepare required census reports; prepare quarterly reports for state and budget requirements.

COUNTY OF MONO CHILDREN'S MEDICAL SERVICES

CMS FISCAL AGENT – DUTY STATEMENT

(Public Health Fiscal and Administrative Officer)

Kimberly Bunn .02 CMS (0.1 CCS, 0.1 CHDP)

The Children's Medical Services Program fiscal agent performs all fiscal duties in support of the CMS program. The duties include but are not limited to:

- 1. Preparation of budget and any budget revisions.
- 2. Prepare materials necessary for submission to the Board of Supervisors for approval.
- 3. Prepares invoices.
- 4. Processes all invoices for payment through the Auditor's office.
- 5. Oversees the data entry of time studies.
- 6. Deposits all receipts in appropriate accounts.
- 7. Maintains inventory of program equipment.
- 8. Prepares fiscal information for periodic reports.
- 9. Other duties as required.

PUBLIC HEALTH DIRECTOR - DUTY STATEMENT

Sandra Pearce PHN .02 CMS (0.1 CCS, 0.1 CHDP)

The public health director supervises all Public Health staff in the local county, including supervision of the CMS and HCPCFC programs. The director is responsible for planning, organizing and directing the activities of all county-wide public health programs.

Oversee the planning, organization, and coordination of the Public Health Division in the local county.

Supervise, train, assign and evaluate staff including new employee orientation.

Plan, develop, justify and manage a program budget according to division and funding source requirements; maintain budgetary control.

Ascertain program needs and lead staff in setting vision, goals, and objectives.

Coordinate ongoing emergency response activities with other county departments.

Serve as a resource and technical consultant, and explains the health department role and policies, laws, and regulations in assigned area to officials, groups and individuals.

Develop, write and implement grant proposals.

CHDP DIRECTOR - DUTY STATEMENT

(COUNTY HEALTH OFFICER)

Tom Boo, MD, FAAFP, DTM&H .01 CHDP

The County Health Officer is to direct the enforcement of Federal, State, and local health laws and relations and has responsibility for planning and providing direction to the County as a professional medical consultant. The health officer also fulfills the CHDP Director position for the CHDP program in the local county.

- 5% CHDP Director help plan and evaluate the CHDP Gateway program and its interaction within the community and other organizations/agencies involved in the delivery of health services to the target population. Provide consultation and medical direction for local CHDP Deputy Director, other health professional and ancillary staff in CHDP program
- NA Uphold local health orders, ordinances, and regulations prescribed by the State Department of Services and State statutes relating to public health.
- NA Assesses community health status and reports on the health status of the community using multiple epidemiologic, survey and statistical methods.
- NA Must legally respond to public health emergencies and develop an integration plan for Health Department staff into the County Disaster Management Team.
- NA Plans, develops, approves, and implements medical protocols and procedures for Public Health programs and services, for Sheriff emergency services and for jail inmate screening and sick calls
- NA Acts in an advisory and public relations capacity on the administration of Federal, State and County medical care programs
- NA Provides medical consultation and health information to the public, community and county staff, health providers, and may offer Public Health education.

COUNTY OF MONO CHDP PROGRAM

CHDP DEPUTY DIRECTOR – DUTY STATEMENT

(HEALTH PROGRAM MANAGER)

Shelby Stockdale BSN, RN, PHN .015 CHDP

The public health nurse administers the CHDP program in the local county. This position includes but is not limited to deputy director duties and administration of program policies and procedures, data analysis and program planning, supervision of case management, provider enrollment/disenrollment, and supervision of health professional and ancillary staff activities.

PROVIDER ORIENTATION AND TRAINING

- 5% Provider Recruitment outreach and recruitment for CHDP providers.
- 15% Provider Orientation and Education orient providers to CHDP PM 160 health assessments, utilization of program, staff training and technical assistance.
- 5% Provider Audits –review medical records (PM 160, etc) for documentation of services, identify training needs and provide medical/technical assistance.
- 5% Medical Quality Assurance review qualifications and standards with CHDP providers and compliance with the CHDP Provider Manual.

LIAISON ACTIVITIES

- 3% Regional Meetings share local county health issues, methodology and implementation of the CHDP Program, and outreach efforts to the target population.
- 15% Community/Interagency Liaison coordinate CHDP activities with Welfare (Child Protective Services, Foster Care, Medi-Cal and AFDC), IZ, WIC, CCS, Head Start, Department of Education, including defining health needs of the children of mutual concern and sharing problems and solutions the delivery of services.
- Administration and Supervision: provide data for documentation required by the county and state, including time studies, input on budgets, claims, and the supervision and training of the local CHDP staff. Administrative duties including staff performance evaluations and staff scheduling.

CARE COORDINATION

5% Supervision of CHDP staff for PM 160 case management to ensure the completion of any referrals for diagnosis and treatment.

- 10% Supervision of local CMS health professional and ancillary staff in CHDP program activities of informing and linking children/families to services and accessing health care. This also includes identifying potential clients and supporting the application process for Medi-Cal Insurance by clients.
- 5% HCPCFC supervise the HCPCFC program and case management for foster care children with CWS/Probation.

INFORMING/LINKING ACTIVITIES

- 5% Education Materials identify and evaluate existing sources of education materials for their appropriateness and local use; consult with providers regarding materials most appropriate for clients; utilize with training and orientation of providers.
- 5% Promote outreach within the community, linking the target population to CHDP services and providers.

COUNTY OF MONO CHDP PROGRAM

CHDP CASE MANAGER—DUTY STATEMENT

(HEALTH PROGRAM MANAGER)

Shelby Stockdale BSN, RN, PHN .015 CHDP

Under the direction of the CHDP Deputy Director, the public health nurse provides skilled medical expertise for the CHDP Gateway program in the local county. The public health nurse has direct contact with the family, acting as an advocate in obtaining the appropriate health services, case management and liaison between the medical provider, community, and the state offices. This position also includes provider education and support.

PROVIDER SUPPORT

- Assist in orienting providers to CHDP enrollment, PM 160 health assessments, and provide ongoing staff training and technical assistance.
- 5% Provide ongoing consultation and technical assistance to CHDP providers.

LIAISON and LINKING/INFORMING

- 5% Promote outreach for CHDP within the community. Oversee local CHDP program activities informing and linking the target population to services and accessing health care.
- 5% Attend interagency and community meetings to enhance and integrate CHDP services into the community. Act as liaison for CHDP program, providing direction and support to providers, social services, other health department programs (WIC, MCH, IZ etc) and state regional office.
- 5% Attend state trainings for CHDP to keep current on policy/procedure and changes.
- Identify and evaluate existing resources of CHDP educational and outreach materials for their appropriateness and local use; consult with providers regarding materials most appropriate for clients; utilize with training and orientation of providers.
- 10% Identify potential CHDP clients and support the application process for Medi-Cal Insurance by clients. Work closely with social services and eligibility workers.

CASE MANAGEMENT

- 5% Identify children with potential need of CHDP exams and assist with the referral/application process.
- 20% Case management and care coordination of CHDP PM 160s to ensure the completion of any referrals for diagnosis and treatment.
- 10% Maintain case data documentation and formulate necessary state and local reports as directed.

HEALTH EDUCATION

- 5% Collaborate with WIC clinics and other community events to provide health education and outreach to target population regarding CHDP services.
- 10% Provide community health education on various health topics such as Lead Poisoning, Anemia, Early Childhood Caries (ECC), and other health topics.

COUNTY OF MONO CHDP PROGRAM

CHDP COORDINATOR - DUTY STATEMENT

(CHOS – Community Health Outreach Specialist)

Olivia Wilson .01 CHDP

This is a non-professional position under the direct supervision of the CHDP Deputy Director that assists with various CHDP program components and client case management. This position includes but is not limited to assistance in case management including application process, insurance coverage, referrals and diagnosis/treatment follow-up, maintenance of records and data base. It also assists with outreach and education, reporting and administrative assistance, and translation as needed.

LINKING/INFORMING

- 5% Follow-up on CHDP PM357s from Social Services and maintain record of informed eligible clients. Contact families requesting more information about CHDP, provide transportation and scheduling assistance, and complete documentation in database.
- 5% Communicate effectively with Medi-Cal system for eligibility as needed. Help family problemsolve with Medi-Cal when needed. Must have a working knowledge of EDS and MEDS system.
- 3% Assist in CHDP program outreach and education to families, providers, agencies and in the community.
- 2% Refer children to CCS, EPSDT Services, or other services if potentially eligible.
- Assist the family with the joint application for Medi-Cal Insurance when appropriate for CHDP to access future health care.

CARE COORDINATION

- 10% Assist with CHDP PM 160 referrals for further diagnosis/treatment and provide case management under the direction of a skilled nurse.
- 10% Determine financial and residential CHDP eligibility through MEDS, EDS, or family interviews for diagnosis/treatment referrals.
- 2% Maintain a tracking system to ensure a timely response to the family and compliance with PM 357 and PM 160 case management timelines.

- 3% Identify barriers to client services, including family's need for transportation and/or interpreter services. Refer family for assistance.
- Assist with interpretation for CHDP case management work with Spanish-speaking families.

 Some of this may be strictly translation and some may be independent case management in Spanish as directed by the PHN.

PROVIDER ORIENTATION AND TRAINING

- 5% Assist with CHDP orientation and training to providers.
- 5% Respond to inquiries by clients and providers regarding program difficulties (billing, missing authorizations, scheduling appointments) and help to problem-solve.
- Participate in required training by county/state including program and case management, MEDS and EDS Net for provider support.
- 2% Monitor CHDP provider claims on monthly expenditure reports. Follow-up if claim problems noted for specific providers.
- 3% Distribution of CHDP Provider Information Notices, Provider list and state approved brochures to the County Department of Social Services, and information to individuals as directed by the CHDP Deputy Director.

ADMINSTRATIVE SUPPORT

- 15% Receive necessary medical documentation from provider to ensure a complete CHDP PM 160 exam and/or referral as required by the program. Enter into database and give to skilled nursing staff for review.
- Maintain CHDP databases and data entry for case management, analysis and reporting. Assist in preparation of annual CMS plan. Prepare required census reports; prepare quarterly reports for state and budget requirements.

Health Care Program for Children in Foster Care (HCPCFC)

FOSTER CARE PHN—DUTY STATEMENT

(HEALTH PROGRAM MANAGER)

Shelby Stockdale BSN, RN, PHN .16 HCPCFC

This is a skilled nursing position under the direct supervision of the CHDP Deputy Director to assist with medical case management of children placed in foster care. The nurse works closely with Child Welfare Services (CWS) and Probation during out-of-home placement of children 0-18 years old, and those placed in extended Foster Care through AB12, following the Mono County HCPCFC MOU and SOW.

Duties:

CASE MANAGEMENT

- Obtain health information (PM 160s, IZ records, exam reports) for children placed in foster care through CWS or Probation.
- 25% Provide current information to CWS to update health history, health information, and needs in Health Passport for each foster child.
- 10% Provide training and education for professionals and paraprofessionals in agencies, including court system, to increase awareness and interest in health needs for foster children and coordination of care.
- 10% Provide training and education to SCP regarding special health needs, health care and services desired for the foster child. Provide health recommendations to the child's biological parents upon reunification or to the foster child upon emancipation, including health providers and resources.
- 10% Assist social workers in developing the required court plans, for inclusion of health needs if appropriate. Collaborate in preparation of the written plan (usually every 6 months).
- 10% Collaborate with in-county and out-of-county CHDP providers and CHDP staff to identify adequate of providers to see foster care children.
- 10% Maintain a tracking system to follow health care for the foster child in placement and follow up on changes in the health status. Collaborate with the social worker or probation officer.

CHILDREN'S MEDICAL SERVICES PLAN

PERFORMANCE MEASURES

FISCAL YEAR **2019-2020**

CHDP Performance Measure 1 - Care Coordination

The degree to which the local CHDP program provides effective care coordination to CHDP eligible children.

Definition: CHDP health assessments may reveal condition(s) requiring follow-up care

for diagnosis and treatment. Effective CHDP care coordination is measured by determining the percentage of health condition(s), coded 4 or 5, where follow-up care is initiated within 120 days of local program receipt of the

PM 160.

Numerator: Number of conditions, coded 4 or 5, where the follow-up care was initiated

within 120 days of receipt of the PM 160.

Denominator: Total number of conditions, coded 4 or 5, on a PM 160, excluding children

lost to contact.

Data Source: Local program tracking system.

Reporting Form: FY 2018-2019

Element	Number of conditions coded 4 or 5 where follow-up care was initiated (Numerator)	Total number of conditions coded 4 or 5, excluding children lost to contact (Denominator)	Percent (%) of conditions where follow-up care was initiated within 120 days
Conditions found on children eligible for Medi-Cal that required follow-up care	0	0	N/A
Conditions found on children eligible for State-funded CHDP services only (Aid code 8Y) that required follow-up care	0	0	N/A

¹ Centers for Medicare and Medicaid Services, Publication #45, the State Medicaid Manual, Chapter 5 EPSDT, Section 5310 A http://www.cms.gov/Regulations-and-Guidance/Guidance/Manuals/Paper-Based-Manuals-Items/CMS021927.html

CHDP Performance Measure 2 - New Provider Orientation

The percentage of new CHDP providers with evidence of quality improvement monitoring by the local CHDP program through a New Provider Orientation.

Definition: The number of new CHDP providers (i.e., M.D., D.O., N.P., P.A.) added within

the past fiscal year who were oriented by the local program staff.

Numerator: The number of new CHDP providers who completed an orientation within

the past fiscal year.

Denominator: The number of new CHDP providers in the county or city (local program)

added within the past fiscal year.

Data Source: Local program tracking system.

Reporting Form: FY 2018-2019

Number of New Providers who Completed Orientation	on (Numerator)	0
Number of New Providers	(Denominator)	0
Percent (%) of New Providers Oriented		N/A

CHDP Performance Measure 3 - Provider Site Recertification

The percentage of CHDP provider sites (excludes newly enrolled providers) who have completed recertification within the past fiscal year. Provider site visits may occur for other reasons. These can be documented for workload activities. The purpose of this performance measure is to ensure that all providers are recertified at least once every three (3) years. This performance measure is a benchmark to ensure that providers are recertified using the Facility and Medical Review Tools. These tools ensure that providers maintain CHDP standards for health assessments.

Definition: An office visit which includes a medical record review and a facility review or Critical Element Review with a Managed Care Plan.

Numerator: The number of CHDP provider sites who have completed the Recertification

within the past fiscal year using the facility review tool and medical record

review tool.

Denominator: The number of active CHDP provider sites in the county/city due for

recertification within the fiscal year.

Data Source: Local program tracking system.

Reporting Form: FY 2018-2019

Number of Completed Site Recertifications (Numerator)	0
Number of Active CHDP Provider Sites Due for Recertification (Denominator	0
Percent (%) with Completed Recertifications	N/A

Optional Workload Data Tracking Form:

(Other reasons for a provider site visit by local program. This identifies workload.)

Ot	her reasons for provider site visits:	Number of Visits
1.	Provider change in location or practice	0
2.	Problem resolution such as, but not limited to, billing issues, parental complaints, facility review and/or other issues. ²	0
3.	Medical record review.	0
4.	Office visits for CHDP updates or in-service activities	0
5.	Other Please Specify:	0

33

CHDP Performance Measure 4 - Desktop Review: Dental, Lead

Within the past fiscal year, identify the percentage of PM 160s with documentation indicating compliance with the CHDP Periodicity Schedule and Health Assessment Guidelines. Local programs may choose to evaluate the same provider sites over the 5-year Performance Measure cycle or select different provider sites each year.

Definition:

A targeted desktop review for three high volume providers within the county/city by determining the percent of PM 160s that have documentation for:

- Referral to a dentist at 1-year exam (12-14 months of age)
- Lead testing or a referral for the test at 1-year exam (12-14 months of age)

Numerator: The number of PM 160 elements recorded correctly per selected providers

for the specific ages.

Denominator: The total number of PM 160s reviewed per selected providers for the specific

ages.

Data Source: Local program tracking system.

Reporting Form: 2018-2019

	Dental Referral		Lead Test or a Referral		rral	
				Number of		
				PM160s		
	Number of			w/ Lead		
	PM 160s	Total PM		Screening	Total PM	
	w/ Dental	160s		or Referral	160s	
60.0	40	F.0	0.60/	10		200/
SP Peds	48	50	96%	40	50	80%

CHDP Performance Measure 5 - Desktop Review: BMI

Within the past fiscal year, identify the percentage of PM 160s with documentation indicating compliance with the CHDP Periodicity Schedule and Health Assessment Guidelines. Local programs may choose to evaluate the same provider sites over the five-year Performance Measure cycle or select different provider sites each year.

Definition:

A targeted desktop review for three (3) high volume providers within the county/city by determining the percent of PM 160s that have documentation for:

- Body Mass Index (BMI) Percentile for ages two (2) years and over.
- If BMI Percentile is abnormal, the description of weight status category³ and/or a related diagnosis are listed in the Comments Section.

BMI percentile	Weight status category
< 5 th %ile	Underweight
85 th - 94 th %ile	Overweight
95 th - 98 th %ile	Obese
≥ 99 th %ile	Obesity (severe)

Numerator: The number of PM 160s BMI-related elements correctly documented for

ages two (2) years and over.

Denominator: The total number of PM 160s reviewed per selected providers for ages two

(2) years and over.

Data Source: Local program tracking system.

³ **CHDP Provider Information Notice No.: 07-13:** Childhood Obesity Implementation Guide from the Expert Committee Recommendations on the Assessment, Prevention and Treatment of Child and Adolescent Overweight and Obesity- 2007.

Reporting Form: FY 2018-2019

Provider	BMI percentile recorded on PM 160s for children ages 2 (two) and older		If BMI percentile is < 5 %, 85 - 94 %, or ≥ 95 %, abnormal weight status category and/or related diagnosis listed in		tus category	
	Number of PM 160s with BMI %ile	Number of PM 160s		Number of PM 160s with abnormal weight status category/ diagnosis	Number of PM 160s with abnormal weight status reviewed for, diagnosis	
SP Peds	49	50	98%	8	10	80%

CHDP Performance Measure 6 - County/City Use of Childhood Obesity Data

1.	Childhood obesity data shared with CHDP Providers to inform about overweight and obesity prevalence rates: (If yes, underline all that apply)	YES	NO
	Presentations, in-services, trainings		х
	Newsletters, media outreachCounseling by Sierra park Pediatrics		х
	Provide educational and resource materials related to healthy eating/active living		Х
2.	Childhood obesity data shared to support local assistance grants and implementation of multi-sector policy strategies to create healthy eating and active living community environments (Goal 3, California Obesity Prevention Plan 2010): (If yes, underline all that apply)		
	Academic: Universities, Academic Institutions, Educators and Researchers Other (<i>Please specify</i>):		N/A
	Community Coalitions/Committees: Health Collaboratives/Coalitions – Vision Care	х	
	Community Planning: City Planners, County Land Use Staff, Built Environmental Groups	х	
	Other (Please specify): Community Health Needs Assessment Committee		
	Community Programs: Faith-based Groups. YMCA/YWCA, After School programs, Parks and Recreation programs, Child Care, University Cooperative Extension	х	
	Other (<i>Please specify</i>): Early Start, First 5		
	Health Care: Managed Care Health Plans and Insurers, Hospitals, CCS Program/Special Care Centers, Medical Provider Groups, Medical Societies, Health Associations	х	
	Other (Please specify): CCS Program		
	Policy Makers: County Board of Supervisors, City Councils, Community Planners, Legislators		Х
	Other (Please specify):		
	Projects or Funding Entities: First Five Commission, Public and Private Foundations/Endowments/Grants		х
	Other (Please specify):		

Public Health Programs: WIC, Foster Care, MCAH, Nutrition Network Funded	х	
Projects, Health Officers, Epidemiologists, Program Directors		
Other (<i>Please specify</i>):		

HCPCFC Performance Measure 1 - Care Coordination

The degree to which the local HCPCFC provides effective care coordination to CHDP eligible children.

Definition: CHDP health assessments may reveal condition(s) requiring follow-up care for

diagnosis and treatment. Effective HCPCFC care coordination is measured by determining the percentage of health condition(s) coded 4 or 5 where follow-up

care is initiated within 120 days of local program receipt of the PM 160.

Numerator: Number of conditions coded 4 or 5 where the follow up care was initiated

within 120 days of receipt of the PM 160.

Denominator: Total number of conditions coded 4 or 5 on a PM 160, excluding children lost to

contact.

Reporting Form: FY 2018-2019

Number of conditions coded 4 or 5 where the follow-up care was	
initiated within 120 days of receipt of the PM 160. (Numerator)	0
Total number of conditions coded 4 or 5 on a PM 160, excluding cases	
lost to no contact. (Denominator)	
	0
Percent of conditions coded 4 or 5 where the client received follow-up	
care within 120 days of receipt of the PM 160.	N/A

Data Source: Child Welfare Services Case Management System (CWS/CMS), and county specific data for Probation Department

HCPCFC Performance Measure 2 - Health and Dental Exams for Children in Outof-Home Placement

The degree to which the local HCPCFC program ensures access to health and dental care services for eligible children according to the CHDP periodicity schedule.

Definition:

This measure is based on characteristics that demonstrate the degree to which the PHN in the HCPCFC facilitates access to health and dental services as evidenced by documentation of a health and dental exam in the Health Education Passport.

Numerator 1: Number of children in out-of-home placement with a preventive health exam, according to the CHDP periodicity schedule documented in the Health and Education Passport, and

Numerator 2: Number of children in out-of-home placement with a preventive dental exam, according to the CHDP dental periodicity schedule documented in the Health and Education Passport.

Denominator: Number of children in out-of-home placement during the previous fiscal year supervised by Child Welfare Services or Probation Department.

Reporting Form: FY 2018-2019

Element	Number of	Number of	Percent of
	Children with	Children	Children with
	Exams	(Denominator)	Exams
	(Numerator)		
Number of children in out-of-home			
placement with a preventive health			
exam according to the CHDP periodicity			
schedule documented in the Health and	6	6	100%
Education Passport. (Numerator)			
Number of children in out-of-home			
placement with a preventive dental			
exam according to the CHDP dental			
periodicity schedule documented in the	6	6	100%
Health and Education Passport.			

Data Source/Issue: Child Welfare Services Case Management System (CWS/CMS), and county specific data for Probation Department.

CMS Plan 2018-2019 Fiscal Year Performance Measure Narrative

CHDP Performance Measure 1 – Care Coordination

The local tracking system utilized for this performance measure is a manual review of all PM 160s marked 4 or 5 for the fiscal year 2018-2019. **Due to very low caseload, and removal of the requirement for Pediatricians to complete the PM 160 form, data was limited for CHDP performance measures.**

As Mono County is an extremely rural county, specialty care most often requires out of county travel of at least 5 hours. Travel out of county can be very difficult at times of the year due to heavy snow fall, road closures, or travel restrictions. Very few specialists practice in Mono County, especially pediatric specialists. We are working with Managed Care Medi-Cal to re-recruit specialists in Inyo and/or Mono County for optometry. Currently there is an ophthalmologist in Inyo County as well as an optometry provider in South Lake Tahoe that accept Medi-Cal. Dental care is provided through Sierra Park Family Dental locally. Children with all other referrals must travel out of the area, often to Los Angeles, Sacramento, Loma Linda, or Orange County.

As many families are at or below the federal poverty level in Mono County, out of county travel and taking time away from job responsibilities have significant financial impact and often families are not able to follow through with the recommended medical care within the 120-day goal of CHDP. Both Managed Care Medi-Cal providers are now able to assist families with transportation to appointments using LogistiCare. We have also found that some specialists have more than a month long wait list that has caused a delay in receiving care.

The Deputy Director is communicating with Managed Care Medi-Cal representatives, Anthem Blue Cross and California Health and Wellness, through quarterly meetings.

CHDP Performance Measure 2 – New Provider Orientation

There were no new CHDP providers in Mono County for the fiscal year 2018-2019.

CHDP Performance Measure 3 – Provider Recertification

Recertification, due every three years, at Sierra Park Pediatrics was due and accomplished in September 2017. Not due until September 2020.

CHDP Performance Measure 4 – Desktop Review

The local tracking system utilized for this performance measure is a randomly chosen manual review of PM 160s.

HCPCFC Performance Measure 1 – Care Coordination

The local tracking system used to gather the data for this performance measure is chart review and review of Health and Education Passports.

HCPCFC Performance Measure 2 – Health and Dental Exams for Children in Out-of-Home Placement

The local tracking system used to gather the data for this performance measure is a chart review and review of Health and Education Passport.

CCS Performance Measures

The degree to which local CCS programs provide effective utilization review and management to eligible CCS children; the local programs will evaluate and rate **each** of the five (5) components as individual indicators of program effectiveness.

The five components for review are:

- 1. Medical Home
- 2. Determination of CCS Eligibility
- 3. Special Care Center
- 4. Transition Planning
- 5. Family Participation

CCS Performance Measure 1 – Medical Home

Children enrolled in the CCS Program will have documented Medical homes/primary care providers. The goal is to have 100% compliance.

Definition: Children in the CCS program will have a designated primary care physician and/or

a physician who provides a medical home.

Numerator: The total number of children with a completed field with identification of a

primary care physician and/or a physician that provides a medical home.

Denominator: The total number of children in the local CCS county program.

Data Source: Sample of 100 charts or 10% of caseload if caseload under 1,000.

Reporting Form: FY 2018-2019

Number of children with a primary care physician/ Medical Home	Number of children in the local CCS program	Percentage of compliance
(Numerator)	(Denominator)	
**65	67	97%

^{*} Note: If county percentage of compliance is under 80%, counties need to submit with the annual report a plan for how they will work to improve this result.

^{**}Source – CMS Business Intelligence Data Portal

CCS Performance Measure 2 – Determination of CCS Program Eligibility

Children referred to CCS have their program eligibility determined within the prescribed guidelines per Title 22, California Code of Regulations, Section 42000, and according to CMS Branch policy. Counties will measure the following:

Numerators:

- a. Medical eligibility within five working days of receipt of all medical documentation necessary to determine whether a CCS-eligible condition exists.
- b. Residential eligibility within 30 days of receipt of documentation needed to make the determination.
- c. Financial eligibility within 30 days of receipt of documentation make the determination.

Denominator: Number of CCS unduplicated new referrals to the CCS program assigned

a pending status in the last fiscal year.

Data Source: 10% of the county CCS cases or 100 cases (which ever number is less).

Reporting Form: FY 2018-2019

MEDICAL ELIGIBILTY	Number of rei determined m eligible within (Numerator)	nedically	Number of ne unduplicated (Denominator	referrals	Percentage of compliance
Medical eligibility determined within 5 days of receipt of all necessary documentation	Data unavaila a dependent o medical eligib determined in	ility is			Unavailable
PROGRAM ELIGIBILITY	Number of cases determined eligible within 30 days of receipt of documentation needed to make the determination		Number of new unduplicated referrals		Percentage of compliance
	(Numerator)		(Denominator)		
Financial eligibility	FSMC/MC	CCS only	FSMC /MC	CCS only	
determined within 30 days	5 16		5	16	100%
Residential eligibility determined within 30 days	21		21		100%

CCS Performance Measure 3 (A & B) - Special Care Center

This Performance Measure is evaluated in two parts.

Part A: Annual Team Report

Definition: This performance measure is based on the CCS requirement for an annual team

report for each child enrolled in CCS whose condition requires Special Care Center services and has received an authorization to a Special Care Center. County CCS programs will evaluate this measure by the presence of an annual team

conference report in the child's medical file.

Numerator: Number of children that received a Special Care Center authorization and were

seen at least annually at the appropriate Special Care Center as evidenced by

documentation and completion of the interdisciplinary team report.

Denominator: Number of children enrolled in CCS whose condition as listed in

categories defined in Numbered Letter 01-0108 requires CCS Special Care Center services and has received an authorization to a Special Care

Center.

Data source: 10% of the county CCS cases authorized to SCC or 100 cases (which ever number

is less).

Part B: Referral of a Child to SCC

Definition: This measure is based on the CCS requirement that certain CCS eligible

medical conditions require a referral to a CCS Special Care Center for

ongoing coordination of services.

Number of children in CCS, with medical conditions in the categories as listed

in Numbered Letter 01-0108 requiring a Special Care Center Authorization,

who actually received an authorization for services.

Denominator: Number of children enrolled in CCS, with medical conditions, requiring Special

Care Center Authorizations.

Data source: Counties shall identify and use four or five specific diagnosis categories

(cardiac, pulmonary, etc) as listed in the Special Care Center Numbered Letter 01-0108 as it relates to the SCC(s) identified for your client population. The county shall identify one or more diagnostic codes and use the diagnosis codes

indicated for the SCC categories selected for this PM.

Reporting Form - Part A: FY 2018-2019

Category selected (cardiac, pulmonary, etc.)	Number of children with annual team report in client's medical records (Numerator)	Number of children with SCC authorization (Denominator)	Percentage of compliance
SCG 02 (except NICU admissions, SCG 04, and SCG 06)	10	10	100%

Reporting Form – Part B: FY 2018-2019

Category selected (cardiac, pulmonary etc.)	Number of children with authorization to SCC	Number of children with medical conditions that require SCC	Diagnostic Code Chosen	Percentage of compliance
Communication	14	14	F80.1, H90., 389.0,	100%
Craniofacial	5	5	Q35.9, Q30.0, Q17.9	100%
Endocrine	4	4	E10.65, E16.2, E06.3	100%
Spina Bifida	1	1	Q05.9	100%
Cardiac	2	2	747.10, 746.3	100%

^{*} Counties may select four (4) to five (5) specific medical conditions as outlined in the SCC NL to use as the basis for clients that should have a referral to a CCS SCC.

CCS Performance Measure 4 – Transition Planning

Definition: Children, 14 years and older who are expected to have chronic health

conditions that will extend past the twenty-first birthday will have documentation of a biannual review for long term transition planning to

adulthood.

Numerator: Number of CCS charts for clients 14, 16, 18, or 20 years containing the

presence of a Transition Planning Checklist completed by CCS program staff within the past 12 months for children aged 14 years and over whom

requires long term transition planning.

Denominators:

a. Number of CCS charts reviewed of clients 14, 16, 18, and 20 years in (10% of children aged 14 and over) whose medical record indicates a condition that requires a transition plan.

b. Number of MTP charts reviewed of clients 14, 16, 18, and 20 years in (10% of children aged 14 and over) whose medical record indicates a condition that requires a transition plan.

Data Source: Chart Audit, Completion of Transition Planning Checklist.

* Due to caseload numbers in Los Angeles County, LA County should work with the Regional Office to select an appropriate number of clients to be included in their sample size.

Reporting Form: FY 2018-2019

Number of CCS charts	Number with transition	Percentage of compliance
reviewed	planning	100%
4	4	
Number of MTP charts	Number with transition	Percentage of compliance
reviewed	planning	100%
1	1	

CCS Performance Measure 5 – Family Participation

The degree to which the CCS program demonstrates family participation.

Definition: This measure is evaluated based on **each** of the following four (4) specific criteria that documents family participation in the CCS program. Counties need to indicate the score based on the level of implementation.

Checklist documenting family participation in the CCS program.	Yes	No	Comments
1. Family members are offered an opportunity to provide feedback regarding their satisfaction with the services received through the CCS program by participation in such areas as surveys, group discussions, or individual consultation.	X		CCS Family Health Outcomes Project surveys sent out to family in April 2019 to elicit feedback regarding the CCS program.
2. Family members participate on advisory committees or task forces and are offered training, mentoring and reimbursement when appropriate.		x	No advisory committee or task force exists at this time. Previous 2017 survey sent to every CCS family inquiring their interest in participating in committees. 2 out of 81 responses received were interested and thus no committee was created.
3. Family members are participants of the CCS Special Care Center services provided to their child through family participation in SCC team meeting and/or transition planning.	х		Family given opportunity to participate in SCC meetings.
4. Family advocates, either as private individuals or as part of an agency advocating family centered care, which have experience with children with special health care needs, are contracted or consultants to the CCS program for their expertise.		х	There are no family resource centers in Mono County.

Reporting Form: Year 2018-2019

Criteria	Performing (25% for each criteria)	Not Performing
1. Feedback	25%	
2. Advisory Committee		25%
3. Special Care Center Family participation	25%	
4. Resource Center		25%
Total	50%	50%

CHILDRENS MEDICAL SERVICES PLAN FY 2019-2020 MONO COUNTY

DATA FORMS

California Children's Services Caseload Summary Form

County: Mono Fiscal Year: 2018-2019

		Α	В									
	CCS Caseload 0 to 21 Years	16-17 Caseload	% of Grand Total	17-18 Caseload	% of Grand Total	18-19 Caseload	% of Grand Total					
	MEDI-CAL											
1	Average of Total Open (Active) Medi- Cal Children	56	71.79%	46	52.27%	36	69.23%					
2	Potential Case Medi-Cal	17	21.79%	33	32.35%	3	5.76%					
3	TOTAL MEDI-CAL (Row 1 + Row 2)	73	93.95%	79	89.78%	39	75%					
			NON-ME	DI-CAL								
	Н	EALTHY FA	MILIES (T	ransitioned	to Medi-Ca	l)						
4	Average of Total Open (Active) Healthy Families	0	0	0	0	0	0					
5	Potential Cases Healthy Families	0	0	0	0	0	0					
6	Total Healthy Families (Row 4 + Row 5)	0	0	0	0	0	0					
			STRAIG	HT CCS								
7	Average of Total Open (Active) Straight CCS Children	3	3.84%	5	5.68%	10	19.23%					
8	Potential Cases Straight CCS Children	2	2.56%	4	4.55%	3	5.76%					
9	Total Straight CCS (Row 7 + Row 8)	5	6.41%	9	10.22%	13	25%					
10	TOTAL NON MEDI- CAL (Row 6 + Row 9)	5	6.41%	9	10.22%	13	25%					
			GRAND	TOTAL								
11	(Row 3 + Row 10)	78	100%	88	100%	52	100%					

Performance Measure Profile

					1		ı		1	
	2014-15		201	5-16	2016-17		2017	7-18	2018	8-19
	MC	N-MC	MC	N-MC	MC	N-MC	MC	N-MC	MC	N-MC
CHDP 1	82.75%		97%		94%		100%		N/A	
2	N/A		N/A		N/A		N/A		N/A	
3	N/A		N/A		100%		N/A		N/A	
4	вмі	84%	BMI	100%	BMI	96%	вмі	46%	вмі	98%
Average for all three	Dental	90%	Dental	100%	Dental	84%	Dental	100%	Dental	96%
providers	Lead	100%	Lead	100%	Lead	100%	Lead	100%	Lead	80%
5	100%		1. 100 2. 569		1. 96% 2. 24%		1. 46% 2. 25%		1. 98% 2. 80%	
6 (Optional)										
E (Optional)										
HCPCFC 1	N/A		100%		100%		100%		N/A	
_	Health	100%	Health	100%	Health	100%	Health	100%	Health	100%
2	Dental	80%	Dental	100%	Dental	100%	Dental	100%	Dental	100%

Performance Measure Number

CCS Performance Measure Profile

	2014	4-15	201	5-16	201	6-17	201	2017-18		8-19
CCS	97%		45%		51%		58%			7%
2	MED	N/A	MED	N/A	MED	N/A	MED	N/A	MED	N/A
	RES	96%	RES	100%	RES	100%	RES	70%	RES	100%
	FIN	100%	FIN	100%	FIN	100%	FIN	80%	FIN	100%
3 (A)	82%		88%		100%		100%		100%	
3 (B)	100%		100%		100%		100%		100%	
4	ccs	100%	ccs	100%	ccs	100%	ccs	100%	ccs	100%
	MTP	n/a	MTP	n/a	MTP	n/a	MTP	100%	MTP	100%
5	75%		50%		50%		25%		50%	

CHDP Program Referral Data

Complete this form using the Instructions found on page 4-8 through 4-10.

County: Mono	FY	16-17	FY 17-18		FY	18-19
Basic Informing of CHDP Referrals						
Total number of CalWORKs/Medi-Cal cases informed and determined eligible by Department of Social Services	470	Transition from HF to Medi- Cal	231		378	
Total number of cases and recipients in "1" requesting CHDP services	Cases	Recipients	Cases	Recipients	Cases	Recipients
Number of CalWORKs cases/recipients	3	5	2	5	17	N/A
Number of Foster Care cases/recipients	2	2	4	4	6	6
Number of Medi-Cal only cases/recipients	77	75	51	66	355	
3. Total number of EPSDT eligible recipients and unborn, referred by Department of Social Services' workers who requested the following:						
Medical and/or dental services	63		50			0
Medical and/or dental services with scheduling and/or transportation	42		36			0
Information only (optional)	22		21			0
Number of persons who were contacted by telephone, home visit, face- to-face, office visit or written response to outreach letter	84		47			0
Results of Assistance						
Number of recipients actually provided scheduling and/or transportation assistance by program staff		40		24	0	
Number of recipients in "5" who actually received medical and/or dental services		41	2	21	0	

CASES ESTIMATED TO BE AFFECTED BY ON-LINE APPLICATIONS

CHILDRENS MEDICAL SERVICES PLAN FY 2019-2020 MONO COUNTY

MEMORANDA OF UNDERSTANDING AND INTERAGENCY AGREEMENTS

State of California - Health and Human Services Agency Department of Health Care Services - Children's Medical Services

Memoranda of Understanding/Interagency Agreement List

List all current Memoranda of Understanding (MOU) and/or Interagency Agreements (IAA) in California Children's Services, Child Health and Disability Prevention Program, and Health Care Program for Children in Foster Care. Specify whether the MOU or IAA has changed. Submit only those MOU and IAA that are new, have been renewed, or have been revised. For audit purposes, counties and cities should maintain current MOU and IAA on file.

County/City: Mono Fiscal Year 2019-2020

Title or Name of MOU/IAA	Is this a MOU or an IAA?	Effective Dates From/To	Date Last Reviewed by County/ City	Name of Person Responsible for this MOU/IAA?
CCS MTP/SELPA DHCS. Per Systems of Care Division: No renewals of IAA MTP until further notice.	IAA	July 2012-2014	6/30/14	Shelby Stockdale BSN, RN, PHN
CHDP/DSS	IAA	July 2017-June 2019	October 2019 *Currently under review	Shelby Stockdale BSN, RN, PHN
HCPCFC/CWS & Probation	MOU	July 2017-June 2019	October 2019 *Currently under review	Shelby Stockdale BSN, RN, PHN

CHILDREN'S MEDICAL SERVICES CMS PLAN Fiscal Year 2019-2020

Part III

Budget Forms

CHDP Administrative Budget Summary No County/City Match Fiscal Year 2019-20

County/City Name: Mono County

Column 1		2	3	4	5
Category/Line Item	Total Budget (2 + 3)	Total CHDP Budget	Total Medi-Cal Budget (4 + 5)	Enhanced State/Federal (25/75)	Nonenhanced State/Federal (50/50)
I. Total Personnel Expenses	\$10,133	\$0	\$10,133	\$1,978	\$8,155
II. Total Operating Expenses	\$104	\$0	\$104	\$0	\$104
III. Total Capital Expenses	\$0	\$0	\$0		\$0
IV. Total Indirect Expenses	\$827	\$0	\$827		\$827
V. Total Other Expenses	\$0	\$0	\$0		\$0
Budget Grand Total	\$11,064	\$0	\$11,064	\$1,978	\$9,086

Column	1	2	3	4	5		
Source of Funds	Total Funds	Total CHDP Budget	Total Medi-Cal Budget	Enhanced State/Federal	Nonenhanced State/Federal		
State General Funds	\$0	\$0					
Medi-Cal Funds:	\$11,064		\$11,064				
State Funds	\$5,038		\$5,038	\$495	\$4,543		
Feder ạ l Funds (Title XIX)	\$6,027		\$6,027	\$1,484	\$4,543		

Prepared By (Signature)

Date Prepared Phone Number Email Address

CHDP Director or Deputy Director
(Signature)

Date Prepared Phone Number Email Address

Date Phone Number Email Address

Email Address

Revised April 2005

CHDP Administrative Budget Worksheet No County/City Match State and State/Federal Fiscal Year 2019-20

Column	1A	1B	1	2A	2	3A	3	4A	4	5A	5
Category/Line Item	% or FTE	Annual Salary	Total Budget (1A x 1B or 2 + 3)	CHDP % or FTE	Total CHDP Budget	Total Medi- Cal %	Total Medi-Cal Budget (4 + 5)	% or FTE	Enhanced State/Federal (25/75)	% or FTE	Nonenhanced State/Federal (50/50)
Personnel Expenses											
Shelby Stockdale	3%		\$2,583				\$2,583	10%	\$258	90%	\$2,324
Olivia Mijares-Wilson	1%	\$57,406	\$574				\$574	0%	\$0	100%	\$574
3. Kimberly Bunn	1%	\$83,007	\$830				\$830	0%	\$0	100%	\$830
Sandra Pearce	1%	\$128,000	\$1,280				\$1,280		\$0	100%	\$1,280
5. Thomas Boo, M.D.	1%	\$109,200	\$1,092				\$1,092	90%	\$983	10%	\$109
Total Salaries and Wages			\$6,359				\$6,359		\$1,241		\$5,118
Less Salary Savings											
Net Salaries and Wages						ALL LANDON MANAGEMENT					
Staff Benefits (Specify %) 59.35%			\$3,774				\$3,774		\$737		\$3,037
I. Total Personnel Expenses			\$10,133				\$10,133		\$1,978		\$8,155
II. Operating Expenses											
1. Travel											
2. Training											
3 Communications			\$64				\$64				\$64
4. Office Supplies			\$40				\$40				\$40
5.			Ψήσ				Ψ+0				Ψ+0
II. Total Operating Expenses			\$104				\$104				\$104
III. Capital Expenses							3104				\$104
1.											
2											
3.											
4.											
5.											
II. Total Capital Expenses			\$0				\$0				\$0
IV. Indirect Expenses			30				20				20
1. Internal (Specify %) 8.16%			\$827				\$827				
2. External (Specify %) 0.00%			3021				\$627				\$827
IV. Total Indirect Expenses			\$827				\$827				£007
V. Other Expenses			\$027				\$621				\$827
1											
2											
3.											
4											
5											
V. Total Other Expenses											
Budget Grand Total			\$0				\$0				\$0
Budget Grand Total			\$11,064				\$11,064		\$1,978		\$9,086

9/12/19 (760) 932-5587 kbunn@mono.ca.gov

Prepared By (Signature) Date Prepared Phone Number Email Address

CHDP Director or Deputy Director (Signature) Date Phone Number Email Address



Department of Health Care Services Integrated Systems of Care Divsion Health Care Program for Children in Foster Care County-City/Federal Budget Summary



			unty-City/Federal	
County-City Name:	Mono County	Fiscal Year:	2019-20	

Category/Line Item	Total Invoiced	Enhanced County-City/Federal (25/75)	Non-Enhanced County-City/Federal (50/50)
Α	(B = C + D)	С	D
Total Personnel Expenses	\$4,454	\$3,154	\$1,300
II Total Operating Expenses	\$0	\$0	\$0
III Total Capital Expenses			
IV Total Indirect Expenses	\$767		\$767
V Total Other Expenses			
Expenditures Grand Total	\$5,221	\$3,154	\$2,067

Source of Funds	Total Funds Invoiced	Enhanced County-City/Federal (25/75)	Non-Enhanced County-City/Federal (50/50)
E	(F = G + H)	G	Н
County-City Funds	\$1,822	\$788	\$1,034
Federal Funds (Title XIX)	\$3,399	\$2,366	\$1,033
Expenditures Grand Total	\$5,221	\$3,154	\$2,067

Source County-City Funds:	County Social Services Realignment
course county only I undo.	County Good Cervices realignment

CERTIFICATION: I hereby certify under penalty of perjury that I am the duly authorized officer of the claimant herein and this claim is in all respects true, correct, and in accordance with the law; that the materials, supplies, or services claimed have been received or performed and were used or performed exclusively in connection with the program; that I have not violated any of the provisions of Section 1090 to 1096 of the Government Code in incurring the items of expense included in this claim; that prior to the end of the quarter for which the claim is submitted, warrants have been issued in payment of all expenditures included in this claim; that payment has not previously been received for the amount claimed herein; and that the original invoices, payrolls, and other vouchers in support of this claim are on file with the county.

1/ - R			
Kimberly Bunn	9/6/2019	(760) 932-5587	kbunn@mono.ca.gov
Prepared By (Print & Sign)	Date	Phone Number	E-mail Address
Shelby Stockdale	9/12/19	(760) 924-1841	sstockdale@mono.ca.gov
CHDP Director Or Deputy Director (Print & Sign)	Date	Phone Number	E-mail Address



Department of Health Care Services Integrated Systems of Care Division Health Care Program for Children in Foster Care County-City/Federal Budget Worksheet



County-City/Federal County-City Name: Mono County Fiscal Year: 2019-20 Column 1A 1B 2A 2 ЗА 3 Enhanced Non-Enhanced Annual Total County-County-Category/Line Item % FTE % FTE % FTE City/Federal Salary **Budget** City/Federal (25/75)(50/50)I. Personnel Expenses PHN # Last **First** Title (Y/N) 1 Stockdale Shelby Health Program Mana 3.61% \$86,084 \$3,107.63 70.84% \$2,201 29.16% \$906 \$0.00 100.00% \$0 \$0 3 \$0.00 \$0 100.00% \$0 \$0 4 \$0.00 \$0 100.00% \$0 \$0 5 \$0 \$0.00 100.00% \$0 \$0 6 \$0 \$0.00 100.00% \$0 \$0 7 \$0 \$0.00 \$0 100.00% \$0 8 \$0 \$0.00 \$0 100.00% \$0 9 \$0 \$0.00 \$0 \$0 100.00% 10 \$0 \$0.00 \$0 100.00% \$0 11 \$0 \$0.00 \$0 \$0 100.00% 12 \$0 \$0.00 \$0 100.00% \$0 13 \$0 \$0.00 \$0 \$0 100.00% 14 \$0 \$0.00 \$0 \$0 100.00% 15 \$0 \$0.00 \$0 \$0 100.00% 16 \$0 \$0.00 \$0 \$0 100.00% 17 \$0 \$0.00 100.00% \$0 \$0 18 \$0 \$0.00 \$0 \$0 100.00% 19 \$0 \$0.00 100.00% \$0 \$0 20 \$0.00 100.00% \$0 Total Number of PHN Staff Total FTE PHN Staff 0.04% 70.84% 29.16% Total Salaries and Wages \$3,108 \$2,202 \$907 Less Salary Savings \$0 \$0 \$0 Net Salaries and Wages \$3,108 \$2,202 \$907 43.22% Staff Benefits (Specify %) \$1,344 \$952 \$393 **Total Personnel Expenses** \$4,454 \$3,154 \$1,300 II. Operating Expenses 1 Travel \$0 0.00% 100.00% \$0 \$0 2 Training \$0 \$0 0.00% 100.00% \$0 \$0 II. Total Operating Expenses III. Capital Expenses III. Total Capital Expenses IV. Indirect Expenses 17.21% 1 Internal (Specify %) \$767 \$767 2 External IV. Total Indirect Expenses \$767 \$767 V. Other Expenses V. Total Other Expenses **Budget Grand Total** \$5,221 \$3,154 \$2,067 Kimberly Bunn 9/6/2019 (760) 932-5587 kbunn@mono.ca.gov Prepared By (Print & Sign) Phone Number E-mail Address Date Shelby Stockdale (760) 924-1841 sstockdale@mono.ca.gov CHDP Director Or Deputy Director Print & Sign) Phone Number E-mail Address



Department of Health Care Services Integrated Systems of Care Division Health Care Program for Children in Foster Care State/Federal Budget Summary



dentify State/Federal Funding Source (Base, PM	ef):	Base			
County-City Name: Mono County		Fiscal Year:	2019-20		
Category/Line Item	Total Budget	Enhanced State/Federal (25/75)	Non-Enhanced State/Federal (50/50)		
A	(B = C + D)	С	D		
I Total Personnel Expenses	\$7,338	\$5,198	\$2,140		
II Total Operating Expenses	\$0	\$0	\$0		
III Total Capital Expenses					
IV Total Indirect Expenses	\$1,263		\$1,263		
V Total Other Expenses					
Budget Grand Total	\$8,601	\$5,198	\$3,403		
Source of Funds	Total Funds	Enhanced State/Federal (25/75)	Non-Enhanced State/Federal (50/50)		
E	(F = G + H)	G	H		
tate Funds	\$3,000	\$1,299	\$1,701		
ederal Funds (Title XIX)	\$5,601	\$3,899	\$1,702		
Budget Grand Total	\$8,601	\$5,198	\$3,403		
Kimberly Bunn	9/6/2019	(760) 932-5587	kbunn@mono.ca.gov		
Prepared By (Print & Sign)	Date	Phone Number	E-mail Address		

Date

(760) 924-1841

Phone Number

Shelby Stockdale

CHDP Director Or Deputy Director (Print & Sign)

sstockdale@mono.ca.gov

E-mail Address



Department of Health Care Services Integrated Systems of Care Division Health Care Program for Children in Foster Care State/Federal Budget Worksheet



Identify State/Federal Funding Source (Base, PMM&O, or Caseload Relief): Base County-City Name: Mono County 2019-20 Fiscal Year: Column 1B 1A 2A 2 1 3A 3 Non-**Enhanced** Annual Total Enhanced Category/Line Item % FTE % FTE State/Federal % FTE Salary **Budget** State/Federal (25/75)(50/50)I. Personnel Expenses PHN Last First Title (Y/N) 1 Stockdale Shelby Health Program Manag 5.95% \$86,084 \$5,122.00 70.84% \$3,628 29.16% \$1,494 100.00% \$0.00 \$0 \$0 \$0 3 \$0 \$0.00 \$0 100.00% \$0 4 \$0 \$0.00 100.00% \$0 \$0 5 \$0 \$0.00 \$0 100.00% \$0 6 \$0 \$0.00 \$0 100.00% \$0 7 \$0 \$0.00 \$0 100.00% \$0 8 \$0 \$0.00 \$0 100.00% \$0 9 \$0 \$0.00 \$0 \$0 100.00% 10 \$0 \$0.00 \$0 \$0 100.00% 11 \$0.00 \$0 \$0 100.00% \$0 12 \$0 \$0.00 \$0 100.00% \$0 13 \$0 \$0.00 \$0 100.00% \$0 14 \$0 \$0.00 \$0 100.00% \$0 15 \$0 \$0.00 \$0 100.00% \$0 16 \$0 \$0.00 \$0 100.00% \$0 17 \$0 \$0.00 \$0 100.00% \$0 18 \$0 \$0.00 \$0 100.00% \$0 19 \$0 \$0.00 \$0 100.00% \$0 20 100.00% \$0 \$0.00 \$0 \$0 Total Number of PHN Staff Total FTE PHN Staff 0.06% 70.84% 29.16% Total Salaries and Wages \$5,122 \$3,629 \$1,494 Less Salary Savings \$0 \$0 \$0 Net Salaries and Wages \$5,122 \$3,629 \$1,494 Staff Benefits (Specify %) 43.22% \$2,214 \$1,569 \$646 I. Total Personnel Expenses \$5,198 \$2,140 II. Operating Expenses 1 Travel \$0 \$0 0.00% 100.00% \$0 \$0 2 Training \$0 0.00% 100.00% \$0 \$0 \$0 II. Total Operating Expenses 50 III. Capital Expenses III. Total Capital Expenses IV. Indirect Expenses 1 Internal (Specify %) 17.21% \$1,263 \$1,263 2 External IV. Total Indirect Expenses \$1,263 \$1,26 V. Other Expenses V. Total Other Expenses **Budget Grand Total** \$8,601 \$5,198 \$3,400 Kimberly Bunn 9/6/2019 (760) 932-5587 kbunn@mono.ca.gov Prepared By (Print & Sign) Date Phone Number E-mail Address Shelby Stockdale (760) 924-1841 sstockdale@mono.ca.gov CHDP Director Or Deputy Director (Print & Sign Phone Number E-mail Address



Department of Health Care Services Integrated Systems of Care Division Health Care Program for Children in Foster Care State/Federal Budget Summary



	Fiscal Year:	2019-20
Total Budget	Enhanced State/Federal (25/75)	Non-Enhanced State/Federal (50/50)
(B = C + D)	С	D
\$7,399	\$7,028	\$371
\$0	\$0	\$0
\$1,274		\$1,273
\$8,673	\$7,028	\$1,645
Total Funds	Enhanced State/Federal (25/75)	Non-Enhanced State/Federal (50/50)
(F = G + H)	G '	Н (
\$2,579	\$1,757	\$822
\$6,094	\$5,271	\$823
\$8,673	\$7,028	\$1,645
9/6/2019	(760) 932-5587	kbunn@mono.ca.gov
Date	Phone Number	E-mail Address
· · · · · · · · · · · · · · · · · · ·	(B = C + D) \$7,399 \$0 \$1,274 \$8,673 Total Funds (F = G + H) \$2,579 \$6,094 \$8,673	Total Budget Captail Budget Captail

Date

(760) 924-1841

Phone Number

Shelby Stockdale 1

CHDP Director Or Deputy Director (Print & Sign)

sstockdale@mono.ca.gov

E-mail Address



Department of Health Care Services Integrated Systems of Care Division Health Care Program for Children in Foster Care State/Federal Budget Worksheet



Identify State/Federal Funding Source (Base, PMM&O, or Caseload Relief): PMM&O County-City Name: Mono County Fiscal Year: 2019-20 Column 1A 1B 2A 2 3A 3 Non-**Enhanced Annual** Total **Enhanced** Category/Line Item % FTE % FTE State/Federal % FTE Salary **Budget** State/Federal (25/75)(50/50)I. Personnel Expenses PHN Last First Title (Y/N) 1 Stockdale Shelby Health Program Manag 6.00% \$86,084 \$5,165.04 95.00% \$4,907 5.00% \$258 \$0.00 \$0 100.00% \$0 \$0 3 \$0 \$0.00 100.00% \$0 \$0 4 \$0 \$0.00 \$0 100.00% \$0 5 \$0 \$0.00 \$0 100.00% \$0 6 \$0 \$0.00 \$0 100.00% \$0 7 \$0 \$0.00 \$0 100.00% \$0 8 \$0 \$0.00 \$0 100.00% \$0 9 \$0 \$0.00 \$0 100.00% \$0 10 \$0 \$0.00 \$0 100.00% \$0 11 \$0 \$0.00 \$0 100.00% \$0 12 \$0 \$0.00 \$0 100.00% \$0 13 \$0 \$0.00 \$0 100.00% \$0 14 \$0 \$0.00 \$0 100.00% \$0 15 \$0.00 \$0 \$0 100.00% \$0 16 \$0 \$0.00 \$0 100.00% \$0 17 \$0 \$0.00 \$0 100.00% \$0 18 \$0 \$0.00 \$0 100.00% \$0 19 \$0.00 \$0 100.00% \$0 \$0 20 \$0 \$0.00 \$0 100.00% \$0 Total Number of PHN Staff Total FTE PHN Staff 0.06% 95.00% 5.00% Total Salaries and Wages \$5,166 \$4,907 \$259 Less Salary Savings \$0 \$0 \$0 Net Salaries and Wages \$5,166 \$4,907 \$259 Staff Benefits (Specify %) 43.22% \$2,233 \$2,121 \$112 I. Total Personnel Expenses \$7,399 \$7,028 \$371 II. Operating Expenses 1 Travel \$0 0.00% 100.00% \$0 \$0 \$0 2 Training \$0 \$0 0.00% 100.00% \$0 \$0 II. Total Operating Expenses 50 \$0 III. Capital Expenses III. Total Capital Expenses IV. Indirect Expenses 1 Internal (Specify %) 17.21% \$1,274 \$1,274 2 External IV. Total Indirect Expenses \$1,274 \$1,274 V. Other Expenses V. Total Other Expenses **Budget Grand Total** \$8,673 \$7,028 \$1,645 Kimberly Bunn 9/12/2019 (760) 932-5587 kbunn@mono.ca.gov Prepared By (Print & Sign) Phone Number E-mail Address Date Shelby Stockdale (760) 924-1841 sstockdale@mono.ca.gov CHDP Director Or Deputy Director (Print & Sign) Phone Number E-mail Address

CCS CASELOAD	Actual Caseload	Caseload
STRAIGHT CCS - Total Cases of Open (Active) Straight CCS Children	6	8.70%
OTLICP - Total Cases of Open (Active) OTLICP Children	22	31.88%
MEDI-CAL - Total Cases of Open (Active) Medi-Cal (<u>non</u> -OTLICP) Children	41	59 42%
TOTAL CCS CASELOAD	69	100%

CCS Administrative Budget Summary from July 1, 2019 to June 30, 2020

Fiscal Year:	2019-20		
County:	Mono		

	Col 1 = Col 2+3+4	Straight CCS	OTLICP	Medi-Cal (nor	n-OTLICP) (Column 4 = 0	Columns 5 + 6)	
Column	1	2	3	4	5	6	
Category/Line Item	Total Budget	Straight CCS County/State (50/50)	Optional Targeted Low Income Children's Program (OTLICP) County/State/Fed	Medi-Cal State/Federal	Enhanced Medi-Cal State/Federal (25/75)	Non-Enhanced Medi- Cal State/Federal (50/50)	
I. Total Personnel Expense	153,618	13,358	48,980	91,279	22.377	68 902	
II. Total Operating Expense	842	73	270	501	20	481	
III. Total Capital Expense	0	0	0	0		0	
V. Total Indirect Expense	0	0	0	0		0	
V. Total Other Expense	1,986	173	633	1,181		1,181	
Budget Grand Total	156,446	13,604	49,883	92,961	22,397	70,564	

	Col 1 = Col 2+3+4	Straight CCS	OTLICP	Medi-Cal (nor	-OTLICP) (Column 4 = C	Columns 5 + 6)
Column	1	2	3	4	5	6
Source of Funds	Total Budget	Straight CCS County/State (50/50)	Optional Targeted Low Income Children's Program (OTLICP) County/State/Fed	Medi-Cal State/Federal	Enhanced Medi-Cal State/Federal (25//5)	Non-Enhanced Medi- Cal State/Federal (50/50)
Straight CCS						
State	6,801	6,801				
County	6,803	6,803				
OTLICP			Trade of the same of			
State	5.103		5,103			
County	5,103		5.103			
Federal (Title XXI)	39.677		39,677			
Medi-Cal						
State 7	40 882			40,882	5,599	35,283
Federal (Title XIX)	52,079			52,079		

X- /-	Kimberly Bunn	kbunn@mono.ca.gov
Prepared By (Signature)	Prepared By (Printed Name)	Email Address
Dun 1	Shelby Stockdale	sstockdale@mono.ca.gov
CCS administrator (Signature)	CCS Administrator (Printed Name)	Email Address

CCS CASELOAD	Actual Caseload	Caseload
STRAIGHT CCS - Total Cases of Open (Active) Straight CCS Children	6	8.70%
OTLICP - Total Cases of Open (Active) OTLICP Children	22	31.88%
MEDI-CAL - Tolal Cases of Open (Active) Medi-Cal (<u>non</u> -OTLICP) Children	41	59_42%
TOTAL CCS CASELOAD	69	100%

CCS Administrative Budget Summary from July 1, 2019 to September 30, 2019

Fiscal Year:	2019-20				
County:	Mono				

	Col 1 = Col 2+3+4	2+3+4 Straight CCS OTLICP		Medi-Cal (non-OTLICP) (Column 4 = Columns 5 + 6)					
Column	1	2	3	4	5	6			
Category/Line Item	Total Budget	Straight CCS County/State (50/50)	Optional Targeted Low Income Children's Program (OTLICP) County/State/Fed (8/6/88)	Medi-Cal State/Federal	Enhanced Medi-Cal State/Federal (25/75)	Non-Enhanced Medi- Cal State/Federal (50/50)			
I. Total Personnel Expense	40,960	3,561	13,060	24,339	7,017	17,322			
II. Total Operating Expense	204	18	66	122	0	122			
III. Total Capital Expense	0	0	0	0		0			
IV. Total Indirect Expense	0	0	0	0		0			
V. Total Other Expense	186	16	59	111		111			
Budget Grand Total	41,350	3,595	13,185	24,572					

	Col 1 = Col 2+3+4	Straight CCS	OTLICP	Medi-Cal (non-OTLICP) (Column 4 = Columns 5 + 6)						
Column	1	2	3	4	5	6				
Source of Funds	Total Budget	Straight CCS County/State (50/50)	Optional Targeted Low Income Children's Program (OTLICP) County/State/Fed (6/6/88)	Medi-Cal State/Federal	Enhanced Medi-Cal State/Federal (25/75)	Non-Enhanced Medi- Cal State/Federal (50/50)				
Straight CCS										
State	1,797	1,797								
County	1,798	1,798								
OTLICP										
State	791		791							
County	791		791							
Federal (Title XXI)	11,603		11,603							
Medi-Cal -1										
State	10,532			10,532	1,754	8,778				
Federal (Tipe XIX)	14,040			14,040	5,263	8,777				

	Kimberly Bunn	kbunn@mono.ca.gov
Prepared By (Signature)	Prepared By (Printed Name)	Email Address
NOMEN	Shelby Stockdale	sstockdale@mono.ca.gov
CCS yaministrator (Signature)	CCS Administrator (Printed Name)	Email Address

CCS CASELOAD	Actual Caseload	Percent of Total CCS Caseload		
STRAIGHT CCS - Total Cases of Open (Active) Straight CCS Children	6	8,70%		
OTLICP - Total Cases of Open (Active) OTLICP Children	22	31 88%		
MEDI-CAL - Total Cases of Open (Active) Medi-Cal (non-OTLICP) Children	41	59.42%		
TOTAL CCS CASELOAD	69	100%		

CCS Administrative Budget Worksheet from July 1, 2019 to September 30, 2019

Fiscal Year:	2019-20				
County:	Mono				

					Straight CCS Optional Targeted Low Income Children's Program (OTLICP)				Medi-Cal (Non-OTLICP)					
Column	1	2	3	4A	4	5A	5	6A	6	7A	7	8A	8	
Category/Line Item	% FTE	3 months pro- rated Salary	Total Budget (1 x 2 or 4 + 5 +6)	Caseload %	Straight CCS County/State (50/50)	Caseload %	Optional Targeted Low Income Children's Program (OTLICP) Co/State/Fed (6/6/88)	Caseload %	Medi-Cal State/Federal	Enhanced % FTE	Enhanced Medi-Cal State/Federal (25/75)	Non- Enhanced % FTE	Non-Enhanced Medi-Cal State/Federal (50/50)	
Personnel Expense														
Program Administration	1100		FIVE 15	DIAM C				A CAT	EVEL			No. of London		
Shelby Stockdale, Health Program Manager/PHN	7.50%	21,521	1,614	8.70%	140	31.88%	515	59.42%	959			100.00%	959	
2 Kimberly Bunn, Fiscal & Administrative Officer	0.48%	20,752	100	8.70%	9	31.88%	32	59 42%	59			100.00%	59	
3 Sandra Pearce, Public Health Director	1.28%	32,000	410	8.70%	36	31.88%	131	59.42%	244	SIEV		100.00%	244	
4. Employee Name, Position	0.00%	0	0	8.70%	0	31.88%	0	59.42%	0			100.00%		
5 Employee Name, Position	0.00%	0	0	8.70%	0	31.88%	0	59.42%	0	1134	ingst n	100.00%	C	
Subtotal		74,273	2,124	135	185	111	678		1,262			14.7	1,262	
Medical Case Management							Description of							
Shelby Stockdale, Health Program Manager/PHN	40.53%	21,521	8,722	8.70%	758	31.88%	2,781	59.42%	5,183	80.00%	4,146	20 00%	1,037	
2 Jacinda Croissant, Health Program Manager/PHN	4.03%	20,996	846	B 70%	74	31.88%	270	59.42%	503	54.46%	274	45 54%	229	
3. Employee Name, Position	0.00%	0	0	8.70%	0	31.88%	0	59.42%	0	0.00%	0	100.00%		
4. Employee Name, Position	0.00%	0	0	8.70%	0	31.88%	0	59.42%	0	0.00%	0	100 00%	(
5 Employee Name, Position	0.00%	0	0	8 70%	0	31.88%	0	59.42%	0	0.00%	0	100.00%		
6. Employee Name, Position	0.00%	0	0	8.70%	0	31.88%	0	59.42%	0	0.00%	0	100.00%		
7. Employee Name, Position	0.00%	0	0	8.70%	0	31.88%	0	59.42%	0	0.00%	0	100.00%	(
8. Employee Name, Position	0.00%	0	0	8 70%	0	31.88%	0	59.42%	0	0.00%	0	100.00%	(
Sublotal		42,517	9,568		832		3,051		5,686		4,420		1,266	
Other Health Care Professionals	and the						10000							
Employee Name, Position	0.00%	0	0	8.70%	0	31.88%	0	59.42%	0	0.00%	0	100,00%	(
2 Employee Name, Position	0.00%	0	0	8.70%	0	31.88%	0	59.42%	0	0.00%	0	100.00%		
3. Employee Name, Position	0.00%	0	0	8.70%	0	31.88%	0	59.42%	0	0.00%	0	100.00%		
Subtotal	- N. T.	0	0	· Parky	0	NO JE 2	0	30.14	0		0		(
Ancillary Support	A State			1303	A Tribring									
1. Olivia Mijares-Wilson, Community Health Outreach Specialis	98.30%	14,352	14,108	8.70%	1,227	31.88%	4,498	59.42%	8,383			100.00%	8,38	
2 Employee Name, Position	0.00%	0	0	8.70%	0	31.88%	0	59.42%	0	23		100 00%		
3. Employee Name, Position	0.00%	0	0	8.70%	0	31.88%	0	59.42%	0			100 00%		
4. Employee Name, Position	0.00%	0	0	8.70%	0	31.88%	0	59.42%	0			100.00%		
5. Employee Name, Position	0.00%	0	0	8.70%	₂₀ 0	31.88%	0	59 42%	0			100.00%		
Sublotal		14,352	14,108		1,227		4,498		8,383				8,38	

CCS CASELOAD	Actual Caseload	Percent of Total CCS Caseload
STRAIGHT CCS - Total Cases of Open (Active) Straight CCS Children	6	8,70%
OTLICP - Total Cases of Open (Active) OTLICP Children	22	31.88%
MEDI-CAL - Total Cases of Open (Active) Medi-Cal (non-OTLICP) Children	41	59 42%
TOTAL CCS CASELOAD	69	100%

CCS Administrative Budget Worksheet from July 1, 2019 to September 30, 2019

Fiscal Year:	2019-20	
County:	Mono	

						Straight CCS Optional Targeted Low Income Children's Program (OTLICP)					Medi-Cal (Non-OTLICP)					
Column		1	2	3	4A	4	5A	5	6A	6	7A	7	A8	8		
Category/Line Item		% FTE	3 months pro- rated Salary	Total Budget (1 x 2 or 4 + 5 +6 }	Caseload %	Straight CCS County/State (50/50)	Caseload %	Optional Targeted Low Income Children's Program (OTLICP) Co/State/Fed (6/6/88)	Caseload %	Medi-Cal State/Federal	Enhanced % FTE	Enhanced Medi-Cal State/Federal (25/75)	Non- Enhanced % FTE	Non-Enhanced Medi-Cal State/Federal (50/50)		
Clerical and Claims Support					THE .	33,	301		1.0				100			
1. Employee Name, Position		0.00%	0	0	8 70%	0	31 88%	0	59.42%	0	0.00%	0	100 00%	0		
2. Employee Name, Position		0.00%	0	0	8.70%	0	31.88%	0	59,42%	0	0.00%	0	100.00%	0		
3. Employee Name, Position		0.00%	0	0	8.70%	0	31.88%	0	59.42%	0	0.00%	0	100.00%	0		
4. Employee Name, Position		0 00%	. 0	0	8.70%	0	31.88%	0	59.42%	0	0.00%	0	100.00%	0		
5. Employee Name, Position		0,00%	0	0	8.70%	0	31.88%	0	59.42%	0	0.00%	0	100.00%	0		
Subtotal			0	0		0		0		0		0		0		
Total Salaries and Wages				25,800	8.70%	2,243	31.88%	8,226	59.42%	15,331	28.83%	4,420	71.17%	10,911		
Staff Benefits (Specify %)	58 76%		ALCOHOL:	15,160	8.70%	1,318	31.88%	4,834	59 42%	9,008		2,597	No.	6,411		
I. Total Personnel Expense		AMERICA	II WILL I	40,960	8.70%	3,561	31 88%	13,060	59 42%	24,339	-	7,017	Portal C	17,322		
II. Operating Expense (for three months)								THE RESERVE						Lat Design		
1, Travel			de l'anti	0	8.70%	0	31.88%	0	59 42%	0	28.83%	0	71.17%	0		
2, Training				0	8.70%	0	31.88%	0	59 42%	0	28.83%	0	71.17%	0		
3. Communications				193	8.70%	17	31.88%	62	59 42%	115			100.00%	115		
4. Basic Office Supplies				11	8.70%	1	31 88%	4	59 42%	7			100.00%	7		
5. Postage				0	8.70%	0	31.88%	0	59 42%	0	= 57-77	THE LIVE	100,00%	0		
6. Duplication				0	8.70%	0	31.88%	0	59 42%	0		A. D. S. C. L.	100.00%	0		
7,5					8.70%	0	31 88%	0	59 42%	0			100.00%	0		
II. Total Operating Expense (for three months)		Van S	17 8 100 11	204		18	1	66	1.4.1	122		0	WEST T	122		
III. Capital Expense (for three months)																
1.0					8.70%	0	31 88%	0	59 42%	0				0		
2.				-	8,70%	0	31.88%	0	59 42%	0		100	4-1-	0		
3.					8 70%	0	31.88%	0	59 42%	0			a kon	0		
III. Total Capital Expense (for three months)		O Dalle T	198	0	-522	0	1,51240	0	Service .	0		31 - 31 - 51		0		
IV. Indirect Expense												3 5 5				
1. Internal	0.00%			0	8.70%	0	31.88%	0	59 42%	0			100.00%	0		
2 External	0.00%			0	8.70%	0	31 88%	0	59 42%	0			100.00%	0		
IV. Total Indirect Expense (for three months)		1,040,000		0		0		0		0				0		
V. Other Expense (for three months)									510.36							
1 Maintenance & Transportation			11	186	8.70%	16	31.88%	59	59 42%	111			100.00%	111		

CCS CASELOAD	Actual Caseload	Percent of Total CCS Caseload
STRAIGHT CCS - Total Cases of Open (Active) Straight CCS Children	6	8,70%
OTLICP - Total Cases of Open (Active) OTLICP Children	22	31.88%
MEDI-CAL - Total Cases of Open (Active) Medi-Cal (non-OTLICP) Children	41	59.42%
TOTAL CCS CASELOAD	69	100%

CCS Administrative Budget Worksheet from July 1, 2019 to September 30, 2019

Fiscal Year:	2019-20
County:	Mono

				Stra	ight CCS		argeted Low Income s Program (OTLICP)	Medi-Cal (Non-OTLICP)					
Column	1	2	3	4A	4	5A	5	6A	6	7A	7	8A	8
Category/Line Item	% FTE	3 months pro- rated Salary	Total Budget (1 x 2 or 4 + 5 +6)	Caseload %	Straight CCS County/State (50/50)	Caseload %	Optional Targeted Low Income Children's Program (OTLICP) Co/State/Fed (6/6/88)	Caseload %	Medi-Cal State/Federal	Enhanced % FTE	Enhanced Medi-Cal State/Federal (25/75)	Non- Enhanced % FTE	Non-Enhanced Medi-Cal State/Federal (50/50)
2,				8.70%	0	31_88%	0	59.42%	0			100.00%	0
3.		N VE		8 70%	0	31,88%	0	59.42%	0			100 00%	0
4.				8 70%	0	31.88%	0	59,42%	0			100 00%	0
5				8.70%	0	31.88%	0	59.42%	0			100.00%	0
V. Total Other Expense (for three months)			186		16		59		111	J - 2	D-12 -		111
Budget Grand Total (for three months)			41,350		3,595		13,185		24,572		7,017		17,555

X- /-	Kimberiy Bunn	10/24/2019	(760) 932-5587	
Prepared By (Signature)	Prepared By (Printed Name)	Date Prepared	Phone Number	
Dung	Shelby Stockdale	10/25/19	(760) 924-1841	
CCS Administrator (Signature)	CCS Administrator (Printed Name)	Date Signed	Phone Number	

CCS CASELOAD	Actual Caseload	Caseload
STRAIGHT CCS - Total Cases of Open (Active) Straight CCS Children	6	8.70%
OTLICP - Total Cases of Open (Active) OTLICP Children	22	31.88%
MEDI-CAL - Total Cases of Open (Active) Medi-Cal (<u>non</u> -OTLICP) Children	41	59.42%
TOTAL CCS CASELOAD	69	100%

CCS Administrative Budget Summary from October 1, 2019 to June 30, 2020

Fiscal Year:	2019-20	
County:	Mono	

	Col 1 = Col 2+3+4	Straight CCS	OTLICP	Medi-Cal (non-OTLICP) (Column 4 = Columns 5 + 6)					
Column	1	2	3	4	5	6			
Category/Line Item	Total Budget	Straight CCS County/State (50/50)	Optional Targeted Low Income Children's Program (OTLICP) County/State/Fed (11.75/11.75/76.5)	Medi-Cal State/Federal	Enhanced Medi-Cal State/Federal (25/75)	Non-Enhanced Medi- Cal State/Federal (50/50)			
I. Total Personnel Expense	112,658	9,797	35,920	66,940	15,360	51,580			
II. Total Operating Expense	638	55	204	379	20	359			
III. Total Capital Expense	0	0	0	0		0			
IV. Total Indirect Expense	0	0	0	0		0			
V. Total Other Expense	1.800	157	574	1,070		1,070			
Budget Grand Total	115,096	10,009	36,698	68,389	15,380	53,009			

_	Col 1 = Col 2+3+4	Straight CCS	OTLICP	Medi-Cal (non-OTLICP) (Column 4 = Columns 5 + 6)					
Column	1	2	3	4	5	6			
Source of Funds	Total Budget	Straight CCS County/State (50/50)	Optional Targeted Low Income Children's Program (OTLICP) County/State/Fed (11.75/11.75/76.5)	Medi-Cal State/Federal	Enhanced Medi-Cal State/Federal (25/75)	Non-Enhanced Medi- Cal State/Federal (50/50)			
Straight CCS									
State	5.004	5.004							
County	5.005	5.005							
OTLICP									
State	4,312		4,312						
County	4,312		4,312						
Federal (Title XXI)	28,074		28.074						
Medi-Cal									
State	30,350	The state of the s		30,350	3,845	26,505			
Federal (Title XIX)	38.039			38.039					

7-	Kimberly Bunn	kbunn@mono.ca.gov	
Prepared By (Signature)	Prepared By (Printed Name)	Email Address	
Xluy	Shelby Stockdale	sstockdale@mono.ca.gov	
CCS Administrator (Signature)	CCS Administrator (Printed Name)	Email Address	-

CCS CASELOAD	Actual Caseload	Total CCS Caseload		
STRAIGHT CCS - Total Cases of Open (Active) Straight CCS Children	6	8,70%		
OTLICP - Total Cases of Open (Active) OTLICP Children	22	31,88%		
MEDI-CAL - Total Cases of Open (Active) Medi-Cal (non-OTLICP) Children	41	59 42%		
TOTAL CCS CASELOAD	69	100%		

CCS Administrative Budget Worksheet from October 1, 2019 to June 30, 2020

Fiscal Year:	2019-20					
-						
County:	Mono					

				Stra	ight CCS	Optional Targeted Low Income Children's Program (OTLICP)		Medi-Cal (Non-OTLICP)					
Column	1	2	3	4A	4	5A	5	6A	6	7A	7	BA	8
Category/Line Item	% FTE	9 months pro- rated Salary	Total Budget {1 x 2 or 4 + 5 +6 }	Caseload %	Straight CCS County/State (50/50)	Caseload %	Optional Targeted Low Income Children's Program (OTLICP) Co/State/Fed (11,75/11,75/76,5)	Caseload %	Medi-Cal State/Federal	Enhanced % FTE	Enhanced Medi-Cal State/Federal (25/75)	Non- Enhanced % FTE	Non-Enhanced Medi-Cal State/Federal (50/50)
Personnel Expense (for six months)		100 P											
Program Administration		20.015	M. E.S.			E 10.0							1-5-54
Shelby Stockdale, Health Program Manager/PHN	5,00%	64,563	3,228	8,70%	281	31.88%	1,029	59,42%	1,918			100.00%	1,91
2. Kimberly Bunn, Fiscal & Administrative Officer	1,00%	62,255	623	8,70%	54	31.88%	199	59,42%	370			100.00%	37
3, Sandra Pearce, Public Health Director	1.00%	96,000	960	8,70%	83	31.88%	306	59,42%	570			100,00%	57
4. Employee Name, Position	0.00%	0	0	8,70%	0	31_88%	0	59,42%	0			100.00%	
5, Employee Name, Position	0.00%	0	0	8.70%	0	31 88%	0	59.42%	0			100.00%	
Subtotal		222,818	4,811		418	HW4.A	1,534	BALL	2,858	735		114	2,85
Medical Case Management			550									1275	
Shelby Stockdale, Health Program Manager/PHN	40.00%	64,563	25,825	8.70%	2,246	31.88%	8,234	59.42%	15,345	60 00%	9,207	40 00%	6,1
2. Jacinda Croissant, Health Program Manager/PHN	2.50%	62,989	1,575	8,70%	137	31.88%	502	59,42%	936	50.00%	468	50.00%	41
3. Employee Name, Position	0.00%	0	0	8.70%	0	31.88%	0	59.42%	0	0.00%	0	100.00%	
4. Employee Name, Position	0.00%	0	0	8.70%	0	31.88%	0	59.42%	0	0.00%	0	100 00%	
5. Employee Name, Position	0.00%	0	0	8.70%	0	31.88%	0	59.42%	0	0.00%	0	100.00%	
6 Employee Name, Position	0.00%	0	0	8.70%	0	31.88%	0	59.42%	0	0.00%	0	100.00%	
7. Employee Name, Position	0.00%	1 0	0	8.70%	0	31.88%	0	59,42%	0	0.00%	0	100.00%	
8. Employee Name, Position	0.00%	0	0	8.70%	0	31.88%	0	59.42%	0	0.00%	0	100.00%	
Subtotal	THE RE	127,552	27.400	1 364	2,383		8,736		16,281		9.675	101000	6,60
Other Health Care Professionals		To the same					E-SE SEC						
Employee Name, Position	0.00%	0	0	8.70%	0	31.88%	0	59.42%	0	0.00%	0	100 00%	
2. Employee Name, Position	0.00%	0	0	8.70%	0	31.88%	0	59.42%	0	0.00%	0	100.00%	
3. Employee Name, Position	0.00%	0	0	8.70%	0	31.88%	0	59.42%	0	0.00%	0	100.00%	
Subtotal		0	0		0		0		0		0	1.50	
Ancillary Support													
Olivia Mijares-Wilson, Community Health Outreach Specialis	90.00%	43,055	38,750	8.70%	3,370	31.88%	12,355	59.42%	23,025			100.00%	23,0
2. Employee Name, Position	0 00%	0	0	8.70%	0	31.88%	0	59.42%	0		3 1 7	100.00%	1
Employee Name, Position	0.00%	0	0	8.70%	0	31.88%	0	59 42%	0			100 00%	
4. Employee Name, Position	0.00%	0	0	8.70%	0	31.88%	0	59.42%	0			100.00%	
5. Employee Name, Position	0.00%	0	0	8.70%	0	31.88%	0	59.42%	0			100.00%	
Subtotal		43,055	38,750	The same	3,370		12.355	55,12.W	23,025			100.00%	23,0
Clerical and Claims Support		15,000	25,766		5,510		.2,000		25,025	¥			20,0
1 Employee Name, Position	0.00%	0	0	8.70%	0	31.88%	0	59.42%	0	0.00%	0	100.00%	

CCS CASELOAD	Actual Caseload	Percent of Total CCS Caseload
STRAIGHT CCS - Total Cases of Open (Active) Straight CCS Children	6	8,70%
OTLICP - Total Cases of Open (Active) OTLICP Children	22	31.88%
MEDI-CAL - Total Cases of Open (Active) Medi-Cal (non-OTLICP) Children	41	59.42%
TOTAL CCS CASELOAD	69	100%

CCS Administrative Budget Worksheet from October 1, 2019 to June 30, 2020

Fiscal Year:	2019-20
County	Mono

					Straight CCS Optional Targeted Low Income Children's Program (OTLICP)		Medi-Cal (Non-OTLICP)							
Column		1	2	3	4A	4	5A	5	6A	6	7A	7	8A	8
Category/Line Item		% FTE	9 months pro- rated Salary	Total Budget (1 x 2 or 4 + 5 +6)	Caseload %	Straight CCS County/State (50/50)	Caseload %	Optional Targeted Low Income Children's Program (OTLICP) Co/State/Fed (11.75/11.75/76.5)	Caseload %	Medi-Cal State/Federal	Enhanced % FTE	Enhanced Medi-Cal State/Federal (25/75)	Non- Enhanced % FTE	Non-Enhanced Medi-Cal State/Federal (50/50)
2 Employee Name, Position		0,00%	0	0	8.70%	0	31.88%	0	59,42%	0	0.00%	0	100.00%	0
3_ Employee Name, Position		0,00%	0	0	8.70%	0	31.88%	0	59,42%	0	0.00%	0	100.00%	0
4 Employee Name, Position		0.00%	0	0	8.70%	0	31.88%	0	59,42%	0	0.00%	0	100.00%	0
5, Employee Name, Position		0,00%	0	0	8.70%	0	31.88%	0	59.42%	0	0.00%	0	100.00%	0
Subtolal		Fig. 1	0	0		0		0		0		0		0
Total Salaries and Wages				70,961	8.70%	6,171	31.88%	22,625	59 42%	42,164	22.95%	9,675	77.05%	32,489
Slaff Benefils (Specify %)	58.76%			41,697	8.70%	3,626	31.88%	13,295	59.42%	24,776		5,685		19,091
I. Total Personnel Expense (for nine months)	-			112,658	8.70%	9,797	31.88%	35,920	59 42%	66,940		15,360		51,580
II. Operating Expense (for nine months)									1.5					
1 Travel				150	8.70%	13	31.88%	48	59.42%	89	22.95%	20	77.05%	69
2 Training		THE I		0	8.70%	0	31,88%	0	59.42%	0	22 95%	0	77.05%	0
3. Communications				488	8.70%	42	31.88%	156	59 42%	290		MIN SELECTION	100.00%	290
4. Basic Office Supplies		178		0	8.70%	0	31.88%	0	59 42%	0			100.00%	0
5. Postage		NVIII .	Type CLES	0	8.70%	0	31,88%	0	59.42%	0			100.00%	0
6 Duplication				0	8.70%	0	31.88%	0	59.42%	0			100.00%	0
7.		# 2 = -			8.70%	0	31,88%	0	59,42%	0			100.00%	0
II. Total Operating Expense (for nine months)				638		55		204	MIS E	379		20	1	359
III. Capital Expense (for nine months)						KTI			W.		- 1		LEWIS .	
1.			S- 5-2		8 70%	0	31,88%	0	59.42%	0				0
2					8.70%	0	31,88%	0	59,42%	0	182			0
3.					8.70%	0	31,88%	0	59.42%	0				0
III. Total Capital Expense (for nine months)		TI Esc.		0		0		0		0				0
IV. Indirect Expense				TI Y .Q.		ST LIN		Francisco III		- 5	- Y II			
1. Internal	0.00%	16 37		0	8.70%	0	31.88%	0	59,42%	0			100.00%	0
2. External	0.00%			0	8.70%	0	31.88%	0	59.42%	0			100.00%	0
IV. Total Indirect Expense(for nine months)		Section .		0		0	E 31	0	30 Ta	0			ILLE T	0
Other Expense (for nine months)													NET TO	
1. Maintenance & Transportation		171	JELLEY T	1,800	8.70%	157	31 88%	574	59.42%	1,070			100.00%	1,070
2					8,70%	0	31.88%	0	59,42%	0	13.5	A	100.00%	0
3,					8.70%	0	31.88%	0	59.42%	0			100.00%	0
4.		E. 1115	3,111		8.70%	0	31,88%	0	59.42%	0			100.00%	0
5					8.70%	0	31.88%	0	59.42%	0	Up I		100 00%	0

CCS CASELOAD	Actual Caseload	Percent of Total CCS Caseload		
STRAIGHT CCS - Total Cases of Open (Active) Straight CCS Children	6	8,70%		
OTLICP - Total Cases of Open (Active) OTLICP Children	22	31,88%		
MEDI-CAL - Total Cases of Open (Active) Medi-Cal (non-OTLICP) Children	41	59.42%		
TOTAL CCS CASELOAD	69	100%		

CCS Administrative Budget Worksheet from October 1, 2019 to June 30, 2020

Fiscal Year:	2019-20
County:	Mono

				Stra	ight CCS		s Program (OTLICP)			Medi-Cal	(Non-OTLICP)		. ,
Column	1	2	3	4A	4	5A	5	6A	6	7A	7	8A	8
Category/Line Item	% FTE	9 months pro- rated Salary	Total Budget {1 x 2 or 4 + 5 +6 }	Caseload %	Straight CCS County/State (50/50)	Caseload %	Optional Targeted Low Income Children's Program (OTLICP) Co/State/Fed (11_75/11_75/76.5)	Caseload %	Medi-Cal State/Federal	Enhanced % FTE	Enhanced Medi-Cal State/Federal (25/75)	Non- Enhanced % FTE	Non-Enhanced Medi-Cal State/Federal (50/50)
V. Total Other Expense (for nine months)			1,800		157		574		1,070				1,070
Budget Grand Total (for nine months)	A MARKET		115,096		10,009		36,698		68,389		15,380		53,009

1.				
	Kimberly Bunn	10/24/2019	(760) 932-5587	
Prepared By (Signature)	Prepared By (Printed Name)	Date Prepared	Phone Number	
Alman	Shelby Stockdale	10/25/19	(760) 924-1841	
COS Administrator (Signature)	CCS Administrator (Printed Name)	Date Signed	Phone Number	



REGULAR AGENDA REQUEST

■ Print

Departments: Boa	ard of Supervisors
MEETING DATE	November 19, 2019

TIME REQUIRED

SUBJECT YARTS Grant Application to CalSTA

for the 2020 TIRCP Grant

PERSONS APPEARING BEFORE THE BOARD

AGENDA DESCRIPTION:

(A brief general description of what the Board will hear, discuss, consider, or act upon)

The Transit and Intercity Rail Capital Program (TIRCP) provides grants from the Greenhouse Gas Reduction Fund (GGRF) to fund transformative capital improvements that will modernize California's intercity, commuter, and urban rail systems, and bus and ferry transit systems, to significantly reduce emissions of greenhouse gases, vehicle miles traveled, and congestion. The Yosemite Area Regional Transportation System (YARTS) has asked the Mono County Board of Supervisors to write a letter if support for its grant application to the California State Transportation Agency (CalSTA).

RECOMMENDED ACTION:

Approve letter of support for the YARTS application to CalSTA for the 2020 TIRCP Grant for the purchase of six battery electric over-the-road coach buses and solar mobile charging systems.

FISCAL IMPACT: None.
CONTACT NAME: Scheereen Dedman PHONE/EMAIL: x5538 / sdedman@mono.ca.gov
SEND COPIES TO:
MINUTE ORDER REQUESTED: YES NO
ATTACHMENTS:
Click to download Letter

History

TimeWhoApproval11/7/2019 2:51 PMCounty Administrative OfficeYes

11/12/2019 10:08 AM 11/13/2019 5:34 PM County Counsel Finance

Yes

Yes



BOARD OF SUPERVISORS COUNTY OF MONO

P.O. BOX 715, BRIDGEPORT, CALIFORNIA 93517 (760) 932-5533 • FAX (760) 932-5531 Shannon Kendall, Clerk of the Board

November 19, 2019

Chad Edison, CalSTA 915 Capitol Mall, Suite 350B Sacramento, CA 95814

Re: YARTS Application - 2020 TIRCP

Dear Mr. Edison,

The Mono County Board of Supervisors would like to express our enthusiastic support for the Yosemite Area Regional Transportation System (YARTS) application to CalSTA for the 2020 TIRCP grant for the purchase of six (6) battery electric over-the-road coach buses and solar mobile charging systems.

Since its start in May 2000, YARTS has been providing visitors to Yosemite National Park and the surrounding gateway communities with a comfortable, economical, convenient and reliable alternate to driving. YARTS provides regularly-scheduled public transit service along its four routes in over-the-road accessible coaches, and has served over a million riders. Mono County, the eastern gateway to Yosemite, is a founding member of the YARTS Join Powers Authority.

YARTS has an ambitious agenda to assist with the improvement of the sustainability of public lands, specifically Yosemite National Park. To meet these goals, one of the many efforts of YARTS has recently begun is researching the incorporation of zero-emission vehicles into the agency's public fleet. We believe that introducing zero emission vehicles in the fleet will help achieve the agency's goals of providing "clean transit" and that this effort will serve as a model to other transportation agencies that operate services to and within our national parks.

As a small rural public transit agency, YARTS is challenged with securing funding for capital purchases. The opportunity presented through this grant program will not only make a difference to our agency financially, but will also be a key contributor to reducing local emissions. There are significant benefits to be gained for YARTS as an agency, for visitors to Yosemite, and for the environment as a whole.

Thank you in advance for your consideration of this project.

Respectfully Submitted,

John Peters Chair, Mono County Board of Supervisors



REGULAR AGENDA REQUEST

Print

MEETING DATE November 19, 2019

Departments: Elections

TIME REQUIRED

SUBJECT Consolidation of Elections -

District

Mammoth Lakes Fire Protection

PERSONS APPEARING BEFORE THE BOARD

AGENDA DESCRIPTION:

(A brief general description of what the Board will hear, discuss, consider, or act upon)

The Mammoth Lakes Fire Protection District has requested that its Special Election on the imposition of a special tax on each parcel of land within the boundaries of the District to pay for fire protection services be consolidated with the 2020 Presidential Primary Election on March 3, 2020. and that the Mono County Elections Division conduct the election and canvass the returns.

RECOMMENDED ACTION:

Consider and potentially adopt Resolution R19-____, Approving the Mammoth Lakes Fire Protection District's Request to Consolidate its Special Election with the March 3, 2020 Presidential Primary Election.

FISCAL IMPACT:

Minor costs associated with adding an extra item(s) to the already scheduled ballot. These costs will not be known until after the election. In accordance with Elections Code Section 10002, the Mammoth Lakes Fire Protection District shall reimburse the County for these additional costs.

CONTACT NAME: Shannon Kendall

PHONE/EMAIL: 5533 / skendall@mono.ca.gov

SEND COPIES TO:

MINUTE ORDER REQUESTED:

▼ YES □ NO

ATTACHMENTS:

Click to download

- Staff Rpt 11-19-19 MLFPD Measure
- Mono Resolution MLFPD Measure
- MLFPD Ordinance

History

TimeWhoApproval11/7/2019 2:52 PMCounty Administrative OfficeYes11/12/2019 10:14 AMCounty CounselYes11/13/2019 5:43 PMFinanceYes



C L E R K – R E CO R D E R – R E G I S T R A R COUNTY OF MONO

P.O. BOX 237, BRIDGEPORT, CALIFORNIA 93517 (760) 932-5530 • FAX (760) 932-5531

Shannon Kendall Registrar of Voters (760) 932-5533 <u>skendall@mono.ca.gov</u>

To: Honorable Board of Supervisors

From: Shannon Kendall, Registrar of Voters

Date: November 19, 2019

Subject

Consolidation of the March 3, 2020 Mammoth Lakes Fire Protection District's Special Election.

Recommended Action

Consider and potentially adopt a resolution consolidating the Mammoth Lakes Fire Protection District's Special Election with the March 3, 2020 Presidential Primary Election.

Discussion

At the November 2019 meeting of the Mammoth Lakes Fire Protection District Board, Ordinance No. 2019-01 was adopted calling for and giving notice of a Special Election to be held on March 3, 2020, for imposing a special fire tax for emergency response and protection services.

At the last board meeting, Resolution 2019-02 was adopted requesting that the Mono County Board of Supervisors consent and agree to consolidate the Special Election with the Presidential Primary Election to be held on the same date.

As part of these resolutions, the Mammoth Lakes Fire Protection District is requesting that the Mono County Elections Division be responsible for the conduct of the consolidated election.

Fiscal Impact

There will be minor prorated costs associated with the consolidated election. These costs will be determined after the election. In accordance with §10002 of the California Elections Code, the Mammoth Lakes Fire Protection District shall reimburse the County in full for these services performed.



R19-

A RESOLUTION OF THE MONO COUNTY BOARD OF SUPERVISORS APPROVING THE MAMMOTH LAKES FIRE PROTECTION DISTRICT'S REQUEST TO CONSOLIDATE ITS SPECIAL ELECTION WITH THE MARCH 3, 2020, PRESIDENTIAL PRIMARY ELECTION

WHEREAS, the Mammoth Lakes Fire Protection District has called a Special Election to be held on March 3, 2020, to submit to the voters of the Mammoth Lakes Fire Protection District the adoption of a proposed ordinance imposing a special tax for fire protection services within the district; and

WHEREAS, the Mammoth Lakes Fire Protection District has requested that the Special Election be consolidated with the March 3, 2020, Presidential Primary Election; and

WHEREAS, it is desirable that the Special Election be consolidated with the Presidential Primary Election to be held on the same date, and that within the district, the precincts, polling places and election officers of the two elections be the same, and that the Mono County Election Division canvass the returns of the Special Election, and that the election be held in all respects as if there were only one election; and

WHEREAS, the Board of Supervisors is requested to consent and agree to the consolidation of a Special Election with the Presidential Primary Election, and issue instructions to the Mono County Elections Division to take any and all steps necessary for the holding of the consolidated election.

NOW, THEREFORE, BE IT RESOLVED by the Mono County Board of Supervisors as follows:

SECTION 1: Pursuant to §10400, *et seq.*, of the California Elections Code, the Mono County Board of Supervisors consents and hereby orders the consolidation of the Mammoth Lakes Fire Protection District's Special Election with the Presidential Primary Election on Tuesday, March 3, 2020, for the purpose of submitting to the voters of the Mammoth Lakes Fire Protection District the adoption of a proposed ordinance imposing a special tax for fire protection services within the district.

SECTION 2: The Mono County Elections Division is instructed to take any and all steps necessary for the holding of the consolidated election. The election shall be held in all respects as if there were only one election and shall be in form and content as required by law.

SECTION 3: The Mono County Elections Division is authorized to canvass the returns of the Special Election.

1 2 3	SECTION 4: Pursuant to California Elections Co Elections Division will bill the Mammoth Lakes Fire Prote because of this consolidation and shall be reimbursed by the District accordingly.	de § 10002, the Mono County ection District for any costs incurred he Mammoth Lakes Fire Protection
4	PASSED, APPROVED and ADOPTED this 19th	day of November 2019, by the
5	following vote, to wit:	2 0.0 0.2 1.0 . 0.1.20 0.2 20 2.2 , 0 3 0.1.0
6	AYES:	
7	NOES:	
8	ABSENT:	
9	ABSTAIN:	
10		
11		
12		
13		John Peters, Chair
14		Mono County Board of Supervisors
15	ATTEST:	APPROVED AS TO FORM:
16	11112011	
17		
18		
19	Clerk of the Board	County Counsel
20		
21 22		
23		
24		
25		
26		
27		
28		
29		
30		
31		
32		
	- 2 -	

RESOLUTION NO. 2019-02

A RESOLUTION OF THE BOARD OF COMMISSIONERS OF THE MAMMOTH LAKES FIRE PROTECTION DISTRICT ORDERING AN ELECTION, REQUESTING COUNTY ELECTIONS TO CONDUCT THE ELECTION, AND REQUESTING CONSOLIDATION OF THE ELECTION, FOR AN ELECTION TO BE HELD IN THE MAMMOTH LAKES FIRE PROTECTION DISTRICT ON MARCH 3, 2020, FOR THE PURPOSE OF SUBMITTING TO THE QUALIFIED VOTERS THE QUESTION OF THE ADOPTION OF A PROPOSED ORDINANCE IMPOSING A SPECIAL FIRE TAX FOR EMERGENCY RESPONSE AND FIRE PROTECTION SERVICES, TO ADOPT INTENDED BALLOT LANGUAGE, TO APPROVE AN INCREASE IN THE DISTRICT'S SPENDING LIMIT, AND TO REQUEST ELECTION SERVICES BY THE MONO COUNTY ELECTIONS DEPARTMENT

WHEREAS, the Board of Commissioners (the "Board") of the Mammoth Lakes Fire Protection District of Mono County (the "District") is authorized and charged to provide emergency response and fire protection services; and

WHEREAS, the Board of the Mammoth Lakes Fire Protection District has determined that it is in the best interest of the community that the District continues providing necessary fire protection and emergency response services; but that the cost to provide adequate levels of service is beyond the reach of the District absent this proposed special tax, and that this tax is therefore necessary for public protection and public safety; and

WHEREAS, the Board has determined, in light of the increased demands on District emergency response and fire protection services, that it must request the support and approval by the voters to impose a new special tax on taxable real property within the District to provide increased, reliable and uniform revenues that can be used to fund the emergency response and fire protection services provided by the District; and

WHEREAS, pursuant to the provisions of California Health & Safety Code section 13911 and Government Code sections 50075-50077.5, the Board is authorized to adopt this resolution which shall, subject to the approval of the voters, impose a special tax, which shall be applied against all taxable real property within the District; and

WHEREAS, pursuant to Elections Code Section 10002, the governing body of any city or district may by resolution request the Board of Supervisors of the county to permit the county elections official to render specified services to the city or district relating to the conduct of an election; and

WHEREAS, the resolution of the governing body of the city or district shall specify the services requested; and

WHEREAS, pursuant to Elections Code Section 10002, the city or district shall reimburse the county in full for the services performed upon presentation of a bill to the city or district; and

WHEREAS, pursuant to Elections Code Section 10400, such election for cities and special districts may be either completely or partially consolidated; and

WHEREAS, pursuant to Elections Code Section 10403, whenever an election called by a district, city or other political subdivision for the submission of any question, proposition, or office to be filled is to be consolidated with a statewide election, and the question, proposition or office to be filled is to appear upon the same ballot as that provided for the statewide election, the district, city or other political subdivision shall, at least 88 days prior to the date of the election, file with the Board of Supervisors, and a copy with the

Mammoth Lakes FPD Page 1 of 4

elections official, a resolution of its governing board requesting the consolidation, and setting forth the exact form of any question, proposition, or office to be voted upon at the election, as it is to appear on the ballot. Upon such request, the Board of Supervisors may order the consolidation; and

- **WHEREAS**, the resolution requesting the consolidation shall be adopted and filed at the same time as the adoption of the ordinance, resolution, or order calling for the election; and
- **WHEREAS**, various district, county, state and other political subdivision elections may be or have been called to be held on March 3, 2020; and
- **WHEREAS**, the Board has determined that it is in the best interest of the community to seek voter approval, which will require approval by two-thirds of voters voting thereon, for the proposed special tax in order to be able to maintain fire protection and emergency response services; and
- **WHEREAS**, if approved by the voters, the special tax will be used solely for the purpose of providing fire protection and emergency response services within the District, with all funds staying in the local community comprised of the District's boundaries; and
- WHEREAS, if this special tax is approved by the voters, the District may exceed the appropriations limit as previously established for the District in accordance with the provisions of Article XIII B of the California Constitution; and
- **WHEREAS**, Sections 9160 and 9313 of the Elections Code authorize the filing of an impartial analysis, and Section 9600 et seq. of said code authorizes the filing of written arguments for or against any ballot proposition and rebuttal arguments;
- NOW, THEREFORE, BE IT RESOLVED BY THE BOARD OF COMMISSIONERS OF THE MAMMOTH LAKES FIRE PROTECTION DISTRICT AS FOLLOWS:
- **SECTION 1.** Call and Consolidation of Election. The Board hereby orders an election be called for the purpose of submitting to the qualified voters within the District the question of the adoption of a special tax for fire protection and emergency response services. This election shall be consolidated with the March 3, 2020 Primary Election in Mono County and with any other applicable election conducted on the same day within the boundaries of the District.
- **SECTION 2.** Submission of the Special Tax to Voters and Voter Approval Requirement. The special tax and corresponding increase in the District's appropriations limit established by this Resolution shall be submitted to the District's registered voters within Mammoth Lakes Fire Protection District for their approval or rejection. The voter approval requirement is two-thirds, so the special tax shall not become effective unless approved by two-thirds of the registered voters of the District voting thereon. The full text of the proposed ballot measure is attached as Exhibit A and incorporated herein. If approved by the voters, the special tax shall continue until repealed by the Board or by the voters.
- **SECTION 3.** Request for Services. Pursuant to Elections Code Section 10002 the Board hereby requests the Board of Supervisors to permit the Mono County Elections Department to provide any and all services necessary for conducting an election and agrees to pay for said services in full. The Board directs that the election be held on March 3, 2020, pursuant to Elections Code section 10418, with the ballot prepared by the Registrar of Voters of the County of Mono (the "Election Official"). The exact form of said question is included in Section 4 below and in Exhibit A. Said Election shall be held and conducted in conformity with the uniform District Election Law (Election Code Section 10402 et seq.).

Mammoth Lakes FPD Page 2 of 4

SECTION 4. Ballot Question. The Mono County Elections Department shall conduct the election for the following measure to be voted on at the March 3, 2020 election:

To maintain and improve rapid response times for emergency services, train new and retain experienced firefighters, and provide defensible space inspections, shall the Mammoth Lakes Fire Protection District adopt a new annual special tax at \$85 per residential unit, \$20 per vacant parcel, and \$34 per 10th of an acre for other improved property, raising approximately \$854,000 annually; with an optional yearly increase not to exceed CPI, until ended by voters?

Yes	No

<u>SECTION 5.</u> Request to Print Measure Text. The Mono County Elections Department is requested to print the full measure text in <u>Exhibit A</u> exactly as filed or indicated on the filed document in the Voter Guide for the March 3, 2020 election. Cost of printing and distribution of the measure text will be paid for by the District.

SECTION 6. Authorization for Appropriations Limit Increase. To the extent that the revenue from the special taxes enacted by this Resolution are in excess of the appropriations limit for the District, as calculated in accordance with the provisions of Article XIII B of the California Constitution and applicable statutory provisions, the approval of this special tax by the voters shall constitute approval to increase the District's spending limit in an amount equal to the revenue derived from the special tax, for the maximum period of time as allowed by law.

SECTION 7. Effective Date of the Special Tax. This special tax shall be deemed established and shall be in effect as of the day following the election date of March 3, 2020, upon certification of the election results evidencing approval by at least two-thirds of the participating registered voters, and approved by the Board. The special tax shall be levied against all taxable real property within the District beginning with the 2020-21 fiscal year. If approved by the voters, the special tax shall continue until repealed by the Board or by the voters.

<u>SECTION 8.</u> <u>Use and Accountability of the Special Tax Proceeds.</u> The special tax shall be used solely for the purpose of providing fire protection, including both fire prevention and suppression; for emergency response services within the District; for adequate staffing, wages, equipment, and training; for the replacement of fire apparatus and equipment as needed; for the maintenance of facilities; to provide fire prevention programs; and for any incidental expenses related to the collection of the tax.

SECTION 9. Special Tax Imposed. The Board proposes to adopt an annual special tax on each taxable parcel within the District as follows (which is more fully described in the proposed ordinance attached as **Exhibit A** to this Resolution, which shall be submitted to the County):

Residential: \$85.00 per residential unit

Vacant, Agricultural, Timberland, Parking lot: \$20.00 per parcel

Commercial, Office, Industrial & Other Improved Property: \$34 per tenth of an acre or portion thereof

<u>SECTION 10.</u> <u>Adjustment of Tax Rate.</u> In order to help ensure that the revenues from the special tax grow in line with the inflation adjusted cost of providing local fire protection and emergency services, the maximum tax rate that may be charged will increase in future years, by an annual adjustment not to exceed CPI, with the amount of tax to be charged being set annually at an amount equal to or less than the maximum tax rate, upon approval by the Board.

SECTION 11. Levy, Collection, and Deposit of the Special Tax. Unless otherwise ordered pursuant to a resolution adopted by the Board, the special taxes shall annually be collected on the County of Mono property tax bill in the same manner and subject to the same penalty as the county property taxes are collected. The District Board shall annually take such steps as are necessary to have the special tax collected through the property tax bill and shall coordinate with the County Auditor and Tax Collector in this regard. The County shall be entitled to deduct its reasonable costs incurred in collecting the special tax before the balance of the tax is remitted to the District.

Upon receipt of the special taxes the District shall cause same to be deposited in a special tax account or such other account established by the District which allows the District to properly account for the special taxes in compliance with the provisions of Government Code Section 50075.3.

SECTION 12. Annual Reporting. In accordance with Government Code Section 50075.1 et seq., the District's Fire Chief, as the chief fiscal officer of the District, shall file a report with the Board at least once a year, no later than January 1 of each year. The annual report shall contain both of the following: (a) the amount of funds collected and expended; and (b) the status of any project required or authorized to be funded with the proceeds of the special tax in accordance with this Section.

SECTION 13. Appeals. Any property owner who is assessed a special tax as provided for herein may appeal any determination by the District concerning the nature of the use of the property or the calculation of the amount of the tax by filing a notice of appeal with the District offices. Any such appeal shall be filed by December 1 of the fiscal year for which the tax is levied. The appeal shall be filed on the form provided by the District and shall contain a statement by the property owner regarding the nature and basis for the appeal in accordance with the District's appeal procedure.

<u>SECTION 14.</u> <u>Validation Pursuant to Code of Civil Procedure Section 860 et seq.</u> Pursuant to the provisions of Government Code Section 50077.5, any judicial action or proceeding to attack, review, set aside, void, or annul this resolution and/or the approval of the subject special tax and/or increase in the spending limitation pertaining to the special tax, shall be commenced, if at all, within 60 days of the date of the adoption hereof.

The foregoing Resolution was PASSED and ADOPTED by the Board of Commissioners of the Mammoth Lakes Fire Protection District on November 5, 2019 by the following vote:

AYES: 5 NOES: 0 ABSTAINED: 0 ABSENT: 0

Roger Curry, Chairman, MLFPD Board of Fire Commissioners

Attest, Frank L. Frievalt, Fire Chief

Mammoth Lakes FPD Page 4 of 4

AN ORDINANCE OF THE MAMMOTH LAKES FIRE PROTECTION DISTRICT ADOPTING A SPECIAL TAX FOR EMERGENCY RESPONSE AND FIRE PROTECTION SERVICES (FULL TEXT OF SPECIAL TAX MEASURE) ORDINANCE # 2019-01

The people of the Mammoth Lakes Fire Protection District do ordain as follows:

Section 1. Findings.

The District hereby finds and declares that the District's ability to provide services depends upon the availability of funds to support those services. The special tax adopted by this ordinance, if approved by a two-thirds vote of the voters, is responsible for emergency response and fire protection services to the Mammoth Lakes community within Mono County.

Section 2. Authorized Special Tax Purposes.

The purpose of this special tax will be to provide improved, prompt local fire protection as well as rapid emergency response services for all residents, employees, and visitors within the Mammoth Lakes Fire Protection District; to have firefighters that are available to respond to all emergencies; to train and equip firefighters; to hire additional firefighters; to provide defensible space inspections; to provide funds for the replacement of fire apparatus and equipment as needed, for the maintenance of facilities; to provide public fire prevention programs; and to cover any incidental expenses related to the administration and collection of the tax.

Section 3. Definitions.

"Agricultural Parcel" means any parcel within the District that is used for agricultural, cattle, livestock, grazing, orchard, timber, dry farm, diversified agricultural, or other similar purposes.

"Board" means District Board of Commissioners.

"Commercial Parcel," Office Parcel," or "Industrial Parcel" means each parcel within the District that contains a structure with a commercial, office, or industrial use, respectively. Parcels that contain structures that are used for storage, other than agricultural storage, are considered to be commercial parcels.

"Fiscal Year" means the period starting July 1 and ending on the following June 30.

"Improved Property" means any property with a significant structure on it, other than for agricultural use. Any such Improved Property which is not a residential property will be considered to be a Commercial, Office, or Industrial property.

"Residential Parcel" means each parcel within the District that contains a significant structure with a residential land use, including secured mobile homes not in a mobile home park (e.g., with water, power, sewer, utilities, bathrooms, etc.).

"Taxable Parcel" means each parcel that appears on the annual secured Mono County property tax roll and is not a Tax-Exempt Parcel.

"Tax-Exempt Parcel" means each parcel that is not subject to property taxes, including property owned by one or more government agencies.

Mammoth Lakes FPD Page 1 of 4

"Timeshare Parcel" means a parcel whereby several joint owners have a right to use a property under a timesharing agreement. These properties are deemed to be residential parcels, with the tax for that parcel apportioned equally among the several owners.

"Unsecured Mobile Home Unit" means any residential mobile home on a leased lot, pad, or land space in a mobile home park or campground for mobile homes.

"Vacant Parcel" means taxable unimproved land within the District that does not contain a significant structure (e.g., a parcel which does not have a structure with water, power, bathrooms, etc.).

Section 4. Special Tax Ballot Question.

The question submitted to the voters shall read substantially as follows:

To maintain and improve rapid response times for emergency services, train new & retain experienced firefighters, and provide defensible space inspections, shall the Mammoth Lakes Fire Protection District adopt a new annual special tax at \$85 per residential unit, \$20 per vacant parcel, and \$34 per 10th of an acre for other improved property, raising approximately \$854,000 annually; with an optional yearly increase not to exceed CPI, until ended by voters?

Yes ____ No ____

Section 5. Special Tax Rate.

The District proposes to levy a special tax on each taxable parcel of land within the District, to be collected (if approved by the voters) commencing July 1, 2020, based upon the following property type classifications and special tax annual rates:

Residential: \$85.00 per residential unit

Vacant, Agricultural, Timberland, Parking lot: \$20.00 per parcel

Commercial, Office, Industrial & Other Improved Property: \$34 per tenth of an acre or portion thereof

This special tax is adopted pursuant to Government Code sections 50075-50077.5, 53720-53730, and 61121(a), and other applicable law. For the Fiscal Year beginning July 1, 2020, and annually thereafter, the Board may elect to impose a lesser special tax than the authorized maximum special tax rate applicable for the Fiscal Year.

The special tax is due from each owner of record of a parcel within the District as reflected upon the rolls of the County Assessor at the same time as the ad valorem property tax is due and is to be collected in the same manner.

Section 6. Automatic Adjustment.

The maximum special tax rates specified in Section 5 shall be automatically adjusted by an increment not to exceed CPI per year. Regardless of whether the special tax rate has been reduced to an amount below the maximum special tax rate allowed pursuant to Section 5, the maximum special tax rate applicable for the following year shall be the maximum special tax rate that could have otherwise been levied, not to exceed CPI. Even if the Board elects to impose a lesser special tax in any Fiscal Year, in any later Fiscal Year the Board may still elect to impose up to the full authorized maximum special tax rate.

Section 7. Collection.

If the special tax is approved by two-thirds of the voters voting on the measure, the District's appropriations limit will be increased by the amount of this voter-approved tax. For Fiscal Year 2020-21 and thereafter, the special tax shall be collected by the Mono County Tax Collector in the same manner as, together with, and subject to the same penalties and interest as the regular County ad valorem property tax bill. Any unpaid

Mammoth Lakes FPD Page 2 of 4

taxes shall be subject to the same penalties for non-payment as are other District taxes, fees and/or charges. Any property owner owing money to the District under this ordinance shall be liable in an action brought in the name of the District for the collection of such amount, together with any penalties and interest.

Section 8. Separate Accounting and Expenditure.

The special tax revenues shall be deposited into a separate account or fund for exclusive use by the Mammoth Lakes Fire Protection District, in accordance with Government Code Section 50075.1, and shall be expended by the District according to a plan developed annually by the District's staff and approved and adopted by the District's Board of Commissioners, which shall be exclusively for the purposes provided for herein.

Section 10. Annual Reporting.

The District shall cause to be filed an annual report with its Board, which report shall include the amount of special tax revenues collected and expended, and which shall otherwise comply with the accountability measures established in Government Code Sections 50075.1 - 50075.3.and 12463.2.

Section 11. Effective Date and Term.

This special tax shall be deemed established and shall be in effect as of the day following the election date of March 3, 2020, upon certification of the election results evidencing approval by at least two-thirds of the participating registered voters, and declared by the Board. If approved by the voters, the special tax shall be levied against all taxable real property within the District beginning with the 2020-21 fiscal year and shall continue until repealed by the Board or by two-thirds vote of the voters.

Section 12. Interpretation and Amendment.

Interpretations may be made by the Board by resolution for the purpose of clarifying any vagueness or ambiguity as it relates to the special tax or this ordinance. The Board may amend this ordinance at any time; provided, however, that any ordinance amendment that increases the maximum special tax rate above the rate approved by the voters at the March 3, 2020 election (including the annual escalator) shall become effective only if approved by a two-thirds vote of the District voters voting on the issue.

Section 13. Severability

If any provision of this special tax measure or the application thereof to any person or circumstance is held invalid, such invalidity shall not affect any other provision of application, and to this end the provisions of this special tax measure are declared to be severable.

Section 14. Appeals.

Any property owner who is assessed a special tax as provided for herein may appeal any determination by the District concerning the nature of the use of the property or the calculation of the amount of the tax by filing a notice of appeal with the District offices. Any such appeal shall be filed by December 1 of the calendar year for which the tax is levied. The appeal shall be filed on the form provided by the District and shall contain a statement by the property owner as to the nature and basis for the appeal in accordance with the District's appeal procedure.

Section 15. Validation.

Pursuant to the provisions of Government Code Section 50077.5, any judicial action or proceeding to attack, review, set aside, void or annul this ordinance or the approval of the special tax or increase in the spending limitation pertaining to the special property tax shall be commenced, if at all, within 60 days of the date of the effective date of the ordinance.

Mammoth Lakes FPD Page 3 of 4

Protection District on March 3, 2020.
By:
Roger Curry, MLFPD Chairman of the Board
Attest:
John Mendel, MLFPD Vice Chairman of the Board
Approved as to Form:
Richard Liebersbach, District Counsel
Approved as to Content:
Erank Frievalt Fire Chief

I certify that this ordinance was adopted by a two-thirds vote of the people of the Mammoth Lakes Fire

Mammoth Lakes FPD Page 4 of 4



REGULAR AGENDA REQUEST

Print

MEETING DATE	November 19, 2019
--------------	-------------------

Departments:

TIME REQUIRED

SUBJECT Letter from U.S. Congressman

Rodney Davis re Ballot Harvesting and State's Response

PERSONS APPEARING BEFORE THE BOARD

AGENDA DESCRIPTION:

(A brief general description of what the Board will hear, discuss, consider, or act upon)

The Mono County Elections office recently received a letter from a ranking member of the U.S. House Committee on House Administration, Rodney Davis, regarding concern over "ballot harvesting" in the State of California. Apparently all California counties were sent this letter. Upon notification from various counties to the Secretary of State regarding the letter, Secretary Padilla drafted and sent out a reply letter on behalf of all the counties in the state. Both the original letter and his response are attached, for informational purposes.

RECOMMENDED ACTION:
FISCAL IMPACT:
CONTACT NAME: Shannon Kendall PHONE/EMAIL: x5533 / skendall@mono.ca.gov
SEND COPIES TO:
MINUTE ORDER REQUESTED: ☐ YES NO
ATTACHMENTS:
Click to download D Rodney Davis Letter D SOS Padilla Response

History

TimeWhoApproval11/13/2019 3:06 PMCounty Administrative OfficeYes11/12/2019 10:05 AMCounty CounselYes

11/13/2019 5:37 PM Finance Yes

ZOE LOFGREN, CALIFORNIA CHAIRPERSON

JAMIE RASKIN, MARYLAND VICE CHAIRPERSON

SUSAN DAVIS, CALIFORNIA G.K. BUTTERFIELD, NORTH CAROLINA MARCIA FUDGE, OHIO PETE AGUILAR, CALIFORNIA

JAMIE FLEET, STAFF DIRECTOR

Congress of the United States

House of Representatives COMMITTEE ON HOUSE ADMINISTRATION

1309 Longworth House Office Building Washington, D.C. 20515–6157 (202) 225–2061 https://cha.house.gov

November 1, 2019

RODNEY DAVIS, ILLINOIS
RANKING MINORITY MEMBER

MARK WALKER, NORTH CAROLINA BARRY LOUDERMILK, GEORGIA

ONE HUNDRED SIXTEENTH CONGRESS

JEN DAULBY, MINORITY STAFF DIRECTOR



Dear Ms. Kendall:

Bridgeport, CA 93517

Shannon Kendall Registrar of Voters Mono County P.O. Box 237

As Ranking Member of the U.S. House Committee on House Administration ("Committee"), the Committee tasked with oversight authority over federal elections, I write to express my concern with the recently-legalized practice of ballot harvesting in California and to seek clarity as to how your office will be processing harvested ballots in the 2020 federal election.

Ballot harvesting is the process of collecting vote-by-mail ballots from voters' homes and turning them in to a polling place or election office. Typically, campaign workers or advocacy group members show up at the voter's home unannounced and are individuals unknown to the voter. This practice used to be illegal in California, but the passage of AB 1921 in September 2016 legalized ballot harvesting for local, state, and even federal elections statewide. Various news reports have indicated that ballot harvesting had an enormous effect on the outcome of various races in the 2018 election. For instance, over 250,000 harvested ballots are reported to have been turned in to Orange County on Election Day.

Our Committee is conducting outreach with election officials across the U.S. to ensure that every ballot cast is secured and protected. In a recent Committee field hearing in Phoenix, Arizona, a witness testified that Arizona has outlawed ballot harvesting because the practice is ripe for fraud and coercion. Arizona is not the only state that has made this determination; many states, including Texas, New York, Montana, and North Carolina all have laws prohibiting ballot harvesting. North Carolina even had a congressional race nullified in 2018 because an operative was caught harvesting ballots. As it relates to California, I am concerned that without proper safeguards, this new ballot harvesting regime could result in political parties and special interest groups racing to outmaneuver each other in the collection of absentee ballots, potentially leading to a widespread system of abuse.

I believe that ballot harvesting should be illegal, but if a state chooses to allow the practice there should at least be certain minimum safeguards that local officials implement in order to limit the possibility of fraud. First, local officials should collect information on individuals and organizations that harvest ballots and maintain a public record of this information, much like they do already for petition circulators. Second, the state should certify that each harvested ballot has a proper chain of custody from the time it leaves the registrar's office, through the harvesting process, and to the time it is turned back in. Third, the state should ensure that vote-by-mail voters are able to track their ballots online, including when, where, and by whom the absentee ballot was turned in.

State and county election officials are the proper authorities to ensure that our nation's elections are secure from even the appearance of impropriety. Our public confidence in elections is bolstered by transparency and administrative clarity on the part of these local officials. I have submitted questions below that I hope will aid in this effort. Thank you for your service to the voters of Mono County and I look forward to your responses by November 29, 2019.

Sincerely

Rodney Davis
Ranking Member

Transparency of Information Related to Ballot Harvesters

- 1. What personal qualifications must ballot harvesters meet in order to turn in vote-by-mail ballots (e.g., they must be a U.S. Citizen, California resident, etc.)?
- 2. What information are individuals that collect and return vote-by-mail ballots ("ballot harvesters") required to provide to your office at the time they drop off the ballots?
- 3. Does your office maintain a list, either public or internal, of ballot harvesters or organizations that employ ballot harvesters for a given election?
- 4. Are ballot harvesters required to disclose to the voter who or what organization they work for before collecting a vote-by-mail ballot?

Chain of Custody of Vote-By-Mail Ballots

- 5. Does your office require ballot harvesters to document the ballot's chain of custody as a precondition to turning in the ballots?
- 6. Is there any limit to the number of vote-by-mail ballots a ballot harvester could turn in?
- 7. Is there a deadline for a ballot harvester to submit a vote-by-mail ballot to your office once received from a voter?
- 8. How does your office ensure that a vote-by-mail ballot has not been altered or tampered with in any way before receipt?

Tracking of Ballots by Vote-By-Mail Voters

- 9. Can a voter verify that their vote-by-mail ballot was returned and officially counted after it was harvested?
- 10. If a voter discovers that his or her ballot was not turned in after it was collected, what recourse does the voter have to ensure that his or her vote is counted?



November 8, 2019

Ranking Member Rodney Davis Committee on House Administration 1309 Longworth House Office Building Washington, D.C. 20515-6157

Dear Ranking Member Davis,

It has been brought to my attention that you have submitted questions to California county elections officials related to ballot return procedures. Thank you for sharing your interest in our voter empowerment work in California.

For your benefit, I have enclosed a copy of Elections Code Section 3017 which provides information related to your questions. Specifically, Section 3017 sets forth requirements related to the return of a ballot by a person designated by the voter. This includes defining the statutory obligations governing the timing of and permissible methods for returning a ballot by a person entrusted by the voter to do so, and criminal penalties for violation of those requirements.

The following resources may be helpful to you as well:

- "How to Return Your Completed Vote- By- Mail Ballot" Video This video
 provides guidance with options related to returning a voter's vote by mail ballot,
 as well as guidance for a voter that designates another person to return their ballot
 and outlines related requirements. Available at https://youtu.be/hFH3YZrhBag.
- Press Release: "Vote-by-Mail Ballots now being sent to SD 1 and 33 Voters; Secretary of State Alex Padilla Reminds Voters of their Ballot Return Options." See attached and available at https://admin.cdn.sos.ca.gov/press-releases/2019/ap19-040.pdf.
- Educational Outreach: The Secretary of State's office has produced social media
 graphics that provide guidance to a voter designating another person to return
 their ballot as well as the rules for those returning another person's ballot. (See
 attached).
- Secretary of State, "Vote By Mail" webpage Available at https://www.sos.ca.gov/elections/voter-registration/vote-mail/.
- Secretary of State, "Returning your Vote-by-Mail Ballot: Get the Facts" See attached.

50

California voters have the ability to check whether their ballot was received and counted by visiting the Secretary of State's My Voter Status page, located at https://voterstatus.sos.ca.gov/.

Finally, voters with any election related complaints can call the Secretary of State's Hotline at (800) 345-VOTE (8683) or submit a written complaint form¹ which will be reviewed and investigated if warranted.

In California, we're proudly expanding opportunities for eligible citizens to register to vote and for registered voters to cast their ballot. These opportunities include in-person early voting, the option to vote-by-mail, and giving voters the power to decide for themselves who they most trust to return their vote-by-mail ballot for them if they so choose. As other states are rolling back voting rights, California is modernizing our elections and making it easier for all eligible citizens to participate. These voter-centered policies strengthening our democracy stand in contrast to efforts by other states to make it more difficult for eligible citizens to vote.²

Thank you again for your interest in California's elections.

Sincerely,

ALEX PADILLA

California Secretary of State

Enclosures

ce: The Honorable Zoe Lofgren, Chairperson, Committee on House Administration

The Honorable Nancy Pelosi, Speaker, U.S. House of Representatives

California County Registrars

The complaint form is available at https://www.sos.ca.gov/elections/publications-and-resources/voter-complaint/.

² See "LULAC scores major victory for Latino voters in Iowa: Nation's Oldest & Largest Latino Civil Rights Organization Sees a Win Against Voter Suppression Legislation in the State," League of United Latin American Citizens website (Oct. 2, 2019) available at

https://lulac.org/news/pr/LULAC Scores Major Victory For Latino Voters in Iowa/; Editorial, "Let's call Iowa Republicans' elections bill what it is: Another push for voter suppression," *Des Moines Register* (Mar. 14, 2019) available at https://www.desmoinesregister.com/story/opinion/editorials/2019/03/14/gop-iowa-republicans-voter-suppression-elections-editorial/3132326002/; Lindsay Gibbs, "Iowa Republicans push bill to restrict student voting rights," *Think Progress* (Mar. 16, 2019) available at https://thinkprogress.org/iowa-gop-college-voter-suppression-c45f9ef59108/.



REGULAR AGENDA REQUEST

■ Print

MEETING DATE	November 19, 2019
--------------	-------------------

TIME REQUIRED

SUBJECT Letter regarding Mill Creek and

Wilson System

PERSONS APPEARING BEFORE THE BOARD

AGENDA DESCRIPTION:

(A brief general description of what the Board will hear, discuss, consider, or act upon)

Letter from the Mono Lake Committee, Inyo National Forest, Bureau of Land Management, California Department of Fish and Wildlife, American Rivers, California Trout and Southern California Edison responding to Board of Supervisors' July 16th letter regarding environmental stewardship and transparency in the Mill Creek and Wilson System in the northern Mono Basin of Mono County. This letter was intended for inclusion with the November 12, 2019, agenda, but was inadvertently omitted.

RECOMMENDED ACTION:
FISCAL IMPACT:
CONTACT NAME: Helen Nunn PHONE/EMAIL: 7609325534 / hnunn@mono.ca.gov
SEND COPIES TO:
MINUTE ORDER REQUESTED: ☐ YES ☑ NO
ATTACHMENTS:
Click to download D letter

History

Time	Who	Approval
11/13/2019 3:07 PM	County Administrative Office	Yes
11/13/2019 3:48 PM	County Counsel	Yes
11/13/2019 5:37 PM	Finance	Yes

October 25, 2019

John Peters, Chair Board of Supervisors County of Mono, California P.O. Box 715 Bridgeport, CA 93517

Re: Mill Creek and Wilson System, Mono County, California

Dear Chairman Peters:

Thank you for your letter dated July 16, 2019, concerning the management of flows in Mill Creek and the Wilson system in Mono County, California. The parties to the 2004 Lundy Hydroelectric Project Settlement Agreement (2004 Agreement)¹ write to address the Board of Supervisors' request for environmental stewardship and greater transparency in water management decision-making.

As the Board is aware, water management and environmental protection requirements associated with Mill Creek and the Wilson system are complex and highly regulated, both at the state and federal levels. The 1914 Mill Creek Adjudication, Mono County Superior Court Case No. 2088 (Nov. 30, 1914), governs appropriative rights, including Mono County's water rights on Mill Creek for several beneficial uses at the historic Conway and Mattly ranch properties. The Federal Energy Regulatory Commission (FERC) operating license for the Lundy Hydroelectric Project, FERC No. 1390 (Project), issued to Southern California Edison Company (SCE) in 1999 and amended in 2007,² requires significant public benefits related to recreation, erosion and sedimentation control, vegetation management, minimum flow requirements, sensitive species protection, riparian habitat enhancements, aesthetic improvements, and protection of historic properties and cultural sites. Finally, the 2004 Agreement requires the development of a plan to meet state-adjudicated water rights in Mill Creek and requires the improvement of the existing return conveyance facility for the delivery of Mill Creek water rights.

For many years, parties to the 2004 Agreement have been working to implement the agreement. As part of this work, the parties have discussed different ways to achieve the underlying goal of the 2004 Agreement, which was to develop a functional return ditch system that could be used by SCE to respond to the demands of the water rights holders and comply with the 1914 Decree. These ongoing discussions are essential to continuing and protecting the significant environmental mitigation and enhancement measures and public benefits provided by the Project.

Parties to the 2004 Agreement consist of Southern California Edison, U.S. Forest Service, U.S. Bureau of Land Management, California Department of Fish & Wildlife, American Rivers, California Trout, and the Mono Lake Committee.

² S. Cal. Edison Co., 86 FERC ¶ 61,230 (1999); S. Cal. Edison Co., 121 FERC ¶ 61,154 (2007).

Parties to the 2004 Agreement welcome further engagement with the Board of Supervisors and the public as we work together to improve SCE's ability to address the needs of all Mill Creek water rights holders. As a standard practice of contractual parties working to potentially amend contractual obligations, certain discussions among the settlement parties will continue to require confidentiality, until any such negotiations are final. And, of course, in negotiating any potential amendment to the 2004 Agreement, the settlement parties have no intention to interfere (and, indeed, cannot interfere) with state-adjudicated water rights. Within these limitations, the settlement parties are committed to facilitating public participation and will be in contact with County staff to schedule a presentation on proposed plans for meeting state-adjudicated water rights as an informational agenda item at a Board meeting in the near future. We believe these communications will also facilitate annual water planning, as it will bring all stakeholders up to speed on water management activities.

Your July 16 letter also raised a concern regarding environmental review. Pursuant to the National Environmental Policy Act (NEPA), FERC conducted an Environmental Assessment (EA) to inform its 1999 relicensing decision, and issued another EA in 2006 that analyzed the potential impacts of upgrading the return ditch as contemplated in the original 2004 Agreement. While SCE has been testing various changes to its operations that could achieve the purpose of the 2004 Agreement without needing to construct a new return conveyance facility, those operational changes have not involved any state or federal approvals that could trigger new environmental review under CEQA or NEPA. Additionally, at this time, the settlement parties have not yet finalized plans related to any potential amendment of the 2004 Agreement. Thus, it is premature to determine the applicability of NEPA and CEQA to any potential amendment. Should any final plan involve federal or state action requiring environmental review (under NEPA and/or CEQA), the County, the public, and other interested stakeholders will have an opportunity to participate in such review, as required under applicable federal or state law.

We appreciate the County's commitment to this matter and look forward to continuing to work with the County on the management of flows in Mill Creek and the Wilson system in Mono County. Should you have any questions, please contact any of the parties listed below.

Sincerely,

Geoffrey McQuilkin **Executive Director**

Mono Lake Committee

Steven Nelson

Field Manager, Bishop Field Office Bureau of Land Management

for Tammy Randall-Parker

Forest Supervisor, Inyo National Forest

U.S. Forest Service

Keshe Mac Vair

Regional Manager, Inland Desert Region California Dept. of Fish & Wildlife

Steve Rothert
California Director

Wolde

American Rivers

Redgie Collins Attorney California Trout Wayne Allew

Wayne P. Allen
Principal Manager, Generation, Regulatory
Affairs & Compliance
Southern California Edison

cc: Mono County Supervisors Jennifer Kreitz, Fred Stump, Bob Gardner, Stacy Corless Clarence Martin, LADWP Aqueduct Manager Saeed Jorat, LADWP Waterworks Engineer Katie Bellomo, People for Mono Basin Preservation



REGULAR AGENDA REQUEST

■ Print

ovember 19, 2019

TIME REQUIRED

SUBJECT Letter from Crystal Joy Condor re

Housing Issues in Mono County

PERSONS APPEARING BEFORE THE BOARD

AGENDA DESCRIPTION:

(A brief general description of what the Board will hear, discuss, consider, or act upon)

Letter received from Crystal Joy Condor regarding her concerns about housing issues in Mono County.

RECOMMENDED ACTION:
FISCAL IMPACT:
CONTACT NAME: PHONE/EMAIL: /
SEND COPIES TO:
MINUTE ORDER REQUESTED: ☐ YES NO
ATTACHMENTS:
Click to download
□ Condor Letter

History

TimeWhoApproval11/13/2019 3:02 PMCounty Administrative OfficeYes11/13/2019 7:14 PMCounty CounselYes11/13/2019 5:38 PMFinanceYes

Crystal Joy Conder Owner & CEO Joyous Organics, Inc. P.O. Box 8681 Mammoth Lakes, CA. 93546 CJ@JoyousOrganics.com (760)914-4222

October 15, 2019

County of Mono, Board of Supervisors P.O. Box 715 Bridgeport, CA. 93517

Dear County Supervisors,

I am writing this letter in hopes of bringing awareness, and hopefully improvements, to a broken system that is designed to help the residents of Mono County.

There is no denying that there is a housing crisis/shortage here in Mammoth Lakes for the local hard working residents. Rent is higher than most places in California, while the wages are lower, and many residents can not keep up with the rising costs of rent. Plus, AirbnB and the likes have come in like a hurricane and wiped out many of our long-term housing options. I know of too many friends that have been removed from their homes or condos they have lived in for years in order for their landlord to throw that property up in the short-term rental monopoly. There are a couple of County funded programs that are designed to help out, however they are unrealistic in their guidelines making them unfeasible for anyone to utilize.

For example, there is the Section 8 rental assistance program that is designed for families like mine to provide, as the name states, rental assistance. It is intended to subsidize rent outside of the low-income rent program (more on that later), and help families get into a position of no longer needing assistance. This is a great housing subsidy program, unfortunately very unorganized and unrealistic after dealing with them for 16 months. I was granted a voucher, told to be patient, never heard from anyone, to then be left with no assistance at all. Section 8 opened enrollment for Mono County residents in September 2017. I was excited, as my family qualified and I applied in June 2018. In July 2018 I received a phone call that I have been selected to participate in the program and an inspection was completed that July along with all

necessary financials mailed/faxed/emailed in to The Stanislaus Regional Housing Authority who oversees Mono County. I was told to wait and wait, and that I did, to be told 9 months later in May my rent did not qualify, it was too high. But, if my landlord adjusted my rent to fall within HUD guidelines I could still use my voucher and it would be a speedy process. My landlord agreed to lower it and adjusted my rent accordingly in May which was promptly emailed over to Marissa Black the HUD Supervisor, who said she was going to make sure it was pushed through quickly. I called and emailed Ms. Black again numerous times to no avail. Finally I was notified by emailed on September 5 that they gave my voucher away with no explanation.

The problem here is two fold, the rent qualifications are so low and off base I am not sure who could participate that was not already living in low income housing, and this "County" program is being administered by someone 200 miles away, a couple of Counties to the west. This program is made for private dwellings circumstances, not low income housing, yet it does not account for what actual rents are in the area. The whole process has been extremely frustrating to say the least. Stanislaus County is a nightmare to deal with, they will not return my phone calls or emails and still to this day will not. As I write this letter today October 15, 2019 I still have not had a response from either the Housing Choice Voucher Director, Maria Spencer or Marissa Black, the Housing Choice Voucher Supervisor, both of whom have received my multiple emails and numerous voicemails attempting to get an explanation as to why my voucher was given away.

My hopes in writing this letter is that we can create a better working relationship with Stanislaus County (or administer this in the County of Mono), and increase the Federal Government's HUD guidelines for Mammoth Lakes and Mono County in order to get the HUD rental rates to a realistic number, as well as, getting the home buying assistance program from Mammoth Lakes Housing, Inc. to a practical purchase amount because \$387,000 is not, just like Mono County HUD Federal guidelines of \$1,606 is not realistic to rent a 3 bedroom unit here in Mammoth Lakes. I have been keeping track of the rent of 3 bedroom long-term rentals in Mammoth Lakes because that is what applies to my family and I. Out of the 12 listings I have, the average adds up to \$3387 monthly. The least expensive property was a 900sqft trailer in the Ski Trails for \$2500. The HUD 2019 Fair Market Rent Documentation System States that a 3 bedroom is \$1606 monthly, that is well over a 100% discrepancy and needs to be corrected hopefully for 2020. And, the \$387,000 maximum to buy using the County sponsored buyer's assistance program, this cannot even get you into the average condo in town and is less than ½ the real cost of a house. Obviously, these numbers are way off base. Why is there nobody at the County level looking at these numbers and saying,

"This is not right, it needs to be fixed."? What is the point of paying people to administer programs nobody can use? Why is Section 8 being handled by an unrelated County? Can we implement a liaison?

I also went into the Mammoth Lakes Housing, Inc. office to ask them about these discrepancies and to inquire about how many people are even using the County funded programs they administer. Not surprisingly, the reply to the latter inquiry was "Not many." And, in response to the huge discrepancies in the values of actual real estate values as compared to what the guidelines were, I was told it was something the State decides on and "It just is what it is." When I pointed out the fact that the numbers did not make sense, I was asked if I worked for a local paper or if I was truly interested in the program. It was a rather disheartening experience to have a County funded agency's representative to tell me that they know the numbers do not work, yet they do not feel obligated to take action that could enable more of the County's residents to utilize the program.

I have compiled some numbers from Counties with similar incomes, cost of living, etc., and you can easily see that the numbers from other places throughout the State are much more in line with actual costs. These other Counties are able to provide accurate data so their residents can get appropriate assistance. Why can't Mono County? San Diego County and many others, for example, are broken into Zip Code specific zones to account for the widely varying costs of real estate of inland areas and coastal areas. So, is the State doing this on it's own, at the Counties request, or are the other Counties actually giving the State some guidance? I am not sure, but based on the numbers, something is being done to assure that most of the rest of California's Counties are using realistic guidelines to help their residents. And, Mono County should be no different.

Mono County Median Income \$77,900. Median Home Sale Price \$516,500. Mammoth Lakes Home Median Sale Price \$800,000 (thus far in 2019), \$920,000 (2018) 1bed \$803, 2bed \$1250, 3bed \$1606, 4bed \$2009 (2019 HUD Rental Guidelines)

El Dorado County Median Income: \$83,600. Median Home Sale Price \$475,00. Lake Tahoe Home Median Sale Price \$1,096,186 1bed \$1600, 2bed \$2020, 3bed \$2910, 4bed \$3550 (HUD Rental Guidelines)

Los Angeles County Median Income: \$73,100, Median Home Sale Price \$618,000. LA City Median Home Sale Price \$705,200
1bed \$1517, 2bed \$1956, 3bed \$2614, 4bed \$2857 (HUD Rental Guidelines)

Monterey County Median Income: \$74,100 1bed \$1467, 2bed 1810, 3bed \$2606, 4bed \$2834 (HUD Rental Guidelines)

Santa Barbara County Median Income: \$79,300 1bed \$1752, 2bed 2073, 3bed \$2766, 4bed \$3186 (HUD Rental Guidelines)

San Diego County Median Income: \$86,300 1bed \$2260, 2bed \$2940, 3bed \$4180, 4bed \$5160. (Varies by Zip Code: 92108) 1bed \$1500, 2bed \$1950, 3bed \$2770, 4bed \$3420 (92116 zip code)

These above numbers are just a handful of Counties throughout the State with comparable median incomes, with much higher rental allowances that are more in line with reality. I understand that we live in a small County, but that should not mean we get treated any differently than the residents elsewhere in California. Without affordable housing for families (employees) to live in, many families decide to relocate. And, if the trend continues, it will be harder and harder to keep people here that provide services to visitors and locals alike. I thank you for taking the time to read this, and hope that my words will help create a positive change to these housing assistance programs.

Sincerely,

Crystal Joy Conder

l by londe



REGULAR AGENDA REQUEST

Print

MEETING DATE	November 19, 2019
--------------	-------------------

Departments: Community Development, Finance

TIME REQUIRED Public Hearing: 9:30 AM (1 hour 30

minutes)

SUBJECT Public Hearing: Proposed Ordinance

Amending Chapter 15.40 of Title 15 of the Mono County Code Enacting Housing Mitigation Requirements

PERSONS Wendy Sugimura, Megan Mahaffey

APPEARING BEFORE THE BOARD

AGENDA DESCRIPTION:

(A brief general description of what the Board will hear, discuss, consider, or act upon)

Proposed ordinance amending Chapter 15.40 of the Mono County Code enacting housing mitigation requirements and resolution setting the fee structure and proposed ordinance continuing existing suspension of housing mitigation requirements until February 9, 2019, or another date as directed.

RECOMMENDED ACTION:

(1) Conduct a public hearing on the proposed Housing Mitigation Ordinance, direct staff to make any desired modifications, and introduce, read title and waive further reading of proposed ordinance amending Chapter 15.40 of the Mono County Code enacting housing mitigation requirements; and (2) Introduce, read title and waive further reading of proposed ordinance extending the current suspension of the Mono County Housing Mitigation Ordinance to February 9, 2020, if the new HMO is introduced or another date if the newly proposed HMO is not ready for adoption. Provide direction to staff on the proposed fee schedule resolution and provide any other direction to staff.

FISCAL IMPACT:

None other than staff time. An adopted HMO would create new revenue for housing programs.

CONTACT NAME: Wendy Sugimura

PHONE/EMAIL: 760-924-1814 / wsugimura@mono.ca.gov

SEND COPIES TO:

Wendy Sugimura, Megan Mahaffey, Christy Milovich

MINUTE ORDER REQUESTED:

▼ YES □ NO

ATTACHMENTS:

Click to download	
□ Staff Report	

	D	Attachment One Ordinance
	D	Attachment Two Ex A to Ord
$\ $	D	Attachment Three Draft Resolution
$\ $	D	4 - Ordinance Extending Suspension on Housing Mitigation Ordinance
	D	5 Public Hearing Notice

History

Time	Who	Approval
11/13/2019 3:08 PM	County Administrative Office	Yes
11/13/2019 3:58 PM	County Counsel	Yes
11/13/2019 5:39 PM	Finance	Yes

Mono County Community Development Department

PO Box 347 Mammoth Lakes, CA 93546 760.924.1800, fax 924.1801 commdev@mono.ca.gov PO Box 8 Bridgeport, CA 93517 760.932.5420, fax 932.5431 www.monocounty.ca.gov

November 19, 2019

TO: The Honorable Board of Supervisors

FROM: Wendy Sugimura, Director

Megan Mahaffey, Accountant Bentley Regehr, Planning Analyst

RE: Public Hearing: Proposed Ordinance Amending Chapter 15.40 of Title 15 of the Mono County Code

Enacting Housing Mitigation Requirements and extending suspension of Chapter 15.40 until

Amendments take effect.

RECOMMENDATION

- 1. Conduct a public hearing on the proposed Housing Mitigation Ordinance, direct staff to make any desired modifications, and introduce, read title and waive further reading of proposed ordinance amending Chapter 15.40 of the Mono County Code enacting housing mitigation requirements, and
- 2. Introduce, read title and waive further reading of proposed ordinance extending the current suspension of the Mono County Housing Mitigation Ordinance to February 9, 2020, if the new HMO is adopted.
- 2B. If the new HMO is not ready to be adopted, introduce, read title and waive further reading of proposed ordinance extending the current suspension of the Mono County Housing Mitigation Ordinance to June 30, 2020, or some other date.
- 3. Provide direction to staff on the fee schedule resolution.
- 4. Provide any other direction to staff.

FISCAL IMPACT

None at this time other than staff time. An adopted HMO would create new revenue for housing programs.

BACKGROUND

In 2017, the Housing Needs Assessment was completed by BBC Research & Consulting, which indicated that unincorporated Mono County has a need for 120-170 housing units to accommodate current needs and future employment growth. The assessment contained three recommendations: 1) update the HMO, 2) incentivize the creation of new affordable and workforce housing, and 3) collaborate with the Town of Mammoth Lakes on their housing action items. In response, nexus and fee studies to update the HMO were completed by Economic Planning Systems Inc. and presented to the Board in June 2018; the toolbox was refined and prioritized by the Regional Planning Advisory Committees (RPACs), Planning Commission, and Board of Supervisors; and the Town and County Community Development directors discussed possible collaborative opportunities.

In July 2019, the Board revisited the Housing Mitigation Ordinance and extended the suspension to December 31, 2019. In addition to the recommended fee structure, the Board requested a "reduced fee" structure and a menu of options to address various concerns and raised several issues for further discussion.

On October 15, 2019, the Board discussed the fee structure and menu of options and provided direction to staff to bring back a Housing Mitigation Ordinance for consideration and adoption based on consensus on various policy points, and with a separate fee structure to be adopted by resolution.

All fee studies were completed by Economic Planning Systems, Inc. (EPS), are hereby incorporated by reference, and are available for download at: https://www.monocounty.ca.gov/planning/page/hmo-nexus-fee-studies. Past staff reports illustrating fees for various unit types, assuming the full impacts of market rate development were charged are also incorporated by reference and are available as follows:

- June 4, 2019, Board of Supervisors meeting, Item 7F: https://agenda.mono.ca.gov/agendapublic/MeetingView.aspx?MeetingID=640
- October 15, 2019, Board of Supervisors meeting, Item 7D: https://agenda.mono.ca.gov/agendapublic/MeetingView.aspx?MeetingID=668

The nexus study calculates the cost of the full impact of market rate development on affordable housing needs, identifying the fully burdened rate that the County might charge under the HMO. The fee calculations are based on the <u>subsidy</u> that would be needed to construct an affordable housing unit. The premise is that a developer would cover the cost of building the affordable unit and the County (or Housing Authority or other entity) would contribute the subsidy in order to make the project economically viable.

Recognizing, however, that the fully burdened rate is often economically unviable for a development project, an inlieu fee study was completed to establish rates at levels below the full cost of impacts.

DISCUSSION

The proposed ordinance amending Mono County Code Chapter 15.40, Housing Mitigation Requirements, is included as Attachments 1 and 2. The draft fee schedule resolution, which will be adopted at a separate public hearing, is included as Attachment 3. Consideration of the fee resolution is expected on December 10th in a separate public hearing and proposed to take effect 60 days from adoption. Therefore, the Board is requested to extend the suspension of the current Housing Mitigation Ordinance to February 9, 2020, (Attachment 4) to ensure the new ordinance and fees all go into effect at the same time.

The in-lieu fee levels and exemptions described below are based on Board consensus (e.g., at least three Board members), with a proposed reduction to fees for an individual single-family unit beyond Board direction in order to reflect the following in-lieu fee policy:

- Requiring market-rate development projects to bear the full financial burden of their impact on affordable
 housing is economically unviable. Instead, a lesser percentage of that burden shall be required, and an
 adjustment mechanism shall be applied to reflect market changes.
- Market-rate multi-family residential projects and individual single-family residential projects that tend to
 contribute to development within existing communities and/or compact development patterns, as
 supported by General Plan policies and regulations, are favored over single-family subdivisions that tend to
 contribute to more sprawling development patterns.

If the fee structure is modified, the underlying policy should also be amended to reflect the purpose of the fees.

- 1. **Residential fees** apply only to conditioned space and are based on inclusionary requirements and in-lieu fees (50% reduction from consultant recommendation):
 - a. <u>Single-family residential</u>, <u>multiple units or lots</u>: 5% inclusionary requirement for single-family residential development projects consisting of multiple lots, multiple detached units on individual lots, subdivisions, or other residential developments that do not qualify under section b or c below, meaning one unit affordable to low- to moderate-income households is required to be built for every 20 market-rate parcels or units. A fee shall be paid for any fractional parcel or unit equal to the fractional cost to subsidize construction of a 1200-sf unit for a low- to moderate-income household. Therefore, the in-lieu fee is set at \$4,700 per market rate lot where parcels are being subdivided or \$3.91 per square foot where units are being built.
 - b. <u>Multi-family residential projects</u>: 3.33% inclusionary requirement for multi-family residential development projects consisting of multiple attached units whether on a single parcel under one ownership or condominiumized for individual sale, meaning one unit affordable to low-income households is required to be built for every 30 market-rate units. A fee shall be paid for any fractional unit equal to the fractional cost to subsidize construction of a 1200-sf unit for a low-income household. Therefore, the in-lieu fee is set at \$3.90 per square foot which is based on a fee of \$4,653 per market rate unit.
 - c. <u>Single-family residential unit or accessory dwelling unit</u>: 3.33% inclusionary requirement for individual single-family residential development projects or accessory dwelling units on a single parcel. The fee is based on the subsidy required for construction of a 1200-sf unit for a low- to moderate-income household. Therefore, the in-lieu fee is set at \$2.61 per square foot, which is based on a fee of \$3,130 per market rate unit.
- 2. **Commercial Linkage Fees** are calculated based on gross square footage, except Visitor Accommodations (50% reduction from consultant recommendation):
 - Storage and Warehouses: \$0.50/sq.ft.
 - Commercial: \$1/sq.ft.
 - Industrial/Service Commercial: \$0.50/sq.ft.
 - Visitor Accommodations: \$2,000 per room (approx. \$4/sq.ft., assuming 500 sq.ft. average room size)

3. Menu of Exemptions

Single-Family Residential (SFR) Exemptions:

- a. <u>SFR's < 2,000 square feet (sf)</u>: The fee only applies to SFR's larger than 2,000 sf, allowing SFRs in areas with minimum square footage requirements (which range from 1,500 sf to 1,800 sf) to still build without triggering fees, and smaller units tend to serve workforce housing needs.
- b. <u>Prohibition of short-term rentals (STRs)</u>: This exemption applies only to SFRs and only in areas where STRs may be allowed subject to the General Plan. The Board previously discussed extending this exemption to accessory dwelling units (ADUs), but new state law prohibits ADUs from being used for STRs as of January 1, 2020.
- c. <u>Primary residences and income-qualified homeowners</u>: Owners declaring the unit as a primary residence, and presumably occupying the unit as full-time, permanent residents, and who qualify as moderate- or below-income would be exempt. If the unit is leased to a moderate- or below-income tenant using the unit as a primary residence would also be exempt. This exemption ensures that the population intended to be served by the fees are not also paying into them. Verification of income status could be a significant administrative burden on the applicant and staff.
- d. <u>Income deed restrictions</u>: Any unit that deed restricts future sales to moderate income levels or below.

e. <u>Requirements previously met</u>: SFRs and ADUs in a subdivision that met requirements during the planning process.

Other exemptions from the previous HMO updated per direction and as needed:

- f. A multi-family project of fewer than 30 units for rental that is restricted to long-term rentals only, with the exception of one owner-occupied or on-site manager unit, and prohibits short-term rentals.
- g. A multi-family project of fewer than 30 units for ownership where the units are required to be primary residences and prohibits short-term rentals.
- h. Residential development for agriculture workers (including cannabis).
- i. Mobile Home Park development.
- j. Any building that is replaced or repaired as a result of fire or other catastrophic damage or loss so long as the square footage is not increased.
- k. Any development that is being developed as an affordable housing project for moderate- or below-income levels as defined by state law.
- I. Commercial development projects less than 1,000 sf.
- m. Industrial or service commercial projects less than 1,250 sf.
- n. Storage and warehouse projects less than 2,500 sf.
- o. Non-residential projects producing less than one (1) FTEE in any five-year period.
- p. Public and private elementary and secondary schools.
- q. Nursery school and daycare facilities that are open to public enrollment.
- r. Government and public services such as government offices, public libraries, recreation facilities, water and sewer providers (including mutual water companies), fire districts, and other similar public facilities.
- s. Churches and other places of worship.

Where a Director Review (DR) permit is necessary to document the condition qualifying for the exemption, the HMO waives the DR permit fee so long as no other reason exists for the permit. If other regulations or requirements trigger the DR, then the applicant would be subject to the standard process and fees.

In addition, the Board consensus and direction was to tie the fee structure to the Construction Price Index to reflect the construction market. The recommendation is to apply the Construction Price Index adjustment annually on March 1. The Board also directed that the fees be adopted by Resolution (Attachment 3) which provides for modification of the fees separately from the enacting ordinance. The Board is also requested to adopt an ordinance extending the suspension of the HMO for 60 days until the fees are enacted (Attachment 4).

Alternatively, if the HMO is not ready to be adopted today, the Board may choose to extend the suspension of the HMO until June 30, 2020, or some other date (Attachment 4).

ATTACHMENTS

- 1. ORD19-_ Amending Housing Mitigation Requirements of Chapter 15.40
- 2. Draft Chapter 15.40 Housing Mitigation Requirements (Exhibit A to ORD 19-__)
- 3. Draft Resolution 19-_ with proposed HMO fee structure
- 4. ORD 19-__ extending the temporary suspension of all housing mitigation requirements to February 9, 2020 (or June 30, 2020, or some other date).
- 5. Public Hearing Notice
- 6. Nexus and Fee Studies setting maximum fees: https://www.monocounty.ca.gov/planning/page/hmo-nexus-fee-studies

AN ORDINANCE OF THE MONO COUNTY BOARD OF SUPERVISORS AMENDING CHAPTER 15.40 OF THE MONO COUNTY CODE ENACTING UPDATED HOUSING MITIGATION REQUIREMENTS

WHEREAS, the Board of Supervisors finds that the County of Mono has a shortage of housing that is affordable to many residents who work and reside in Mono County; and

WHEREAS, requiring developers of land to mitigate the impact of development projects on the availability of workforce and affordable housing and address the housing shortage, either directly or through the payment of fees, is reasonable and necessary to offset the impact of the development which has resulted in a decrease of land available for workforce housing and for persons with low and moderate levels of income, a demonstrative increase in the price of housing and an increase in the need for workers within the county; and

WHEREAS, the applied mitigation requirements will not result in a negative impact on the overall development of housing or impose a barrier that will prevent persons with lower and moderate levels of income from renting or purchasing housing; and

WHEREAS, the proposed exemptions will limit barriers to providing housing to the workforce; and

WHEREAS, This Ordinance, including Exhibit A hereto, has been reviewed for compliance with the California Environmental Quality Act (CEQA), and the CEQA guidelines, and the County's environmental procedures, and has been found to be exempt pursuant to Section 15061(b)(3) of the CEQA Guidelines, because the Board of Supervisors hereby finds with certainty that there is no possibility the passage of this Ordinance amending the Housing Mitigation Ordinance will have a significant effect on the environment; and furthermore, that no associated funds will be expended on any specific development project prior to the completion of any required environmental review for such specified development (see Section 15378(b)(4) of the CEQA Guidelines).

NOW, THEREFORE, BE IT ORDAINED that the Mono County Board of Supervisors hereby finds as follows:

1	SECTION ONE: That Chapter 15.40 of the Mono County Code entitled "Housin Mitigation Requirements" is amended in its entirety to read as set forth in Exhibit A		
2	attached hereto and incorporated herein	-	
3			
4	SECTION TWO: This ordinance shall become effective 60 days from the date of adoption and final passage. The Clerk of the Board of Supervisors shall post this ordinan		
5 6	and also publish the ordinance in the manner prescribed by Government Code section 251 no later than 15 days after the date of this ordinance's adoption and final passage. If		
7			
8	tales offset until 60 days offer the date		
9			
10	APPROVED AND ADOPTED this to day	of December 2019, by the following vote:	
11	AVEC .		
12	NOES :		
13			
14	ABSENT :		
15	ABSTAIN:		
16			
17	7	I I D (Cl '	
18	3	John Peters, Chair	
19			
20	ATTEST:	APPROVED AS TO FORM:	
21			
22			
23	Clerk of the Board	County Counsel	
24			
25			
26			
27			
28			
29)		

30

Exhibit A

Mono County Code Chapter 15.40 Housing Mitigation Requirements

Sections:

15.40.010	Purpose/Findings
15.40.020	Definitions
15.40.030	Housing Trust Fund
15.40.040	Fees and Requirements for Non-Residential and Residential Development Projects
15.40.050	Developer Incentives
15.40.060	Exemptions
15.40.070	Alternatives and Procedure
15.40.080	Occupancy and Availability of Affordable Units
15.40.090	Serial or Sequential Development Prohibited
15.40.100	Enforcement
15.40.110	Annual Review
15.40.120	Appeal, Waiver and Adjustment
15.40.130	Severability

15.40.010 Purpose/Findings

The County of Mono ("County") has a shortage of housing that is affordable to many citizens who work and reside in Mono County. The cost of housing has risen sharply over the past several years due to the cost of housing in the County's resort communities, the increase in second-home residences throughout the County, the growth of the vacation rental industry, the scarce and limited amount of private land within the County available for residential development, and the overall increase in the cost of housing throughout the State of California. Wages for workers residing in Mono County have not kept pace with the increase in housing costs. As a result, employees in the lower, moderate, and even uppermoderate income ranges cannot afford to reside in proximity to work centers, have been forced to move greater distances from their places of employment, or have moved from the area entirely. This has decreased the pool of workers necessary to meet the needs of businesses and communities within Mono County. It has also increased commuting time to places of employment and contributes to substandard living conditions for workers and their families that earn low and moderate incomes.

Requiring developers of land to mitigate the impact of development projects on the availability of workforce and affordable housing and contribute to addressing the housing shortage in Mono County, either directly or through the payment of fees, dedication of land, or similar means, is reasonable and necessary to offset the impact of the development and address identified housing shortages, which has resulted in a decrease of land available for workforce housing and for persons earning low and moderate incomes, a demonstrative increase in the price of housing, and an increase in the need for workers within the County. Expecting new employers to contribute to the creation and preservation of affordable housing is likewise reasonable. Despite the availability of State and County incentives, there has been little or no market development of residential housing affordable to households earning very low, low, moderate, and even upper-moderate income levels and no other reasonable means to meet this need for workforce and affordable housing are available.

A requirement that new development mitigate these impacts and shortages through the provision of affordable housing units, the payment of fees, or similar means, is reasonable and necessary to improve the health, safety and general welfare of the citizens of Mono County. These requirements will not result in a negative impact on the overall development of housing or impose a barrier that will prevent persons with lower and moderate levels of income from purchasing housing.

15.40.020 Definitions

For the purposes of this Chapter the following definitions shall apply:

- A. Accessory Dwelling Unit (ADU) means residential occupancy of a Dwelling Unit located on the same parcel as the main residential unit. And ADU provides complete, independent living facilities for one or more persons including permanent provisions for living, sleeping, eating, cooking, and sanitation on the same parcel on which the main residential unit is situated. An ADU shall meet the minimum regulations for an efficiency dwelling unit in the California Building Code. See Chapter 16 of the Mono County General Plan Land Use Element.
- B. **Affordable Unit** means a Dwelling Unit which is required to be built, sold, and/or restricted pursuant to the requirements under this Chapter.
- C. **Area Median Income (AMI)** means the median income, adjusted for family size, applicable to Mono County as published annually pursuant to Title 25 of the California Code of Regulations, Section 6932 (or its successor provision), as determined periodically by HUD and updated on an annual basis.
- D. **Deed Restrictions** are private agreements that restrict the use of the real estate in some way and are listed in the deed. The restrictions travel with the deed, and generally cannot be removed by new owners.
- E. **Developer** means a person or entity who applies for a permit or other approval for the construction, placement, or creation of residential or non-residential development, including the subdivision of land.
- F. (**Residential**) **Dwelling Unit** means any structure or portion thereof designed or used as a residence or sleeping quarters of a household, including a caretaker unit.
- G. Full-Time Equivalent Employee (FTEE) means a full-time employee or combination of part-time employees whose work constitutes a total of 2,080 hours of annual employment generated by residential and non-residential development. In general, a full-time employee employed for an entire year equals one FTEE, a full-time employee employed on a seasonal basis equals one-half FTEE, and a part-time employee employed on an annual basis equals one-half FTEE. When an "employee generation calculation" results in seasonal or part-time employees, those employees shall be combined to form FTEEs.
- H. Household means one or more individuals who occupy one Dwelling Unit, whether related by blood or marriage.
- I. **Housing Fund** means the Mono County Affordable Housing Trust Fund established pursuant to this Chapter.
- J. **Housing Mitigation Fee** means any fee established pursuant to this Chapter.
- K. **HUD** means the United States Department of Housing and Urban Development.
- L. **Housing Mitigation Agreement** means an agreement between the County of Mono and a Developer governing how the Developer shall comply with this Chapter.
- M. **Inclusionary Unit** means an Affordable Unit required by this Chapter to satisfy a development project's housing mitigation requirement(s).
- N. Market-Rate Unit means a Dwelling Unit in a Residential Development Project that is not an Affordable Unit.
- O. **Multi-Family Residential Development Project** means a project consisting of two or more Dwelling Units within a single building and may include multiple buildings on a site or parcel. Typical examples include apartments, condominiums and townhomes.
- P. **Non-Residential Development Project** means a project for the construction, addition, subdivision of land, or placement of a structure which is for a non-residential use and which is proposed to be developed within the following General Plan land use designations: commercial, commercial lodging, service commercial, industrial park, industrial,

- rural resort, including that portion of any development within a mixed use or combined use designation (e.g. specific plan) which includes the construction, addition, or placement or a structure for non-residential use.
- Q. **Primary Residence** means the main home where one voluntarily establishes oneself and family, not merely for a special or limited purpose, but with a present intention of making it one's true, fixed, permanent home and principal establishment. A principal residence may be declared through voter registration, tax return, or other legal documents.
- R. **Residential Development Project** means a project for the construction or placement of any Residential Dwelling Unit in a permanent location, or the subdivision of land which is planned, designed, or used for the development of residential Dwelling Units within the following General Plan land use designations: rural residential, estate residential, Single-Family Residential, Multi-Family Residential, or any other area where residential Dwelling Units may be developed.
- S. Single-Family Residential Property or Unit means a property which serves the primary purpose of providing a permanent Dwelling Unit to a single family. A single-family Dwelling Unit, which may contain an attached accessory apartment commonly referenced as a junior accessory dwelling unit or a detached Accessory Dwelling Unit, is included in this definition.
- T. **Sleeping Area** means any bedroom, loft, or other space that can be equipped with beds, foldout sofas, or other similar sleeping furniture.

15.40.030 Housing Trust Fund

- A. There is hereby established the Mono County Affordable Housing Trust Fund ("Housing Fund"). Any and all fees collected pursuant to this Chapter (and established via resolution), together with any other funds received by grant or otherwise for the purpose of furthering the development and preservation of affordable housing within the County of Mono, shall be deposited into the Housing Fund.
- B. The Housing Fund shall be administered by the Mono County Board of Supervisors, or designee appointed by resolution, to implement housing programs with a focus on those identified as priorities, as well as other programs that meet housing needs through acquisition, rehabilitation, preservation, or subsidy, and subject to the provisions of this Chapter.

15.40.040 Fees and Requirements for Non-Residential and Residential Development Projects

- A. Affordable Housing Mitigation requirements and fees shall be imposed on Developers of Non-Residential Development Projects, Residential Development Projects, and Single-Family Residential Units based on in-lieu fee and/or Inclusionary Unit policies resulting from completed nexus studies that quantify the impacts of development on affordable housing. The policy establishing requirements and fees shall be adopted by resolution of the Board of Supervisors and reviewed on a periodic basis as needed.
- B. For Non-Residential Development Projects, the development of an Affordable Unit is the preferred mitigation alternative. However, if a non-residential Developer can demonstrate that on- or off-site construction is not feasible and/or would not provide housing units that would adequately meet workforce needs, an alternative Housing Mitigation Agreement may be approved pursuant to section 15.40.070 and may include payment into the Housing Trust Fund in-lieu fees (established by resolution pursuant to this Chapter) to satisfy the mitigation obligation.
- C. For Residential Development Projects, the development of a unit on-site (an Inclusionary Unit) is the preferred mitigation alternative. The size, design, and location of Inclusionary Units shall be consistent with the Mono County General Plan, applicable specific plans, and all other applicable county ordinances, regulations, and building standards. The construction of the on-site units shall be located within the same subdivision and within the boundaries of the project, shall be compatible in exterior appearance with the market-rate units being developed in the project, and shall be dispersed throughout the residential development to the extent feasible pursuant to the corresponding Housing Mitigation Agreement (see 15.40.070). The Affordable Units must contain a similar number of bedrooms as the market-rate units but may be smaller than market-rate units pursuant to the corresponding Housing Mitigation

Agreement. The interior amenities within the Affordable Unit may differ from the interior amenities in a market-rate unit, and may be required to include EPA II wood stoves, energy efficient amenities, and other cost-efficient amenities as provided for in the corresponding Housing Mitigation Agreement (see 15.40.070). The on-site units must be built at the same time as market-rate units and a certificate of occupancy will not be issued to any market-rate unit until any Affordable Unit is completed and issued a certificate of occupancy.

D. Compliance with this section may be accomplished by the Developer alone or in combination with others, including without limitation, the Mono County Housing Authority or a nonprofit housing corporation.

15.40.050 Developer Incentives

- A. A Developer may apply for incentives from the County to assist in meeting the requirements of this Chapter. The granting of any incentive(s) by the County to a Developer is discretionary and nothing in this Chapter shall be construed to establish, directly or through implication, a right of a Developer to receive any assistance or incentive from the County. In granting incentives, the County may require the Developer to demonstrate exceptional circumstances that necessitate assistance from the County, as well as provide documentation showing how such incentives will increase the feasibility of providing affordable housing. The following incentives will be considered by the County:
 - i. <u>Density Bonus</u>. A density bonus incentive pursuant to the California Density Bonus Law (found in California Government Code Sections 65915 65918 and as may be amended or replaced from time to time) will be provided for any project that meets the statutory criteria. The County may consider an additional density bonus upon request by the Developer when such request can be accommodated within the parameters of the Mono County General Plan or any applicable specific plan or County ordinance.
 - ii. <u>Fee Waiver or Deferral</u>. The payment of County fees required under this Chapter may be deferred until the certificate of occupancy is issued. Further, a Developer may apply for a fee reduction or waiver when the Developer proposes to substantially exceed the requirements of this Chapter. A Developer of a Residential Development Project who builds Affordable Units in amounts that exceed the requirements of this Chapter may apply for a waiver of assessments for any applicable County maintained road maintenance and snow removal services that would otherwise be required.
- iii. Reduced Site Development Standards. A Developer may propose, and the County may consider, a reduction in site development standards including a reduction in setback, lot coverage, and square footage requirements; a reduction in parking requirements; a modification of the requirement that all utility lines must be placed underground; and reduction of open space requirements. To be eligible for such reduced development standards, the Developer must provide substantial evidence that the reductions are necessary to allow the Developer to meet or exceed the requirements of this Chapter, that the reduced requirements will meet all applicable health, safety, snow storage and drainage requirements, and will further the purpose of this Chapter.

15.40.060 Exemptions

The following list of projects are exempt from the provisions of this Chapter. Modification(s) made to any previously exempted project which renders the project ineligible for the exemption shall automatically trigger the application of the requirements and payment of the fees in place at the time the modifications are made. Similarly, if an exempted project falls out of compliance with the conditions of the exemption, the County shall initiate any appropriate enforcement action, including but not limited to, enforcing payment of the fees and compliance with the requirements in place at the time of the enforcement action.

- A. Residential development for agriculture workers, including cannabis cultivators, e.g., farm labor housing.
- B. Mobile Home Park development.
- C. Any building that is replaced or repaired as a result of fire of other catastrophic damage or loss so long as the square footage is not increased.

- D. Any project that is being developed as an affordable housing project as defined by state law and deed restricted as such.
- E. Any project that is being developed to meet other community housing needs, such as transitional housing or homeless shelters, and is deed restricted as such or governed by some other regulatory agreement ensuring the use.
- F. A Multi-Family Residential Development project consisting of the development of fewer than thirty units (30) in duplexes, triplexes or other forms of Multi-Family Residential Development Projects not developed as a condominium or planned development project where, with the exception of one owner-occupied or on-site manager unit, all units will be leased as long-term rental units and where short-term rentals, as defined in the Mono County General Plan and Mono County Code, will be prohibited. To qualify for this exemption, the project's planning permit must contain conditions to prevent the conversion to condominiums and prohibit short-term rentals and a deed restriction must be recorded against the property to inform future owners of the restrictions. If a planning permit is necessary to document the conditions in this exemption, a Director Review (DR) permit shall be processed and the permit fee shall be waived. If a planning permit is necessary for any reason other than, or in addition to, those strictly pertaining to this exemption, no fee waiver shall be granted, the applicant shall be subject to all applicable permit processes and fees, and the provisions of this exemption shall be included in the permit conditions along with all other applicable conditions.
- G. A Multi-Family Residential Development project consisting of the development of fewer than thirty (30) units in duplexes, triplexes or other forms of Multi-Family Residential Development Projects where units are owned as Primary Residences and where short-term rentals are prohibited. The project's planning permit must contain conditions requiring the units to be Primary Residences and prohibiting short-term rentals, and a deed restriction must be recorded against the property to inform future owners of the restrictions. If a planning permit is necessary to document the conditions in this exemption, a Director Review (DR) permit shall be processed and the permit fee shall be waived. If a planning permit is necessary for any reason other than, or in addition to, those strictly pertaining to this exemption, no fee waiver shall be granted, the applicant shall be subject to all applicable permit processes and fees, and the provisions of this exemption shall be included in the permit conditions along with all other applicable conditions.
- H. Single-Family Residential (SFR) Units less than 2,000 square feet in size.
- I. Single-Family Residential (SFR) Units prohibiting short-term rentals. If a planning permit is necessary to document the condition in this exemption, a Director Review (DR) permit shall be processed and the permit fee shall be waived. If a planning permit is necessary for any reason other than, or in addition to, those strictly pertaining to this exemption, including pursuant to Chapter 16 of the Mono County General Plan, no fee waiver shall be granted, the applicant shall be subject to all applicable permit processes and fees, and the provisions of this exemption shall be included in the permit conditions along with all other applicable conditions.
- J. Single-Family Residential (SFR) Units where the unit is a Primary Residence and the owner (or approved tenant pursuant to section 15.40.080(b)(4)) qualifies as moderate- or below-income according to HUD affordable housing guidelines.
- K. Single-Family Residential (SFR) Units that deed restrict future sales to moderate- or below-income levels.
- L. Single-Family Residential (SFR) Units and Accessory Dwelling Units (ADUs) within a subdivision that previously met the requirements of this Chapter during the planning process.

15.40.070 Alternatives & Procedure

A. The County will consider and may approve alternative mitigation proposals through a Housing Mitigation Agreement in circumstances where it can be demonstrated by the Developer that the alternative proposal meets the purpose of this Chapter and provides a greater housing benefit to the community than would otherwise be attained through the building of Affordable Dwelling Units or the payment of in lieu fees in accordance with this Chapter. Developers may

submit an alternative plan with the designated processing fee to the Community Development Department. Initial approval of such an alternative proposal as a Housing Mitigation Agreement will be made by the Community Development Department and thereafter approved by the Planning Commission and will be subject to final review and approval by the Board of Supervisors. Alternatives that will be considered include, but are not limited to, land dedication, off-site housing, conversion of existing housing, and payment of in lieu fees.

- B. <u>Housing Mitigation Agreement</u>. In the case of alternative proposals, the Developer, the holder of any deed of trust or other lien holder on the property, and the Community Development Director or his or her designee shall execute a Housing Mitigation Agreement prior to the recordation of the parcel map or subdivision map in the case of subdivisions, or prior to approval of a Director Review or Use permit, or prior to the issuance of building permits in the case of all other development. The Developer's entry into the Housing Mitigation Agreement shall be a condition of approval for any tentative parcel or final map, Director Review or Use permit, or building permit. The executed Housing Mitigation Agreement shall be recorded with the County Clerk/Recorder at the time of the recording of any final or parcel map or at the time of the issuance of any building permit. The Housing Mitigation Agreement shall include, but not be limited to, the following:
 - i. A complete description of the development project;
 - ii. The specific method of compliance with the requirements of this Chapter;
 - iii. Any such matters as may be determined appropriate by the Developer and/or the County.

15.40.080 Occupancy and Availability of Affordable Units

- a. The occupancy and continuing availability of Inclusionary Units as required by the resolution establishing fees and requirements shall be provided for in the following manner:
- b. <u>For Sale Affordable Inclusionary Units</u>. Inclusionary Units designated for sale shall be subject to the following conditions and restrictions:
 - i. <u>Eligible Participants</u>. Affordable Units shall only be available for purchase by residents intending to use the unit as a Primary Residence and who qualify as moderate- or below-income according to HUD affordable housing guidelines.
 - ii. <u>Restrictions on Use and Resale</u>. The Affordable Units shall be subject to deed restrictions memorializing and preserving the required provisions herein and to the conditions of any planning permits approved for the project and property.
 - iii. <u>Sales Price and Transfer</u>. The maximum purchase price shall be set by the applicable HUD affordable housing guidelines for moderate- and below-income housing.
 - iv. Restriction on Use of Unit. The Affordable Unit must be occupied by the owner of the unit as their Primary Residence and may not be leased or rented without a written determination by the Community Development Director or designee; or, if the unit is administered by the Mono County Housing Authority, by that entity, that the proposed tenant qualifies as moderate- or below-income and that rents charged conform to applicable HUD affordable housing guidelines for the tenant's income level. In units where short-term rentals are prohibited, no rentals for 30 days or less may occur under any circumstances.
 - v. <u>Term of Restrictions</u>. The restrictions set forth in this section shall remain in effect in perpetuity. If a circumstance arises in the future where these restrictions are removed or not followed, the fees and requirements of this Chapter in place at the time shall be applied.
 - vi. <u>Covenants, Conditions, and Restrictions</u>. Any Covenants, Conditions, and Restrictions (CC&Rs) associated with or required for approval of any subdivision subject to this Chapter shall include all of

the requirements of this Chapter and shall be recorded with the County Clerk/Recorder. Additional conditions that may be required include provisions that the owner of an Affordable Unit must pay all property taxes in a timely manner, may not refinance the unit without the express written approval of the Community Development Director and, in the case where a deed of trust is made subordinate to the CC&Rs, that the owner must maintain the property in good condition, and comply with all local land use requirements. In addition to any other enforcement remedies, the CC&Rs shall designate and authorize the County to enforce any County-imposed conditions at the County's sole discretion.

15.40.090 Serial or Sequential Development Prohibited

Developers may not avoid the requirements of this Chapter by developing projects in a serial or sequential manner. Development of any property owned by a Developer or his or her successor in interest that is contiguous to any other development subject to this Chapter shall be deemed to be one single project for the purposes of this Chapter when the subsequent development occurs within ten (10) years of any prior development and when the combined development becomes subject to the requirements of this Chapter.

15.40.100 Enforcement.

- A. The Community Development Department/Mono County Housing Authority shall be responsible for monitoring and enforcing the provisions of this Chapter. Any violation of this Chapter may be enforced in any manner permissible by law including, but not limited to, pursuant to Section 1.04.060 and Chapter 1.12 of the Mono County Code.
- B. Owners and occupants of property subject to the restrictions and requirements of this Chapter shall permit County employees to inspect the property upon two business days advance written notice. Owners of property subject to the restrictions pursuant to this Chapter shall retain all records related to compliance with the obligations and restrictions of this Chapter, the Housing Mitigation Agreement and/or the CC&Rs for a period not less than five years, and shall make such records available to County employees for inspection and copying upon five business days advance written notice.

15.40.110 Annual Review

The provisions of this Chapter, the Affordable Housing Guidelines, and any resolutions adopted to further the purposes of this Chapter shall be reviewed annually by the Mono County Board of Supervisors, Mono County Housing Authority and the Community Development Director or his or her designee. An annual report and accounting shall be provided to the Board of Supervisors by the Community Development Department evaluating the policies set forth in this Chapter and their effects.

15.40.120 Appeal, Waiver, and Adjustment

A Developer of any project subject to the requirements of this Chapter may appeal to the Board of Supervisors for a reduction, waiver, or adjustment of any of the provisions or requirements contained in this Chapter. Any such appeal shall be based upon the misapplication or misinterpretation of this Chapter as applied to the project or violation of law. The Board of Supervisors, in its sole discretion, may adjust or waive any provision or requirement imposed by this Chapter based on good cause shown by substantial evidence in the record.

Any appeal must be in writing and filed with the County Clerk/Recorder and served on the Community Development Director not later than ten (10) days before the first public hearing on any discretionary approval or permit for the development, or if no discretionary permit is required, or if the action complained of occurs after the first public hearing on such permit or approval, then the appeal shall be filed within ten (10) days after payment of the fees objected to. The appeal shall set forth in detail the factual and legal basis for the claim of waiver, reduction, or adjustment. The Board of Supervisors shall consider the appeal within sixty (60) days after the filing of the appeal. The appellant shall bear the burden of producing substantial evidence to support the appeal, which shall include providing comparable technical information to support appellant's position. The decision of the Board of Supervisors shall be final.

15.40.130 Severability

The provisions of this Chapter are intended to be severable, and in the event any provision or requirement provided for under this Chapter is determined to be invalid or unenforceable, the remainder of the Chapter shall remain in effect.



RESOLUTION R19-

A RESOLUTION OF THE MONO COUNTY BOARD OF SUPERVISORS ADOPTING FEES PURSUANT TO TITLE 15 CHAPTER 15.40 OF THE MONO COUNTY CODE AND SPECIFYING THAT THE MITIGATION FEES COLLECTED PURSUANT TO CHAPTER 15.40 WILL BE HELD IN TRUST FOR HOUSING MITIGATION USES

WHEREAS, the County of Mono is authorized to charge a fee to mitigate the impact of marketrate development on affordable housing needs and identified needs for affordable housing; and

WHEREAS, in 2018 Economic Planning Systems completed a nexus study which found that fees from \$16.50-\$21.43 per square foot for residential development, \$26.40 per square foot for storage and warehouse development, \$71.30 for commercial development, \$8.60 for industrial/service commercial development and \$94.74 for visitor accommodation development were necessary to offset impacts from new development; and

WHEREAS, the fully burdened rate or fees determined appropriate by the nexus analysis to offset the impact on affordable housing could deter future development in the County of Mono; and

WHEREAS, State legislation (Assembly Bill 1505), reverses the *Palmer* decision and thereby allows jurisdictions to require inclusionary units (and in-lieu fees) in rental residential development projects; and

WHEREAS, the proposed in-lieu fee structure reflects the following policy:

- Requiring market-rate development projects to bear the full financial burden of their
 impact on affordable housing is economically unviable. Instead, a lesser percentage of
 that burden shall be required, and an adjustment mechanism shall be applied to reflect
 market changes.
- Market-rate multi-family residential projects and individual single-family residential
 projects that tend to contribute to development within existing communities and/or
 compact development patterns, which are supported by General Plan policies and
 regulations, are favored over single-family subdivisions that tend to contribute to more
 sprawling development patterns.

NOW, THEREFORE, THE BOARD OF SUPERVISORS OF THE COUNTY OF MONO RESOLVES as follows:

SECTION ONE: Mono County sets the Housing Mitigation Ordinance in-lieu fees at a 5% inclusionary requirement for single-family residential developments and 3.35% inclusionary requirement for multi-family residential developments and individual single-family residential or accessory dwelling units, as set forth in Exhibit A attached hereto and incorporated herein by reference.

1	SECTION TWO : The fee schedule shall be adjusted based on the Construction Price Index on March 1 of every year and revisited periodically by the Board of Supervisors as needed.		
2 3	SECTION THREE: This resolution shall become effective 60 days from the date of its adoption		
4	and final passage.		
5	PASSED, APPROVED and ADOPTED this _ following vote, to wit:	day of December 2019, by the	
6 7	AYES:		
8	NOES:		
9	ABSENT:		
10	ABSTAIN:		
11			
12 13		John Peter, Chair	
14		John Feet, Chan	
15	ATTEST:	APPROVED AS TO FORM:	
16			
17	Clerk of the Board	County Counsel	
18			
19 20			
21			
22			
23			
24			
25 26			
27			
28			
29			
30			
31			
32			
	- 2 -		

EXHIBIT A

TO RESOLUTION DECLARING FEE SCHEDULE BASED ON IN-LIEU FEE POLICY OF A 5% INCLUSIONARY REQUIREMENT FOR SINGLE-FAMILY DEVELOPMENT PROJECTS AND A 3.35% INCLUSIONARY REQUIREMENT FOR MULTI-FAMILY DEVELOPMENTS AND INDIVIDUAL SINGLE-FAMILY AND ACCESSORY DWELLING UNITS

Residential fees apply only to conditioned space and are based on inclusionary requirements and in-lieu fees:

- a. <u>Single-family residential, multiple units or lots</u>: 5% inclusionary requirement for single-family residential development projects consisting of multiple lots, multiple detached units on individual lots, subdivisions, or other residential developments that do not qualify under section b or c below meaning one unit affordable to low- to moderate-income levels is required to be built for every 20 market-rate parcels or units. A fee shall be paid for any fractional parcel or unit equal to the fractional cost to subsidize construction of a 1200-sf unit for a low- to moderate-income household. Therefore, the in-lieu fee is set at \$4,700 per market rate lot where parcels are being subdivided or \$3.91 per square foot where units are being built.
- b. <u>Multi-family residential projects</u>: 3.33% inclusionary requirement for multi-family residential development projects consisting of multiple attached units whether on a single parcel under one ownership or condominumized for individual sale, meaning one unit affordable to low-income levels is required to be built for every 30 market-rate units. A fee shall be paid for any fractional unit equal to the fractional cost to subsidize construction of a 1200-sf unit for a low-income household. Therefore, the in-lieu fee is set at \$3.90 per square foot which is based on a fee of \$4,653 per market rate unit.
- c. <u>Single-family residential unit or accessory dwelling unit</u>: 3.33% inclusionary requirement for individual single-family residential or accessory dwelling units on a single parcel. The fee is based on the subsidy required for construction of a 1200-sf unit for a low- to moderate-income household. Therefore, the in-lieu fee is set at \$2.61 per square foot, which is based on a fee of \$3,130 per market rate unit.

Commercial Linkage Fees are calculated based on gross square footage, except Visitor Accommodations:

- Storage and Warehouses: \$0.50/sq.ft.
- Commercial: \$1.00/sq.ft.
- Industrial/Service Commercial: \$0.50/sq.ft.
- Visitor Accommodations: \$2,000 per room (approx. \$4/sq.ft., assuming 500 sq.ft. average room size)

ALL FEES ARE SUBJECT TO EXEMPTIONS APPROVED AND ADOPTED PURSUANT TO ORDINANCE 19-_ AND TITLE 15 CHAPTER 15.40 OF THE MONO COUNTY CODE

- 3 -



ORDINANCE NO. ORD19-___

AN ORDINANCE OF THE MONO COUNTY BOARD OF SUPERVISORS AMENDING CHAPTER 15.40.170 OF THE MONO COUNTY CODE, EXTENDING THE TEMPORARY SUSPENSION OF ALL HOUSING MITIGATION REQUIREMENTS

WHEREAS, the County previously enacted a temporary suspension of certain housing mitigation requirements on development projects, as codified in Chapter 15.40 of the Mono County Code, which will expire on December 31, 2019, if not extended; and

WHEREAS, the Board wishes to continue that suspension until February 9, 2020.

NOW, THEREFORE, THE BOARD OF SUPERVISORS OF THE COUNTY OF MONO ORDAINS as follows:

SECTION ONE: Section 15.40.170 of the Mono County Code is hereby amended to read as follows:

"15.40.170 Temporary suspension of requirements.

All housing mitigation requirements set forth in Chapter 15.40 shall be suspended in their entirety, and be of no force or effect, during the period from December 31, 2019, through February 9, 2020.

SECTION TWO: This ordinance shall become effective 30 days from the date of its adoption and final passage, which appears immediately below. The Clerk of the Board of Supervisors shall post this ordinance and also publish the ordinance in the manner prescribed by Government Code section 25124 no later than 15 days after the date of this ordinance's adoption and final passage. If the Clerk fails to so publish this ordinance within said 15-day period, then the ordinance shall not take effect until 30 days after the date of publication.

	one to any period, then the cramming of the cramming of the control of the cramming of the cra			
19	PASSED, APPROVED and ADOPTED this	day of	, 2019, by the following vote,	
20	to wit:			
21	AYES: NOES:			
22	ABSTAIN: ABSENT:			
23				
24		John Peters, Chai		
25		Mono County Bo	ard of Supervisors	
26	ATTEST:	TEST: APPROVED AS TO FORM:		
27				
28	Clerk of the Board	County Counsel		

MONO COUNTY PLANNING COMMISSION

PO Box 347 Mammoth Lakes, CA 93546 760.924.1800, fax 924.1801 commdev@mono.ca.gov

PO Box 8 Bridgeport, CA 93517 760.932.5420, fax 932.5431 www.monocounty.ca.gov

November 4, 2019 Date: Mammoth Times

CD Ritter From:

To:

Re: Legal Notice for the **November 7** issue.

Invoice: Cara Isaac, PO Box 347, Mammoth Lakes, CA 93546

NOTICE OF PUBLIC HEARING

NOTICE IS HEREBY GIVEN that the Board of Supervisors will conduct a public hearing on Nov. 19, 2019, in the Board of Supervisors Chambers, Mono County Courthouse, Bridgeport, CA, to consider the following: 9:30 a.m. Ordinance Amending Chapter 15.40 of the Mono County Code Enacting Housing Mitigation Requirements OR Amending Chapter 15.40.170 Extending the Temporary Suspension of All Housing Mitigation Requirements. The Housing Mitigation Ordinance requires the dedication of on-site units delivered by the developer or the payment of in-lieu fees, dedication of land, acquisition and preservation of existing units, or other means of compliance to help meet the need for 120-170 housing units in the unincorporated county as established through a Housing Needs Assessment, nexus study, and in-lieu fee study. Any fees collected would be used for programs that meet housing needs through acquisition, rehabilitation, preservation, or subsidy. Alternatively, the current temporary suspension of all housing mitigation requirements could be extended to June 30, 2020. Project materials are available for public review at the Community Development Department offices in Bridgeport and Mammoth Lakes. For more information call 760.924.1800. INTERESTED PERSONS may appear before the Board to present testimony or, prior to or at the hearing, file written correspondence with: Clerk of the Board of Supervisors, PO Box 715, Bridgeport, CA 93517. If you challenge the proposed action(s) in court, you may be limited to raising only those issues you or someone else raised at the public hearing described in this notice, or in written correspondence delivered to Clerk of the Board of Supervisors at, or prior to, the public hearing.

###



REGULAR AGENDA REQUEST

Print

MEETING DATE November 19, 2019

Departments: Board of Superivsors

TIME REQUIRED One Hour

SUBJECT Public Safety Power Shut-Off

Discussion

PERSONS APPEARING BEFORE THE BOARD

AGENDA DESCRIPTION:

(A brief general description of what the Board will hear, discuss, consider, or act upon)

Discussion of public safety power shut-off events (PSPS events) in Mono County, including specific local concerns and proposed solutions. SCE Executives had been scheduled to attend this item, but before the agenda was finalized, they were called to a meeting in Sacramento. Comments on November 8, 2019 post-event report by Southern California Edison.

RECOMMENDED ACTION:

Direct staff to provide feedback to California State Association of Counties (CSAC) on November 8, 2019 PSPS post-event report of Southern California Edison.

FISCAL IMPACT: None.
CONTACT NAME: Shannon Kendall PHONE/EMAIL: x5533 / skendall@mono.ca.gov
SEND COPIES TO:
MINUTE ORDER REQUESTED: YES NO
ATTACHMENTS:
Click to download SCE Post Event Report

History

TimeWhoApproval11/14/2019 8:20 AMCounty Administrative OfficeYes

11/14/2019 11:00 AM 11/14/2019 7:39 AM

County Counsel Finance

Yes Yes



Laura Genao Managing Director, State Regulatory Affairs Laura.Genao@sce.com

November 8, 2019

Leslie Palmer, Director Safety and Enforcement Division California Public Utilities Commission 505 Van Ness Avenue San Francisco, CA 94102

Re: PSPS Post Event Report Regarding Pro-Active De-Energization Event

October 21 to October 26, 2019

Dear Director Palmer:

Southern California Edison (SCE) respectfully submits the attached report in compliance with PSPS Post Event Reporting requirements regarding its pro-active de-energization event that began October 21, 2019. This report has been verified by an Officer of SCE in accordance with Rule 1.11 of the Commission's Rules of Practice and Procedure.

Sincerely,

Laura Genao

Managing Director

SCE State Regulatory Affairs

cc: ESRB ComplianceFilings@cpuc.ca.gov

Laura Genao/by 26

Southern California Edison
Public Safety Power Shutoff Protocol (PSPS)
Post-Event Reporting in Compliance with Resolution ESRB-8
and Decision 19-05-042
October 21 to October 26, 2019

Submitted to:

California Public Utilities Commission
Director of the Safety and Enforcement Division
November 8, 2019

Executive Summary

On October 21, 2019, Southern California Edison (SCE) concluded operations associated with the October 12 to October 21, 2019 Public Safety Power Shutoff (PSPS) event and notified public safety partners and local government agencies regarding an additional incoming weather system forecasting high winds and low relative humidity levels expected to create the potential for use of SCE's PSPS protocol beginning at 3:00 a.m. on Thursday, October 24. During the event, customers in the following eleven counties were identified as under consideration for PSPS activation: Fresno, Inyo, Kern, Los Angeles, Mono, Orange, Riverside, San Bernardino, Santa Barbara, Tulare, and Ventura.

The PSPS notification team completed notifications to emergency management agencies (city/county/state), local government agencies, and potentially affected customers in areas under consideration for PSPS. A total of 46 circuits and 31,386 customers were de-energized across portions of Kern, Los Angeles, Orange, Riverside, San Bernardino, and Ventura counties during this PSPS event. Specifically, 39 circuits and 30,521 customers were pro-actively de-energized due to PSPS, and seven circuits and 865 customers were interrupted or de-energized unrelated to PSPS. The latter remained de-energized due to weather conditions or fire activity in the area.

In the separate sections that follow, SCE, in compliance with the directives of Resolution ESRB-8 and Decision (D.) 19-05-042, provides its post-event report regarding the PSPS activation that took place between October 21, 2019 and October 26, 2019.

SCE appreciates that de-energization poses significant challenges and hardships for our customers and our public safety partners who provide vital services to the communities across the State and is committed to continuously improving our processes. We welcome input from our public safety partners on how we can work together to improve communications, enhance current processes, and minimize the impact of de-energization on them and the services they provide.

SCE's Decision to Notify and De-Energize Customers

SCE's decision to notify and de-energize customers using the Public Safety Power Shutoff (PSPS) protocol was made after all the following factors were considered:

- National Weather Service (NWS) Red Flag Warnings for counties that contain SCE circuits in high fire risk areas;
- Ongoing assessments from SCE's in-house meteorologists informed about high resolution weather models and strategically deployed weather stations (e.g. wind speeds, humidity, and temperature);
- The SCE Fire Potential Index (FPI) rating, an internal tool that utilizes both modeled weather and fuel conditions;
- Real-time situational awareness information obtained from field observers positioned locally in high fire risk areas identified as at risk for extreme fire weather conditions;
- Specific concerns from local and state fire authorities, emergency management personnel, and law enforcement regarding public safety issues;
- Expected impact of de-energizing circuits on essential services such as public safety agencies, water pumps, traffic controls, etc.; and
- Other operational considerations to minimize potential wildfire ignitions including current known state of individual circuit conditions.

SCE believes that no other measures were available as reasonable alternatives for maintaining public safety. SCE took the following actions to manage the response:

- Initiating operating restrictions on impacted circuits in affected counties;¹
- Activation of an Incident Management Team (IMT) for directing response operations associated with potential de-energization;
- Notifications to Public Safety Partners, local government officials (city and county), state executives, critical infrastructure providers, and potentially affected customers;
- Patrolling of affected circuits, including pre-patrols and post-patrols; and
- Field observations of affected circuits during the Period of Concern.²

Additional details leading to the decision to provide notifications and proactively de-energize can also be found in the event narrative below.

¹Specific operating restrictions SCE may employ during a Public Safety Power Shutoff can be found in the 2019 SCE Wildfire Mitigation Plan approved by the CPUC on May 30, 2019.

²Period of Concern is the time period circuits on the monitored circuit list are subject to potential implementation of the Public Safety Power Shutoff as determined by SCE. Live field observations may be performed during this timeframe.

Event Summary October 21, 2019 to October 26, 2019

On Monday, October 21, 2019, SCE's Situational Awareness Center notified the PSPS Incident Management Team (IMT) and the Business Resiliency Duty Manager of forecasts indicating local winds with high gusts, hot temperatures, and very dry conditions resulting in an Elevated Fire Weather Threat (EFWT) beginning on Thursday, October 24, 2019 at 3:00 a.m. in Kern, Los Angeles, Mono, Orange, Riverside, San Bernardino, and Ventura counties. The PSPS IMT concluded operations associated with the previous October 12 to October 21, 2019 PSPS event at 10:30 a.m. and notified public safety partners and local government agencies regarding the additional incoming weather system beginning at 3:00 a.m. on Thursday, October 24, because forecasted high winds and low relative humidity levels were again expected to create the potential for SCE's PSPS protocol. No customer notifications were made on October 21 related to the incoming weather system because no circuits were expected to meet criteria (wind speeds and FPI meeting or exceeding established thresholds) for consideration of PSPS within the next two days. Operating restrictions, however, remained in place for portions of Inyo, Kern, Los Angeles, Mono, Riverside, San Bernardino, and Santa Barbara, and Ventura counties.

On Monday, October 21, the NWS issued multiple Advisories, Watches, and Warnings, with high winds and low relative humidity levels expected to persist through Friday, October 25. Winds were winds between 15 and 35 mph with gusts of 60 mph were expected, with relative humidity levels forecast to range between two and nine percent. These conditions resulted in 78 circuits identified for monitoring for potential use of PSPS with 108,079 potentially affected customers (including 466 critical care customers) identified in Kern, Los Angeles, Riverside, San Bernardino, and Ventura counties. The initial identified period of concern for theses circuits was between 3:00 a.m. on Thursday, October 24 and 6:00 p.m. on Friday, October 25.

Туре	Location	Start Date	Start Time	End Date	End Time
Wind Advisory	Santa Barbara Co.	10/21/19	3:00 a.m.	10/21/19	9:00 a.m.
Wind Advisory	Los Angeles Co. Ventura Co.	10/22/19	12:00 a.m.	10/22/19	12:00 p.m.
Fire Weather Watch	Los Angeles Co. Orange Co. Ventura Co.	10/24/19	3:00 a.m.	10/25/19	10:00 p.m.

By the end of Monday, October 21, SCE had provided updated notifications to Public Safety Partners and local government agencies in the affected jurisdictions.³ No customer notifications were made on October 21 related to the incoming weather system because no circuits were expected to meet criteria (wind speeds and FPI meeting or exceeding established thresholds) for consideration of PSPS within the next two days. Appendix A contains the Period of Concern reports for each day of the event and visually represents when each circuit was expected to meet PSPS criteria.

³ Comprehensive notification reports for Public Safety Partners and local government agencies are maintained in the Everbridge Notification system and dates of initial contact are listed in Appendix D.

On Tuesday, October 22, updated forecast analysis continued to indicate moderate fire weather with high winds and low relative humidity levels expected to persist through Friday, October 25, including winds between 30-50 mph with gusts of up to 60 mph. The NWS issued multiple Advisories, Watches, and Warnings, which are summarized in the table below:

Туре	Location	Start Date	Start Time	End Date	End Time
Heat Advisory	Orange Co.	10/22/19	10:00 a.m.	10/22/19	5:00 p.m.
Heat Advisory	Los Angeles Co.	10/22/19	10:00 a.m.	10/22/19	5:00 p.m.
Heat Advisory	Ventura Co.	10/22/19	10.00 a.iii.	10/22/19	3.00 p.iii.
Fire Weather Watch	Kern Co.	10/24/19	5:00 a.m.	10/25/19	10:00 p.m.
rife Weather Watch	Tulare Co.	10/24/19	3.00 a.iii.	10/23/19	10.00 μ.π.
High Wind Watch	Los Angeles Co.	10/24/19	1:00 a.m.	10/25/19	12:00 p.m.
nigii wiliu watcii	Ventura Co.	10/24/19	1.00 a.iii.	10/23/19	12.00 μ.π.
	Orange Co.				
Red Flag Warning	Riverside Co.	10/24/19	5:00 a.m.	10/25/19	5:00 p.m.
	San Bernardino Co.				
Red Flag Warning	Los Angeles Co.	10/24/19	1:00 a.m.	10/25/19	10:00 p.m.
Neu i lag Wallillig	Ventura Co.	10/24/19	1.00 a.iii.	10/23/19	10.00 μ.π.

By the end of the day Tuesday, October 22, 133,318 potentially affected customers (including 578 critical care customers) on 135 circuits across portions of Kern, Los Angeles, Orange, Riverside, San Bernardino, and Ventura counties had been notified that they were under consideration for PSPS with a Period of Concern from 12:00 a.m. on Thursday, October 24 through 6:00 p.m. on Friday, October 25. Operating restrictions remained in place for portions of Inyo, Kern, Los Angeles, Mono, Riverside, San Bernardino, Santa Barbara, Tulare and Ventura counties. SCE notified Public Safety Partners, local government agencies, state executives, and potentially affected customers in Kern, Los Angeles, Orange, Riverside, San Bernardino, and Ventura counties that beginning on Thursday, October 24, SCE could activate its PSPS protocols and begin de-energization.

On Wednesday, October 23, updated forecasts indicated temperatures in the 90s, humidity levels between two to nine percent, and peak wind gusts between 45 and 65 mph were expected throughout SCE territory beginning Thursday, October 24. The NWS issued additional Advisories, Watches, and Warnings (summarized in the table below), which cited the potential for rapid spread of wildfire and extreme fire behavior that would lead to a threat to life and property if an ignition were to occur.

Туре	Location	Start Date	Start Time	End Date	End Time
	Los Angeles Co.				
Heat Advisory	Ventura Co.	10/24/19	10:00 a.m.	10/25/19	5:00 p.m.
	Santa Barbara Co.				
Wind Advisory	Los Angeles Co.	10/24/19	5:00 a.m.	10/25/19	3:00 p.m.
Willia Advisory	Ventura Co.	10/24/19	3.00 a.iii.	10/23/19	3.00 p.m.
	Los Angeles Co.				
High Wind Warning	Orange Co.	10/24/19	1:00 a.m.	10/25/19	12:00 p.m.
	San Bernardino Co.				
Pod Flag Warning	Riverside Co.	10/24/19	9:00 a.m.	10/25/19	9:00 n m
Red Flag Warning	San Bernardino Co.	10/24/19	9.00 a.iii.	10/25/19	8:00 p.m.
Red Flag Warning	Kern Co.	10/24/19	5:00 a.m.	10/25/19	10:00 p.m.
neu riag Wallillig	Tulare Co.	10/24/19	3.00 a.III.	10/25/19	10.00 p.m.

By 9:00 a.m. on Wednesday, October 23, there were 191 circuits and 308,046 potentially affected customers (including 1,181 critical care) across portions of Kern, Los Angeles, Orange, Riverside, San Bernardino, and Ventura counties under consideration for PSPS with a Period of Concern from 12:00 a.m. on Thursday, October 24 to 12:00 a.m. on Saturday, October 26.

SCE personnel closely monitored real-time weather data and given the FPI and wind speeds of over 40 mph recorded on a weather station near the area of the Castro Circuit in Ventura County, which created a potential public safety concern, the PSPS IMT Incident Commander (IC) initiated de-energization protocol. At 11:47 p.m., the Castro Circuit and McKevett Circuit, were pro-actively de-energized affecting 2,669 customers in Ventura County. SCE provided all required notifications to Public Safety Partners, local government agencies, state executives, and affected customers regarding the de-energization of the Castro and McKevett Circuits.

On Thursday, October 24, real-time weather data indicated wind speeds approaching and breaching thresholds in a portion of Kern County, and between 2:41 a.m. and 2:43 a.m., five circuits⁴ were pro-actively de-energized affecting 5,286 customers.

Between 5:33 a.m. and 5:38 a.m. on Thursday, October 24, three circuits in San Bernardino County, affecting 116 customers, were de-energized due to fire activity in the area. After conditions improved and appropriate patrols were conducted, all 116 customers were restored by 5:20 p.m. on Friday, October 25.

Pro-active de-energizations continued throughout the early morning hours, and as of 9:00 a.m. on Thursday, October 24, 19 circuits and 18,912 customers across Kern, Los Angeles, Riverside, San Bernardino, and Ventura counties had been pro-actively de-energized for PSPS. Updated

⁴ A summary of de-energization information, including affected customer counts and re-energization times, is included in Appendix E of this report.

forecast analysis continued to indicate high winds, low relative humidity levels and high temperatures, and NWS Advisories, Watches, and Warnings remained in place for portions of Kern, Los Angeles, Orange, Riverside, San Bernardino, Tulare, and Ventura counties. Operating restrictions were initiated for Orange County and remained in place for portions of Inyo, Kern, Los Angeles, Mono, Riverside, San Bernardino, Santa Barbara, Tulare and Ventura counties. A total of 18 additional circuits were pro-actively de-energized between 9:00 a.m. and 9:15 p.m. on Thursday, October 24.

An Electrical Services Incident Management Team (ESIMT) was activated alongside PSPS IMT and reported to the EOC at 6:00 a.m. on Thursday, October 24. The primary objectives for the ESIMT were to expedite post-patrol operations, coordinate damage assessment and repair processes, and manage restoration of power.

On Thursday, October 24, SCE received a request from the San Bernardino County Fire Department for re-energization of the Calstate and Club Oaks Circuits in San Bernardino County that morning, to power additional water pumps to assist firefighting efforts. The circuits were de-energized at the request of the local fire agency at 5:33 a.m. SCE, working with field crews, meteorologists, and the SCE Incident Commander, determined that public safety concerns still existed due to sustained winds around 43 mph, wind gusts up to 58 mph, and high fire potential index in the area. Based on these real-time observations, it was determined that reenergization of the Calstate and Club Oaks Circuits posed a public safety risk, and the circuits were left de-energized. While SCE was not able to accommodate this request due to weather conditions in the area, SCE continued to coordinate closely with the county. An SCE Fire Management Officer was on scene with the San Bernardino County Fire Department personnel and maintained direct communication about their concerns with water services and water pumping facilities being offline in areas adjacent to the fire used for firefighting operations. SCE's Fire Management Officer confirmed that alternate water sources were available at the time of the request, which fire personnel utilized for their firefighting efforts. SCE remained in direct contact with firefighting authorities throughout the fire to respond quickly to any additional emergent needs.

SCE's Liaison Officer and Business Resiliency Duty Manager worked with Kern, Los Angeles, San Bernardino, and Ventura County emergency management officials to identify locations and mobilize four Community Crew Vehicles (CCVs) to serve their communities beginning on Thursday, October 24. The Kern County CCV was deployed to the Stallion Springs Community Center (27800 Stallion Springs Dr, Tehachapi, CA 93561) from 9:00 a.m. to 5:00 p.m. Thursday, October 24 and 9:00 a.m. to 4:00 p.m. on Friday, October 25. The Los Angeles County CCV was deployed to the Acton Agua Dulce County Library (33792 Crown Valley Rd, Acton, CA 93510) from 9:00 a.m. to 5:00 p.m. Thursday, October 24 and 9:00 a.m. to 4:00 p.m. on Friday, October 25. The San Bernardino County CCV was deployed to the North End University Area Ecclesia Christian Fellowship (1314 E Date, San Bernardino, CA 92404) from 9:00 a.m. to 5:00 p.m.

Thursday, October 24 and 9:00 a.m. to 4:00 p.m. on Friday, October 25. The Ventura County CCV was deployed to The Rancho Santa Susanna Community Resource Center (5005 East Los Angeles Ave, Simi Valley, CA, 93063) from 9:00 a.m. to 5:00 p.m. Thursday, October 24 and 9:00 a.m. to 4:00 p.m. on Friday, October 25. The CCVs were equipped with mobile charging capabilities so customers could charge personal mobile devices and continue to receive updates about the outage. The CCV was also stocked with water and snacks to help mitigate the impact to customers. SCE subject matter experts were onsite throughout the duration of the event to provide information and answer questions.

Seven circuits experienced interruptions unrelated to PSPS with 865 affected customers. Two circuits were interrupted due to equipment failure (one each in Ventura and Los Angeles counties), one circuit was interrupted due to a car striking a pole in Orange County, and four circuits were de-energized due to fire activity in the area in San Bernardino County. Several circuits were previously under consideration for PSPS and required patrols before reenergization. A summary of de-energization activity through Thursday, October 24 is below:

Total number of circuits pro-actively de-energized	37
Total number of circuits interrupted due to reasons other than PSPS and left de- energized	7
Total number of customers de-energized	30,263
Number of counties with de-energized circuits	6

Based on improved conditions and updated forecasting, re-energization protocols, including post-patrols, were initiated for seven circuits in portions of Kern, Los Angeles, Riverside, San Bernardino, and Ventura counties beginning around 1:00 p.m. on Thursday, October 24. All 2,936 customers previously de-energized on those circuits were re-energized by 10:40 p.m. By the end of the day, there were 30 de-energized circuits and 27,327 affected customers. SCE provided all required notifications to Public Safety Partners, local government agencies, state executives, and affected customers regarding the de-energization of circuits on Thursday, October 24.

On Friday, October 25, Red Flag Warnings, Heat Advisories, High Wind Warnings, and Wind Advisories remained in effect for portions of Kern, Los Angeles, Orange, Riverside, San Bernardino, Tulare, and Ventura counties, and were expected to expire at 10:00 p.m. The NWS issued a Fire Weather Watch for portions of Los Angeles, Orange, San Bernardino, and Ventura counties from 2:00 p.m. on Sunday, October 27 to 6:00 p.m. on Monday, October 28. Wind gusts between 15 and 25 mph were expected with relative humidity levels as low as two percent. Based on updated forecast analysis on the morning of Friday, October 25, 140 circuits and 132,679 potentially affected customers (including 548 critical care) across Fresno, Inyo, Kern, Los Angeles, Mono, Riverside, San Bernardino, Santa Barbara, and Ventura counties were under consideration for PSP, and the Period of Concern was extended through Monday,

October 28. Operating restrictions were initiated for Fresno County, and remained in place for portions of Inyo, Kern, Los Angeles, Mono, Orange, Riverside, San Bernardino, Santa Barbara, Tulare and Ventura counties.

The PSPS IMT continued closely monitoring weather models and making real-time weather observations throughout the day to determine if there was a need to initiate de-energization protocols. Based on real-time weather observations, the IC initiated de-energization protocol on a portion of the DeMille Circuit in Los Angeles County, and at 5:28 p.m., a section of the circuit was de-energized affecting 249 customers. SCE provided updated notifications to Public Safety Partners, local government agencies, state executives, and potentially affected customers.

Based on improved conditions and updated forecasting, re-energization protocols were initiated on 27 circuits in Kern, Los Angeles, Riverside, San Bernardino, and Ventura counties throughout the day Friday, October 25, and crews performed post-patrols on deenergized circuits before re-energization to ensure safe operating conditions. SCE completed repairs before safely restoring power, and re-energized 27 circuits in Kern, Los Angeles, Riverside, San Bernardino, and Ventura counties on Friday, October 25. Customers were re-energized throughout the day with 5,734 customers restored by 12:00 p.m., 12,873 additional customers restored by 3:00 p.m., and another 3,010 customers restored by 9:00 p.m. A summary of all wind-related damage from this PSPS event found during the post-patrol process is below:

Circuit	Damage									
Maciel	Broken pole									
Petit	Failed transformer									
Petit Davenport Python Python	Crooked pole									
Maciel Broken pole Petit Failed transformer Davenport Crooked pole Python Wire slapped together	Wire slapped together									
	Tarp in line									
Vegetation Related Findings										
Python	Tree on communication line									

By the end of the day Friday, October 25, portions of five circuits and 235 customers remained de-energized due to fire activity or damaged infrastructure associated with fire activity in the area. Public Safety Partners, local government agencies, state executives, and affected customers were provided updated notifications when the circuits were re-energized.

On Saturday, October 26, SCE meteorologists forecasted a brief break in the weather, with the next elevated fire weather forecasted to begin Sunday, October 27. Operating restrictions were initiated for Fresno County, and remained in place for portions of Inyo, Kern, Los Angeles, Mono, Orange, Riverside, San Bernardino, Santa Barbara, Tulare and Ventura counties. The

NWS issued multiple Advisories, Watches, and Warnings for Sunday, October 27, which are summarized in the table below:

Туре	Location	Start Date	Start Time	End Date	End Time
Red Flag Warning	Fresno Co.	10/27/19	12:00 p.m.	10/28/19	2:00 a.m.
	Kern Co.				
Red Flag Warning	Los Angeles Co.	10/27/19	8:00 a.m.	10/28/19	6:00 p.m.
	Ventura Co.				
Fire Weather Watch	Kern Co.	10/27/19	8:00 a.m.	10/28/19	6:00 p.m.
	Orange Co.				
High Wind Watch	Riverside Co.	10/27/19	10:00 p.m.	10/28/19	12:00 p.m.
	San Bernardino Co.				
	Fresno Co.				
Wind Advisory	Kern Co.	10/27/19	7:00 a.m.	10/27/19	12:00 p.m.
	Tulare Co.				
Wind Advisory	Riverside Co.	10/26/19	6/10 11:00 n m 1(6:00 n m
Wind Advisory	San Bernardino Co.	10/26/19	11:00 p.m.	10/27/19	6:00 p.m.

The PSPS IMT continued to monitor real-time weather data Saturday, October 26, and after observing winds approaching thresholds, a portion of the Shovel Circuit in Los Angeles County was pro-actively de-energized, affecting 9 customers.

Five circuits and 244 customers remained de-energized by the end of Saturday, October 26. The PSPS IMT concluded the PSPS event that began on October 21 for reporting purposes and began a new PSPS event on October 27. SCE provided updated notifications to emergency and public safety partners, critical infrastructure providers and potentially affected customers, including notification to all parties that were under consideration for PSPS beginning Sunday, October 27. Restoration efforts on the remaining de-energized customers was transferred to the incoming PSPS IMT, which continued operations at the EOC on Sunday, October 27, and all circuit's de-energized during this event were restored by 7:02 p.m. on Monday, October 28. The details of the PSPS event that began on Sunday, October 27 will be detailed in a subsequent Post-Event Report.

Response to ESRB-8 Requirements

The following material addresses Resolution ESRB-8 requirements in each category associated with notifications. Each category is addressed in a separate section.

1. The local communities' representatives contacted prior to de-energization, the date on which they were contacted, and whether the areas affected by the de-energization are classified as Zone 1, Tier 2, or Tier 3 as per the definition in General Order 95, Rule 21.2-D⁵

SCE maintained ongoing communications with both unincorporated and incorporated communities affected throughout the duration of the weather event ending October 26, 2019, including the local community representatives. Appendix B, "Public Safety Partners," includes samples of notifications sent to local community representatives during this event. The notifications were sent via SCE's mass notification system to a comprehensive list of community contacts within each county and PDF maps and electronic mapping files for affected areas were available at www.sce.com/maps. While SCE also provides the CalOES Public Safety Power Shutoff Notification Form to the State Warning Center as conditions changed, there were delays in submittal due to formatting requirements of the form, the number of circuits in scope for the event and training of new EOC staff. Initial contact to public safety partners and critical infrastructure providers is included in Appendix D.

Media Communications

SCE's public information officers issued 11 messaging documents providing public updates during the activation. These updates are used by all customer-facing company sources including customer service, corporate communications, government, agency representatives, and postings on various social media sources. Communications posted to the SCE website are provided in five additional languages. SCE provided customers and the public with information on the potential PSPS via regular updates on sce.com (specifically https://www.sce.com/safety/wildfire/psps) and via posts on the public-facing online publication, Energized by Edison.

Through SCE's social media channels, including Facebook, Twitter, and Instagram, customers were given safety tips and guidelines for managing PSPS events. During this incident we saw about 2,776 items in our inbound social media queue related to PSPS. This included people sharing news articles, comments, and retweets with comments. Less than ten percent of those warranted a response because most of the time, people were just sharing an article headline, making a rhetorical comment, or engaging in discussions with one another. The social media team is equipped to respond to customer inquiries in Spanish, but there were very few Spanish-language comments about this event.

⁵ Notification reports for Public Safety Partners and local government agencies are maintained in the Everbridge Notification system.

On our outbound channels (Facebook, Instagram and Twitter), PSPS paid-promoted ads in English and Spanish were launched letting customers know how to prepare for emergencies and Public Safety Power Shutoffs, and shared updates on where to find the latest PSPS information. On Facebook, we shared information on preparation, where to find the latest PSPS updates and locations of our Community Crew Vehicles and Resource Centers, with 15 updates (both paid and organic). On Instagram, we posted two updates focused on preparedness and signing up for outage alerts prompting customers to visit the link in our bio to learn more. On Twitter, we shared 28 outbound tweets during this event (paid and organic), including where to find the latest PSPS information, how to sign up for alerts, outage/emergency preparedness tips, safety tips and information about our Community Crew Vehicles (CCVs).

Since early May, SCE has placed radio and digital ads educating customers about PSPS in Spanish, Chinese, Korean, Vietnamese and Tagalog. These ads educate customers about what a PSPS is, what factors cause us to shut off power, how to prepare and urge customers to sign up for outage alerts. The corresponding pages on sce.com (e.g., PSPS, preparedness) are also translated in all these languages.

SCE PIOs also responded to over 132 media requests from television, radio and print media from myriad local news outlets and requests from national news outlets like KNX, KTLA, CBS, NBC, ABC, Univision, Associated Press, Bloomberg News, the New York Times and the L.A. Times.

2. If unable to provide customers with notice at least 2 hours prior to the de-energization event, provide an explanation in its report.

There were no circuits pro-actively de-energized during this event on which customers did not receive at least 2 hours' notice. Eight circuits (Fresno-1, Los Angeles-2, San Bernardino-5) did not receive notification that they were under consideration for PSPS. The updated weather forecast resulted in adding the circuits to the monitoring list without time to provide notifications before the 48-hour window for notifications had elapsed.

3. Summarize the number and nature of complaints received as the result of the deenergization event and include claims that are filed due to de-energization.

As of November 1, SCE received 12 complaints/concerns lodged with Consumer Affairs related to the PSPS event that took place October 21-26, 2019:

Complaint Subject	Number
General Inquiries	4
Inaccuracy of SCE.com Website	1
Complaint of drones in the area	1
Concern about maintenance	1
Looking for an ETA on power restoration	3
Calling for end to PSPS and release of detailed plan related to PSPS	1
Stated they are not receiving advanced notice before PSPS event	1

- One with General Inquiries asking for a call back
- One with General Inquiry worried about medical patient in the home;
- One with General Inquiry having problems signing up for PSPS notifications;
- One with General Inquiry asking why their neighbor two blocks away was with power and they were not;
- Three looking for an ETA for power restoration;
- One regarding the inaccuracy of the SCE.com website
- One complaining of the drones
- One concern about maintenance. If SCE had kept maintenance up, would PSPS be necessary;
- One demanding an end to PSPS and the release of detailed plans related to PSPS (received from local government)
- One stating they are not receiving advanced notice of a PSPS event (received from a water company)

As of the submission date of this report, 40 claims have been processed due to deenergization during this event, and many more claims are still going through the intake process. Of the 40 claims processed for this event, all are for food loss and/or generator reimbursement. The breakdown by city is outlined below:

- Simi Valley 6 claims
- Tehachapi 4 claims
- Camarillo 4 claims
- Canyon Country 13 claims
- Chatsworth 1 claim
- Fontana 6 claims
- San Bernardino 6 claims

Any complaints or claims received after submission of this report will be added to subsequent reports, as they are received and processed.

4. Provide a detailed description of the steps taken to restore power.

Once the elevated fire conditions (high winds and low relative humidity levels) subsided and were not expected to escalate for the next 48 hours, SCE immediately initiated post-patrols on de-energized circuits. As part of the re-energization protocol, circuits were patrolled end-to-end to identify hazards or damage, and confirm it is safe to re-energize. For circuits in areas inaccessible by foot, SCE utilized helicopters to perform these post-patrols. Once

the post-patrols were completed, any damage was repaired, and the circuits were deemed clear of hazards, the circuits were individually re-energized. This protocol is standard for each individual circuit as part of the re-energization process.

5. Identify the address of each community assistance location during a de-energization event, describe the location (in a building, a trailer, etc.), and describe the assistance available at each location, and give the days and hours that it was open.

		Community As	ssistance Locations	
Туре	County	Dates/Times	Address	Services
CCV	Kern	10/24 – 9:00 a.m. to 5:00 p.m. 10/25 – 9:00 a.m. to 4:00 p.m.	Center	Water, snacks, device chargers, PSPS information
CCV	Los Angeles	10/24 – 9:00 a.m. to 5:00 p.m. 10/25 – 9:00 a.m. to 4:00 p.m.	133792 Crown Valley Rd	Water, snacks, device chargers, PSPS information
CCV	San Bernardino	10/24 – 9:00 a.m. to 5:00 p.m. 10/25 – 9:00 a.m. to 4:00 p.m.	•	Water, snacks, device chargers, PSPS information
CCV	ventura	10/24 – 9:00 a.m. to 5:00 p.m. 10/25 – 9:00 a.m. to 4:00 p.m.	_	Water, snacks, device chargers, PSPS information

6. Provide a description of wind-related damage(s) to SCE's overhead equipment in the areas where circuits were pro-actively de-energized.

Circuit	Damage									
Maciel	Broken pole									
Petit	Failed transformer									
Davenport	Crooked pole									
Python	Wire slapped together									
Petit Davenport Python Python	Tarp in line									
Vegetation Related Findings										
Python	Tree on communication line									

Response to Decision (D.) 19-05-042 Requirements

1. Decision criteria leading to de-energization.

SCE meteorologists forecasted FPI and wind speed conditions to exceed PSPS criteria on Wednesday, October 23, with both gusty winds and low relative humidity. Winds speeds were forecasted to reach up to 50 mph, and SCE's FPI for multiple circuits were forecasted to exceed thresholds. The NWS Red Flag Warnings, Fire Weather Watches, High Wind Warnings and Wind Advisories across nine counties, and real-time weather station data provided SCE personnel with specific information about conditions surrounding the circuits in areas under consideration for PSPS. Once the forecasted weather conditions and real-time weather station data indicated that a risk to public safety existed, SCE's PSPS IMT IC initiated de-energization protocols for the affected circuits. A total of 46 circuits and 31,386 customers were affected during this event: 39 circuits and 30,521 customers were proactively de-energized due to PSPS, and seven circuits and 865 customers were interrupted or de-energized unrelated to PSPS but remained de-energized due to weather or fire activity in the area.

2. A copy of all notifications, the timing of notifications, the methods of notifications and who made the notifications (the utility or local public safety partners).

A sample of all notifications, the timing of notifications and the methods of notifications can be found in Appendix C, "Customer Notifications" of this report. SCE was the primary provider of customer notifications. The respective counties shared the primary messaging executed by SCE with public safety partners for situational awareness.

3. An explanation of the circumstances that resulted in failure to communicate a potential pro-active de-energization event, if any.

There were no circuits pro-actively de-energized during this event on which customers did not receive at least 2 hours' notice. Eight circuits (Fresno-1, Los Angeles-2, San Bernardino-5) did not receive notification that they were under consideration for PSPS. The updated weather forecast resulted in adding the circuits to the monitoring list without time to provide notifications before the 48-hour window for notifications had elapsed.

4. A description and evaluation of engagement with local and state public safety partners in providing advanced education and outreach during the de-energization event.

Advanced notification of this Public Safety Power Shutoff event was communicated to all affected counties, CalOES, and the CPUC approximately 72 hours before any forecasted weather was scheduled to impact the SCE service territory. Regular updates were provided

throughout the event using the CalOES PSPS Notification Form, daily situational awareness and coordination calls and individual contact with Public Safety Partners in the affected jurisdictions. SCE appreciates that de-energization poses challenges for our customers and our public safety partners who provide vital services to the communities across the State, and are committed to continuously improving our processes and welcome input from our public safety partners on how we can work together to improve communications, enhance current processes, and minimize the impact of de-energization on them and the services they provide. SCE will continue to collaborate with our state and local public safety partners to streamline the notification process and minimize delays in sharing information.

5. For those customers where positive or affirmative notification was attempted, an accounting of the customers (which tariff and/or access and functional needs population designation), the number of notification attempts made, the timing of attempts, who made the notification attempt (utility or public safety partner) and the number of customers for whom positive notification was achieved.

Customer notification details are documented in Appendix C, "Customer Notifications," and a summary of the notifications is outlined below:

Total Customer Notifications Sent Throughout Event	1,235,219
Total Critical Care Customer Notifications Sent Throughout Event	4,762
Total Medical Baseline Customer Notifications Sent Throughout Event	22,693

A total of 127 critical care customer notifications initially came back as undelivered. In 42 of those instances, SCE succeeded in subsequent notification attempts. Field Service Representatives (FSRs) were dispatched to perform door knocks for the remaining 85 critical care customers with undelivered notifications and were able to successfully contact all 85.

6. A description of how sectionalization, i.e., separating loads within a circuit, was considered and implemented and the extent to which it impacted the size and scope of the de-energization event.

All circuits were in HFRAs and were forecasted to meet or exceed established thresholds. Sectionalizing was considered for all circuits that met the criteria for pro-active deenergization. When the areas of concern included the entire circuit span, the entire circuit was de-energized, which was the case for 24 circuits. In 22 cases, only a portion of the circuit was de-energized to isolate the area of concern and minimize the impact to customers.

7. An explanation of how the utility determined that the benefit of de-energization outweighed potential public safety risks.

Both SCE meteorologists and NWS forecasted Extreme Fire Weather and Santa Ana Wind conditions for portions of Fresno, Inyo, Kern, Los Angeles, Mono, Orange, Riverside, San Bernardino, Santa Barbara, Tulare, and Ventura Counties areas. The NWS Red Flag Warnings issued during this event included language that identified the risk for rapid spread of wildfire and extreme fire behavior that would lead to a threat to life and property if an ignition occurred.

SCE coordinated closely with local fire authorities and emergency management personnel to identify any potential public safety risks associated with de-energization, and none were noted. Based on the extreme fire risk, SCE determined that the benefit of de-energization outweighed potential public safety risks associated with pro-active de-energization. SCE continuously monitored weather forecast models and real-time weather data to quickly identify changes in conditions, including sustained wind speeds, wind gusts, and FPI. SCE evaluated requests for re-energization as we received them, and in one case, found re-energization would not be possible for the Calstate and Club Oaks Circuits in San Bernardino due to high wind conditions in the area.

8. The timeline for power restoration (re-energization), in addition to the steps taken to restore power as required in Resolution ESRB-8.

Once the elevated fire conditions (high winds and low relative humidity levels) subsided and were not expected to escalate for the next 48 hours, SCE immediately initiated reenergization protocols on de-energized circuits. As part of the re-energization protocol, circuits were patrolled end-to-end (post-patrols) to identify hazards or damage, and confirm it was safe to re-energize the circuits. For circuits in areas inaccessible by ground, SCE utilized helicopters to perform these post-patrols. Once the post-patrols were completed, any damage was repaired, and the circuits were deemed to be clear of hazards, the circuits were individually re-energized. This protocol is standard for each individual circuit as part of the re-energization process. By the end of the day Saturday, October 26, 244 customers on five circuits remained without power, and all were restored by 7:02 p.m. on Monday, October 28. As mentioned, 46 circuits were de-energized during this PSPS event. The following is a breakdown of re-energizations by day:

Date	Number of Circuits Re-Energized
Thursday, October 24	8
Friday, October 25	32
Saturday, October 26	1
Sunday, October 27	3
Monday, October 28	2

9. Lessons learned from the de-energization events

During this PSPS de-energization event, SCE received a request from the San Bernardino County Fire Department for re-energization of the Calstate and Club Oaks Circuits in San Bernardino County, which were de-energized at 5:33 a.m. that morning due to fire activity in the area to power additional water pumps to assist firefighting efforts. SCE, working with field crews, meteorologists, and the Incident Commander, determined that public safety concerns still existed due to sustained winds around 43 mph, wind gusts up to 58 mph, and high fire potential index in the area. Based on these real-time observations, it was determined that re-energization of the Calstate and Club Oaks Circuits posed a public safety risk, and the circuits were left de-energized. While SCE was not able to accommodate this request due to weather conditions in the area, SCE continued to coordinate closely with the county. An SCE Fire Management Officer was on scene with the San Bernardino County Fire Department personnel and maintained direct communication about their concerns with water services and water pumping facilities being offline in areas adjacent to the fire used for firefighting operations. SCE's Fire Management Officer confirmed that alternate water sources were available at the time of the request, which fire personnel utilized for their firefighting efforts. SCE remained in direct contact with firefighting authorities throughout the fire to respond quickly to any additional emergent needs. Situations such as the one described above reinforce the necessity for SCE to continue coordination efforts with Public Safety Partners ahead of a PSPS event, and it highlights the need for SCE to engage the telecommunications and water agency providers through groups like the California Utilities Emergency Management Association to identify critical infrastructure locations and incorporate those locations into the SCE REST Service⁶ that is accessed by our Public Safety Partners.

10. Any recommended updates to the guidelines adopted in Resolution ESRB-8 and Decision (D.) 19-05-042

No recommended updates to the guidelines have been identified from this event.

⁶ Representational State Transfer (REST) is a web-based tool that provides either open or password-protected access to information stored in an ArcGIS Online system. The SCE REST is password protected, allowing only preenrolled users access to PSPS-related maps and GIS layers, as well as sensitive, critical information relating to Public Safety Power Shutoff (PSPS) events in our service territory.

Appendix A Period of Concern

Switching Sheaterion		Period of Concern Report 10/21/2019 08:30 Sun Monday Tuesday Wednesday Thursday																																									
Substate Substation County Substation Substatio				_												Tue	$\overline{}$	1					W	/edr		_		F				<u></u>											
VALUE VALU				10/20/19 21:00	10/21/19 0:00	10/21/19 3:00	10/21/19 6:00	10/21/19 9:00	10/21/19 12:00	10/21/19 15:00	10/21/19 18:00	10/21/19 21:00	10/22/19 0:00	10/22/19 3:00	10/22/19 6:00	10/22/19 9:00	10/22/19 12:00	10/22/19 15:00	10/22/19 18:00	10/22/19 21:00	10/23/19 0:00	10/23/19 3:00	10/23/19 6:00	10/23/19 9:00	10/23/19 12:00	10/23/19 15:00	10/23/19 21:00	10/24/19 0:00	10/24/19 3:00	10/24/19 6:00	10/24/19 9:00	10/24/19 12:00	10/24/19 15:00	10/24/19 18:00	10/24/19 21:00	10/25/19 0:00	10/25/19 3:00	10/25/19 6:00	10/25/19 9:00	10/25/19 12:00	10/25/19 15:00	10/25/19 18:00	10/25/19 21:00
VINTUAR FILMADRE Ventura		Substation	County	10/21/19 0:00	10/21/19 3:00	10/21/19 6:00	10/21/19 9:00	10/21/19 12:00	10/21/19 15:00	10/21/15/00	10/21/19 21:00	00:0 61/22/01	10/22/19 3:00	10/22/19 6:00	10/22/19 9:00	10/22/19 12:00	10/22/19 15:00	10/22/19 18:00	10/22/19 21:00	10/23/19 0:00	10/23/19 3:00	10/23/19 6:00	10/23/19 9:00	10/23/19 12:00	10/23/19 15:00	10/23/19 18:00	10/24/19 0:00	10/24/19 3:00	10/24/19 6:00	10/24/19 9:00	10/24/19 12:00	10/24/19 15:00	10/24/19 18:00	10/24/19 21:00	10/25/19 0:00	10/25/19 3:00	10/25/19 6:00	10/25/19 9:00	10/25/19 12:00	10/25/19 15:00	10/25/19 18:00	10/25/19 21:00	10/26/19 0:00
VISTA SHANDIN San Bernardino																															1	1	1	1	1								
VISTO					┖																L				Н	_	\perp	┺	_		1	1	1						1	1	_	_	_
VENTURA FILLAGORE Ventura VE					Н																				Н	+	+	+				_	1		1	1	1	1			-	\dashv	-
VALUE AREVIEW Reverside					H																							t			1	1											
VINCENT SUBMINT VENTURAL FILLMONE VENTURAL FILLMONE VENTURAL FILLMONE VENTURAL FILLMONE VENTURAL FILLMONE VENTURAL FILLMONE VENTA VENTURAL SANADON Sana Bernardino VENTA VENTA SANADON Sana Bernardino DEVESA SANADON SANAD																									П	_	\perp	Т			1	1				\Box					\Box		\Box
VINCENT SOLEMINT Los Angeles VINTURDA FILLADOR Venture VISTA SHANDIN San Bernardino VISTA SHANDIN San Bernardino VISTA ALDRE San Bernardino VISTA ALDRE San Bernardino VISTA CARDITY San Bernardino VINCENT SOLMINT Los Angeles VINCENT San Bernardino Image: Cardity San Bernardino VINCENT SAN Bernardino Image: Cardity San Bernardino VINCENT Browning Image: Cardity San Bernardino VINCENT Browning Image: Cardity San Bernardino VINCENT Browning Rem VALLEY ACEVIEW Riverside VALLEY MALEY Marcity San Bernardino					₩																-				Н	+	+	+	-		1	1	1				-				-		
VISTA SHAMON San Bernardino																												t			_									1			
VISTA ALBEN San Bernardino																												Т			1	1									\Box		\Box
VISTA ALDER San Bernardino DEVERS DANNING Riverside					Н				-												H				Н	+	+	₽	1	1		-		1	1	1	1	1			-	_	-
DEVERS BANNING Newside					H																							t			1	1	1	_	1		_	_					\blacksquare
VINCENT SURANT DA Angeles DEVRESS DYSART PT. Riverside VISTA DEL ROSA San Bernardino DEVRESS DYSART PT. Riverside VISTA DEL ROSA San Bernardino DEVRESS CACACON Riverside VINCENT SURANT	DEVERS	BANNING	Riverside										Ш															Т				1									\Box	\equiv	\exists
VINCENT SOLEMINT Los Angeles					⊢									_							L				Н	_	+	╀	-	1		4	\dashv		1	1	1	1			\dashv	\Box	
DEVERS DYSART P.T. Riverside					Н																Н				Н	+	+	┰	-		-	-	-		-	_				1	\dashv		-
VISTA DEL ROSA San Bernardino	DEVERS	DYSART P.T.	Riverside																													1	1										
DEVERS CABAZON Riverside																									П			Т					1										\Box
VALLEY DEVENUE Riverside					Н									_							Н				Н	+	+	₽		1		1	1	1	1	1	1	1			-	-	-
VALIEY MORRIO Riverside					H																							t				1	1										
EVALEY LAKEVIEW Riverside													Ш															L					1										\Box
DEVERS SUNSITE P.TRIEWESIDE(S-San Bernardino					₽																				Н	+	+	╀				-	1		-		-				-	-	-
VALIEY BUNKER Riverside				rdin	0																							t				1											
VINCENT TER RANC Los Angeles													Ш													1		\perp					1								\Box		\Box
VALEY NESON Riverside					₽																H				Н	+	+	₽	-			_	1			_					-		_
VALLEY NELSON Riverside					H																							t				1	1										
VINCENT LOUCKS P.T. Los Angeles			Riverside																														1										
VINCENT CUMMINGS					Н							_									L				Н		_	+	\vdash			4		1		_					_	_	_
VISTA RANDALL San Bernardino 1 <td></td> <td></td> <td></td> <td></td> <td>Н</td> <td></td> <td>Н</td> <td></td> <td></td> <td></td> <td>Н</td> <td>+</td> <td>+</td> <td>╈</td> <td></td> <td></td> <td>1</td> <td>1</td> <td>+</td> <td></td> <td>-</td> <td>-</td> <td></td> <td></td> <td></td> <td></td> <td>\dashv</td> <td></td> <td>-</td>					Н																Н				Н	+	+	╈			1	1	+		-	-					\dashv		-
VALLEY LESSANDRC Riverside	VISTA	RANDALL																																	1		1						
VINCENT DEL SUR Los Angeles					┖																L				Ш			┺	_	_					1	1	1	1			_	_	_
DEVERS OUTLET P.T. Riverside					Н																				Н	+	+	+				1	1		-						-		-
VENTURA SOMIS Ventura	DEVERS	OUTLET P.T.	Riverside																													1											
RECTOR ALKER BAS Kern					L																L							L				1			\Box							\Box	\perp
VALLEY NELSON Riverside					Н																H				Н			Н			1												
DEVERS BANNING Riverside	VALLEY	NELSON	Riverside		L																							t				1											
VALLEY NELSON Riverside																					L							L				1				_					_	\exists	_
VALLEY ACTON Los Angeles					Н								H								H				Н			+					1				۲						
VALLEY DCEVIEW Riverside	VINCENT	ACTON			L																							İ		1	1	1	1		1	1	1	1		1			
VISTA DEL ROSA San Bernardino 1 1 2 1 <td></td> <td></td> <td>Riverside</td> <td></td> <td>Г</td> <td></td> <td></td> <td></td> <td></td> <td>\Box</td> <td></td> <td>П</td> <td>T</td> <td>T</td> <td>Г</td> <td></td> <td></td> <td></td> <td>1</td> <td>1</td> <td></td> <td></td> <td></td> <td></td> <td></td> <td></td> <td></td> <td>I</td> <td>\Box</td> <td>\Box</td>			Riverside		Г					\Box															П	T	T	Г				1	1								I	\Box	\Box
VISTA SHANDIN San Bernardino 1 <td></td> <td></td> <td></td> <td></td> <td>H</td> <td></td> <td></td> <td></td> <td>-</td> <td></td> <td>H</td> <td></td> <td></td> <td></td> <td></td> <td>+</td> <td></td> <td>Н</td> <td></td> <td>1</td> <td></td> <td>1</td> <td></td> <td>1</td> <td>1</td> <td>1</td> <td>1</td> <td></td> <td></td> <td></td> <td></td> <td></td> <td></td>					H				-												H					+		Н		1		1		1	1	1	1						
VALLEY AHQUITZ P. Riverside 1 1 1 1 2 1 1 1 1 2 1					t																							t						1	1	1	1	1					
VISTA HUSTON San Bernardino 1	VALLEY	AHQUITZ P.	Riverside		Г																						T	Г			1	1	1					1	1				\Box
VISTA BURNT MILL San Bernardino 1<																					H				H			H			1	1											4
VISTA SHANDIN San Bernardino 1 <td></td> <td></td> <td></td> <td></td> <td>H</td> <td></td> <td>t</td> <td></td> <td></td> <td></td> <td>1</td> <td>1</td> <td></td>					H																							t				1	1										
	VISTA	SHANDIN			L																							I	1	1				1	1	1	1	1					
																									H	4	Ŧ	F						1	1	1	1	1					
VINCENT MONOLITH Kern					H																							H			1	1											
VENTURA (CREVETT P.) Ventura																															1												

			1					eri	od	of				epc	ort :	10/2												_										
					$\overline{}$	onda I	- 1		,	,		esda	1	_	_	_		. T	Л.	sday	٦ -			$\overline{}$	hurse	_	_	_			Frid					$\overline{}$	urda	
	0 : 1:			10/21/19 9:00	10/21/19 12:00	10/21/19 15:00	10/21/19 18:00	10/21/19 21:00	00:00 01/22/01	1022/19 3:00	10/22/19 6:00	10/22/19 12:00	10/22/19 15:00	10/22/19 18:00	10/22/19 21:00	10/23/19 0:00	10/23/19 3:00	10/23/10 6:00	10,23/19 9:00	10/23/19 15:00	10/23/19 18:00	10/24/19 0:00	10/24/19 3:00	10/24/19 6:00	10/24/19 9:00	10/24/19 15:00	10/24/19 18:00	10/24/19 21:00	10/25/19 3:00	10/25/19 6:00	10/25/19 9:00	10/25/19 12:00	10/25/19 15:00	10/25/19 18:00	0026719 01:00	10/26/19 3:00	10/26/19 6:00	10/26/19 9:00
Circuit	Switchi ng Center	Substation	County	10/21/19 12:00	10/21/19 15:00	10/21/19 18:00	10/21/19 21:00	10/22/19 0:00	10,02/19 3:00	10,000,000	10/22/19 12:00	10/22/19 15:00	10/22/19 18:00	10/22/19 21:00	10/23/19 0:00	10/23/19 3:00	10/23/19 6:00	10/23/19 12:00	10/23/19 12:00	10/23/19 18:00	10/23/19 21:00	10/24/19 0:00	10/24/19 6:00	10/24/19 9:00	10/24/19 12:00	10/24/19 18:00	10/24/19 21:00	10/25/19 0:00	10/25/19 6:00	10/25/19 9:00	10/25/19 12:00	10/25/19 15:00	10/25/19 18:00	10/25/19 21:00	10/26/19 3:00	10/26/19 6:00	10/26/19 9:00	10/26/19 12:00
ACOSTA	VISTA	RANDALL	San Bernardino					4	_	_			-				_	+	+	+	4	+	_1	1	1	1 1	1	1	1 1	1		_	-	+	+	+	Ш	Н
AMETHYST ANGUS	VISTA VENTURA	ARCHLINE FILLMORE	San Bernardino Ventura				_	+	+	+	+	+	\vdash			\vdash	+	+	+	+	_	+	+		1	•		-	+	+	Н	-	+	+	٠	+	Н	\vdash
AVANTI	VISTA	SHANDIN	San Bernardino				_	т	+	+	_	+	+			-	_	+	+	_	_	т	+	1	+	1	1	1	1 1	1		_	-	_	т	+	Н	П
BADGER	VISTA	SHANDIN	San Bernardino					1					t			Ħ						t	1	1		Т		1	1 1	1					t		П	$\overline{}$
BALCOM	VENTURA	FILLMORE	Ventura					\blacksquare	I	I	I					\Box	I	I	\perp			I	I		1			\Box	I		1	1	\Box	\perp	I	工		\Box
BARRINGTON BENCH	VENTURA VISTA	FILLMORE YUCAIPA	Ventura		l:		-	+	+	+	+	+	+			\vdash	+	+	+	-	-	+	+		1	-		-	+	+	-	4	+	+	+	+	Н	Н.
BLUE CUT	VISTA	BLUE CUT P.T.	Riverside;San Bei San Bernardino	rnard	ino			+	+	+	+	+	\vdash			\vdash	+	+	+	+	_	+	+	\vdash		٠,	1		+	+		-	+	+	٠	+	Н	
BONNEVILLE	VALLEY	LAKEVIEW	Riverside		П		_	т	_	_	_	т	т	П		П	_	_	+	\neg	\neg	т	т	т		1 1	г		т	т	П	\neg	7	_	т	-	П	\neg
BOOTLEGGER	VINCENT	ACTON	Los Angeles																1			1							1	1					T			
BROADCAST	MESA	GOULD	Los Angeles				_	4	+	+	_	\perp	\perp			Н	+	\perp	\perp	\perp	_	+	\perp	\square		\perp		ш	_1	_			4	4	+	_	Ш	\perp
BUCKHORN CALSTATE	VENTURA VISTA	FILLMORE SHANDIN	Ventura San Bernardino				-	+	+	+	+	+	+			+	+	+	+	+++	-	+			•	1	1	1	1	1		-	+	+	+	+	Н	Н
CARMELITA	VISTA	SHANDIN	San Bernardino					1	t	t			t			Ħ			+				1 1	1			Ť	1	1 1	Ħ			1	1	t		П	
CASMALIA	VISTA	ALDER	San Bernardino					1	\perp	\perp	\perp	\perp		Γ	П		\perp	\perp	\perp	\Box	\perp	Т	\perp		1	1 1		1	\perp	1		\perp	\perp	\perp	Т	\perp		\Box
CASTRO CITY OF BANNING #	VENTURA DEVERS	WAKEFIELD BANNING	Ventura Riverside				-	+	-	+	+					+	-	+	+		+	+	+		4			+			Н	-	+	+	+	+		
CLUB OAKS	VISTA	CARDIFF	San Bernardino					+										+	+			+						1	1	1			+	+	+			
CONDOR	VINCENT	BANDUCCI	Kern				\Box	1	1	1							_	I	1		\perp	1		1	1			1				\Box	\Box	\perp	1	\perp		\Box
CUDDEBACK DARTMOUTH	VINCENT	CUMMINGS MAYBERRY	Kern				_	+	+	+	_	+	+			Н	+	+	+		+	+	+			1 1			+	+		-	+	+	+	+	Н	H
DAVENPORT	VINCENT	SOLEMINT	Riverside Los Angeles					+				+						٠	+			٠	+									-	-	+	٠		Н	_
DYSART	DEVERS	DYSART P.T.	Riverside					1	T	T							T	T	T			I				1 1					П		\exists	I	I			
EASTER	VALLEY	NELSON	Riverside					4	4	4	_	-					4	+	+		_	1	+		4	1			_	L		_	_	4	1	+		д
ECHO ENCHANTED	VISTA VENTURA	DEL ROSA ROYAL	San Bernardino Ventura					+	+	+	+	+	+			\vdash	+	+	+	+	+	+	+		1	+		-	4	μ,		_	+	+	+	+	Н	\vdash
ESTABAN	VENTURA	SOMIS	Ventura				_	Ŧ	+	+		т				\Box	_	+	\top	\top		т		1	1	\top		\blacksquare	\top	1	П	_	_	_	т	+	П	П
FINGAL	DEVERS	CABAZON	Riverside					1											Ţ			1				1 1						4		1	1			\Box
GRAPEVINE PEAK	VALLEY	RIDGEVIEW P.T. GRAPEVINE PEAK P.1	Riverside Kern					+					\perp				-	+	+	+		+	+		1				+	\perp			-	+	٠	+	Н	\vdash
GREAT SALT	VALLEY	LAKEVIEW	Riverside		П		_	Ŧ	+	+	+	т	+	П		\top	+	T	$^{+}$	\top	\neg	т	+		_	1		\blacksquare	\top	+	П	_	\top	$^{+}$	т	+	Н	\neg
GUNSITE	DEVERS	GUNSITE P.T.	Riverside;San Bei	rnarc	lino			1											1			1													1			
HARRIER HELICOPTER	VALLEY	BUNKER BUNKER	Riverside				_	4	_	_	_	_	\perp			\perp	-	+	+	\perp	_	+	+	\vdash	_	-1		\perp	+	\perp	Н	_	_	+	+	+	Н	\vdash
HERO	VALLEY	BUNKER	Riverside Riverside				_	т	+	+	+	+	+			-	+	+	+	_	_	т	+	\Box	_	Ħ			+	+	Н	_	_	+	т	+	Н	П
HUCKLEBERRY	VINCENT	RITTER RANCH	Los Angeles																			1				1 1												
HUGHES LAKE JARVIS	VINCENT	DEL SUR DALTON	Los Angeles Los Angeles				_	+	+	+	+	_	\perp			\perp	+	+	+	\perp	_	+	1		_	4		_	+	\perp	Н	_	_	\perp	+	+	Н	\vdash
LA GRANDE	VISTA	ARCHLINE	San Bernardino				_	Ŧ	+	+	+	+	+			\blacksquare	+	۰	+	+++	+	т	_	1	1	+		-	+	+	Н	_	+	+	т	+	Н	П
LAUDA	VALLEY	NELSON	Riverside																							1												
LOCKNER LOPEZ	VALLEY	NELSON SAN FERNANDO	Riverside					4	-	+	_	_	\perp			\perp	-	+	+	+	_	+	+		-	-1		н	+	\perp	Н	_	_	+	+	+	Н	\vdash
LOUCKS	VINCENT	LOUCKS P.T.	Los Angeles Los Angeles				_	+	+	+	+	+	+			\vdash	+	+	+	_	_	+	+					_	+	+	Н	_	_	+	т	+	Н	П
MCKEVETT	VENTURA	MCKEVETT P.T.	Ventura					1											1			1			1									1	1			
METTLER MIDDLE ROAD	VINCENT	CUMMINGS SATICOY	Kern				_	4	+	+	_	_	\vdash			\perp	_	+	+	\perp	_	+	+	\perp	#	11		ш	+	\perp	Н	_	_	+	+	+	Н	\vdash
MORA	VENTURA VISTA	RANDALL	Ventura San Bernardino				_	7	+	+	+	+				-	+	+	+	_	_	т		1	-	1		1	1 1	1		_	+	+	т	+	Н	П
NORTHPARK	VISTA	SHANDIN	San Bernardino					1														1		1	1	1 1	1	1	1 1	1					1			
OAK GLEN OLIVER	VISTA	YUCAIPA ALESSANDRO	Riverside;San Ber Riverside	rnaro	lino		_	4	+	+	_	\perp	\perp			Н	+	\perp	\perp	\perp	_	+	\perp	\sqcup		١,		ш	\perp	\perp	Ш	_	4	4	+	_	Ш	\perp
PETIT	VENTURA	WAKEFIELD	Ventura				-	+	+	+	+	+	+			\vdash	+	+	+	+++	+	+	+	+	-	*		-	+	+	Н	-	+	+	+	+	Н	н
PICK	VINCENT	ACTON	Los Angeles					1										1	1			1													1			
PRONGHORN PYLE	VINCENT VENTURA	DEL SUR WAKEFIELD	Los Angeles				_	4	+	+	\perp	_	\perp		Ш	Н	+	+	\perp	\perp	_	+	\perp	\vdash		11	_	ш	+	\perp	Ш	_	_	+	+	+	Ш	\vdash
RAINBOW	VENTURA	SOMIS	Ventura Ventura				-	+	+	+	+	+	+			Н	+	+	+	+	-	т	+		+	-	Н	-	+	٠	Н	-	+	+	т	+	Н	7
RESORT	VALLEY	NELSON	Riverside					1														1								1					1			
SAND CANYON SANTORINI	VINCENT	SOLEMINT PADUA	Los Angeles				_	4	+	+	+	\perp	\perp			Н	+	+	+	\perp	_	+	+			4	\vdash	ш	+	\perp	Н	_	4	\perp	+	+	Н	\vdash
SAVORY	VALLEY	NELSON	San Bernardino Riverside				+	+	+	+	+	+	+			\vdash	+	+	+	+++	+	+	+		•	1		-	+	+	Н	-	+	+	+	+	Н	H
SHOVEL	VINCENT	ACTON	Los Angeles																			1	_1	1	1	1 1	1	1	1 1	1	1	1	1		1			
SOGGY	VALLEY	LAKEVIEW RIDGEVIEW P.T.	Riverside Riverside				_	4	_	_	_	_	\perp			Ш	_	+	\perp	\perp	_	_	\perp	Ш		1		ш	\perp	\perp	Ш	_	_	_	_	_	Ш	Ы
STORES	DEVERS	OUTLET P.T.	Riverside				-	+	+	+	+	+	+			\vdash	+	+	+	+++	_	т	+	+	-	•		-	+	+	Н	-	+	+	т	+	Н	7
STRATHERN	VENTURA	MOORPARK	Ventura																			1			1													
STUBBY	DEVERS	BANNING	Riverside					1	_	_						П		ſ	Ţ			ſ	F									Ţ	T	T	ſ	\perp	\Box	
SUTT	VISTA	DEL ROSA SHANDIN	San Bernardino San Bernardino		F		-	+	+	+				П				+	+		-	+		1	1	1	1	1		H	Н	-	+	+	+	+	П	
TAHQUITZ	VALLEY	TAHQUITZ P.T.	Riverside					1											t			1	ſ		1					1	1	1			1			
TAIWAN	NGE COL	MODENA	Orange				I	1	Ţ	Ţ	T	T	Е				T	T	T	\Box	T	T	T		T		Г		I	Г		1	I	T	Ţ	I		
TANAGER TETLEY	VINCENT	BANDUCCI HUSTON	Kern San Bernardino				+	+	+	+	+					+	+	+	+		+	+	F	H	1			+	+			-	+	+	+	+		
VARGAS	VISTA	SHANDIN	San Bernardino					+			+							+	$^{+}$			b	1				1	1	1	1			+	+	+			
VERDEMONT	VISTA	CALECTRIC	San Bernardino				I	1	1	1	T	Г	Г	П			I	I	1	\Box		ſ	1	1	1	1 1	1	1	1 1	1		1	I	I	I	I		\Box
VETERANS VIENTO	VINCENT	SAN FERNANDO MONOLITH	Los Angeles Kern				-	+	-	+	-					+	-	+	+		-	+	F					+			H	1	+	+	+	+	Н	
WOBEGONE	VALLEY	LAKEVIEW	Riverside					t	t	t	+		H					t	t			t	t	\vdash		1		+				1	+	+	+	+	H	
ZENDA	RECTOR	LORAINE	Kern				\Box	I	I	I	T	Т		Г			1	Τ	T	\Box		Τ	I	П		1 1			Т		П	\Box	1	1	Τ	I		\Box
ZENUA	HECTUR	LUHAINE	Kern	_	\vdash		_	_	_	_	\perp	_	\perp	\Box	ш	Щ	_	_	\perp	\perp		_	\perp	\perp		П	_	щ	_	_	ш	_	_	_	1	\perp	ш	Ш

								d of	Со	nce		Rep			/22	/20	19	08:																		
						Tues	day	Ŧ	L	F	W	/edne	sday	y	_			_	The	ursda	39			_	_	Fri	day			L			Satur	day	_	
				10/22/19 6:00	10/22/19 9:00		10/22/19 15:00	10/22/19 21:00	10/23/19 0:00	10/23/19 3:00	10/23/19 6:00	10/23/19 9:00	10/23/19 12:00	10/23/19 15:00	10/23/19 18:00	10/23/19 21:00	10/24/19 0:00	10/24/19 3:00	10/24/19 6:00	10/24/19 12:00	10/24/19 15:00	10/24/19 18:00	10/24/19 21:00	10/25/19 0:00	10/25/19 6:00	10/25/19 9:00	10/25/19 12:00	10/25/19 15:00	10/25/19 21:00	10/26/19 0:00	10/26/19 3:00	10/26/19 6:00	10/26/19 9:00	10/26/19 15:00	10/26/19 18:00	10/26/19 21:00
Circuit	Switchi ng Center	Substation	County	10/22/19 9:00	10/22/19 12:00	10/22/19 15:00	10/22/19 18:00	10/23/19 0:00	10/23/19 3:00	10/23/19 6:00	10/23/19 9:00	10/23/19 12:00	10/23/19 15:00	10/23/19 18:00	10/23/19 21:00	10/24/19 0:00	10/24/19 3:00	10/24/19 6:00	10/24/19 9:00	10/24/19 15:00	10/24/19 18:00	10/24/19 21:00	25/19 0	10/25/19 3:00	10/25/19 9:00	10/25/19 12:00	10/25/19 15:00	10/25/19 18:00	10/26/19 0:00	10/26/19 3:00	10/26/19 6:00	10/26/19 9:00	10/26/19 12:00	10/26/19 18:00	10/26/19 21:00	10/27/19 0:00
ACOSTA	VISTA	RANDALL	San Bernardino			\Box	\perp	\perp	L	\perp	\blacksquare	Ш	\perp	\perp	\Box	_	\Box	_		1	1	1	1	1	1 1		П		\perp	Г			\Box	I	工	\Box
AMETHYST ANGUS	VISTA VENTURA	ARCHLINE FILLMORE	San Bernardino			\dashv	+	+	╀	+	╄		+	4	4	4	\dashv	_	4	١.			4	+	+		-		+	₽	⊢		\blacksquare	+	+	\vdash
ANGOS	VENTURA	MOORPARK	Ventura Ventura			-	-	+	н	+	-		+	+	-	-	+	+	-	4	H		-	+	+	۳	_		-	Н				-	+	\blacksquare
ATENTO	NGE COL	VIEJO	Orange; Riverside	Н	Н	\dashv	+	+	╆	+	+		+	\forall	\dashv	+	\dashv	+	+	_		Н	+	+	1			Н	+	t	H	Н	\vdash	+	+	+
AVANTI	VISTA	SHANDIN	San Bernardino						t							T				1	1	1	1	1	1 1					t						П
BADGER	VISTA	SHANDIN	San Bernardino					I	L	oxdot			\perp	\Box	\Box	\Box	\Box	\Box					1	1	1 1					Г			П	I	\perp	
BALCOM	VENTURA	FILLMORE	Ventura					_	1	+			_	4		4	_	_		11							1			-				4	4	
BARRINGTON BAZOOKA	VENTURA VALLEY	FILLMORE BUNKER	Ventura Riverside				_	+	۰	+			+	+	-	-	-	+	-	-	-			_	-		_			۰			\rightarrow	+	+	Н
BENCH	VISTA	YUCAIPA	Riverside;San Ber	naro	lino	-	_	+	т	+	-	$\overline{}$	+	+	-	7	\dashv	+	+	1	•		-	-	+	+		Н	_	Н			$\overline{}$	+	+	\Box
BLUE CUT	VISTA	BLUE CUT P.T.	San Bernardino						t				+			1	1	_		Т		1	1							t						Н
BONANZA	RECTOR	KERNVILLE	Kern						I				\perp	\Box	\Box	╛				1				1									\Box	\perp	工	
BONNEVILLE	VALLEY	LAKEVIEW	Riverside					_	L				1					4		1	1													\perp	\perp	
BOOTLEGGER BOUQUET	VINCENT	ACTON SOLEMINT	Los Angeles				_	+	┺	+	\vdash		+	4	_	4	\rightarrow	_		יי	1		_	_	_				_	₽			\vdash	_	+	ш
CALIENTE	VINCENT	CUMMINGS	Los Angeles Kern			-		+	Н	+	-		+	+	-	-	+	+	-	1			-	-	+	+	_		_	Н			+	+	+	\Box
CALSTATE	VISTA	SHANDIN	San Bernardino						٠				+			1	_		1	Τ.		1	1	1	1 1					H				+		Н
CANEBRAKE	RECTOR	WELDON	Kern			\neg		Т	т	т	т	П	\top	T	╅	7	\neg	T	7		П		П				П	П	\top	Т			\Box	\top	\top	П
CARMELITA	VISTA	SHANDIN	San Bernardino						L				_						1				1	1	1 1											
CASMALIA CASTRO	VISTA VENTURA	ALDER WAKEFIELD	San Bernardino			_	_	_	+	\perp		Ш	_	4	_	4	_	_		41	1	1	1		_				_	┺			\vdash	+	+	Н
CHAWA	VALLEY	PECHANGA	Ventura Riverside;San Die	00		-	_	+	Н	+	+		+	+	-	-	-	+	+	-	1		-	-	+	+		Н	_	Н	-			-	+	\blacksquare
CITY OF BANNING #	DEVERS	BANNING	Riverside	Ť					t	+			\perp			1	_			1										t						П
CLARINET	VINCENT	ELIZABETH LAKE	Los Angeles					I	I				\Box	\Box	\Box	⊐	\Box	\Box					\Box				1						\Box	\perp	工	
CLUB OAKS	VISTA	CARDIFF	San Bernardino					_	╀	╄			4	4	_	4	_	4	_	_		1	1	1	1 1					┡			ш	4	+	
COACHELLA	DEVERS VINCENT	GARNET BANDUCCI	Riverside;San Ber Kern	nard	dino		_	+	+	+	\vdash		+	-	_	4	\rightarrow			-			_	_	+				_	⊢			\vdash	_	+	ш
CUDDEBACK	VINCENT	CUMMINGS	Kern			\dashv	-	+	╀	+	+		+	+	\dashv	+	\dashv	-	٠.	1	1		\dashv	+	+	+		Н	_	₩	\vdash			+	+	+
DAVENPORT	VINCENT	SOLEMINT	Los Angeles			_	-	_	т	+	т	\Box	_	7	\neg	7	_	_		1			_	_	_	1	1	1	-	т			\neg	\pm	-	П
DINELY	VINCENT	CORRECTION	Kern						t							T			-	1	1									T						
DYSART	DEVERS	DYSART P.T.	Riverside					\perp	┸	\perp	\perp	Ш	_	_	_	_	\Box	_	_	1	1			_	\perp								\Box		\perp	П
EASTER ECHO	VALLEY	NELSON DEL ROSA	Riverside				-	-	1				-	4	4	-	-	-	-				-	1	1 1								+	-		\blacksquare
ENCHANTED	VENTURA	ROYAL	San Bernardino Ventura	Н	Н	\dashv	+	+	╁	+	+	+	+	+	\dashv	┥	-	1	1			1		1	1		\vdash	\vdash	+	┢	\vdash	Н	\vdash	+	+	+
ENERGY	VENTURA	CHATSWORTH	Los Angeles; Vent	ura					t							1														t						
ESTABAN	VENTURA	SOMIS	Ventura						Ι						1			1	1																	
FAYE	RECTOR	WELDON	Kern					1	L				_	_[_[_	Ţ	1			\Box		1			Ш					\Box		\perp	\sqcup
FINGAL FROZEN	DEVERS VINCENT	CABAZON TEJON (PGAE)	Riverside Kern				-	+	+			\vdash	+	1	4	-	-	+		-	H		-	-						H				-	+	\blacksquare
GABBERT	VENTURA	MOORPARK	Ventura			\dashv	+	+	╀	+	+	\vdash	+	+	+	+	\dashv	+	+	-	-		\dashv	+	-			Н	+	⊢	\vdash		+	+	+	+
GILMAN	VALLEY	RIDGEVIEW P.T.	Riverside						t				+			1	_	_		1	1									t						Н
GRAPEVINE PEAK		GRAPEVINE PEAK P.1							I				\perp	\Box	\Box	⊐				1			\Box	\Box									\Box	工	工	
GREAT SALT	VALLEY	LAKEVIEW	Riverside					T.	F			П	4	Ţ	4	1	1	4	1	1	1		1	1									П	4	1	
GUNSITE	DEVERS VINCENT	GUNSITE P.T. NORTHWIND	Riverside;San Bei	nard	dino	_	_	+	┺	+	\vdash	\Box	+	_	_	4	\rightarrow	+	+	-	-		_	_	+				_	⊢	\vdash		\perp	+	+	Н
HARRIER	VALLEY	BUNKER	Kern Riverside						Н				+	+	+	1	-	-		1	1		-	-						Н				-		\Box
HELICOPTER	VALLEY	BUNKER	Riverside						t						1	1					1									t						\Box
HERO	VALLEY	BUNKER	Riverside					Ι	Г				I	J	J	╛	J	\Box	Ι	Τ	1		┚	\Box	Ι					Г				\perp	I	
HUCKLEBERRY	VINCENT	RITTER RANCH	Los Angeles				T	T	F	T.		П	T	Ţ	Į	Į	1	T		1	1		1	T									П	4	1	
HUGHES LAKE JARVIS	VINCENT	DEL SUR DALTON	Los Angeles						H				_	4	\downarrow	4	1	-		1			Ų.						_	\vdash			\perp	\perp	+	\sqcup
KINSEY	VINCENT	GORMAN	Los Angeles Los Angeles				-	+	Н			\vdash	+	+	+	-	-	+			1			4					-	Н				+	+	\blacksquare
ININOLI	* HACEIAL	COLLUMN	cos milgeles	\vdash	_	_	-	_	-	-	-	\vdash	+	\rightarrow	-	_	_	_	_	_		_	_	_	_	_	\vdash	\vdash	-	-	-	\vdash	\rightarrow	+	-	\vdash

SCE PSPS Post Event Report October 21 to October 26, 2019

LA GRANDE	VISTA	ARCHLINE	San Bernardino										4 4 -				1 1	4			_				
LAUDA	VALLEY	NELSON	San bernardino Riverside	-	-	+	+	+	+		\vdash	_					4 4	_	+	+	+	+	-	-	+
						-	_	+	-	_	-	-		-	-	-	_	_	-	-	-	+	_	_	
LOCKNER	VALLEY	NELSON	Riverside	\perp	\vdash	_	+	+	-		\vdash				•				-	+	-	+	-	_	\vdash
LOPEZ	VINCENT	SANFERNANDO	Los Angeles	-	\perp	_	+	+	\perp	_	\vdash	lacksquare	1 1		\perp		1 1	_	_	+	_	\vdash	\perp	_	\vdash
LOUCKS	VINCENT	LOUCKS P.T.	Los Angeles			_	\perp	\bot			\perp	\rightarrow					\bot		_	\perp	_	\perp			
MAMBA	VINCENT	NORTH OAKS	Los Angeles		\perp	\perp	\perp	\perp	\perp		ш	\perp				ш	\perp	1	1	\perp	_	ш			\perp
MCKEVETT	VENTURA	MCKEVETT P.T.	Ventura					\perp					1 1							\perp	┸	Ш			
METTLER	VINCENT	CUMMINGS	Kern											1	1										
MIDDLE ROAD	VENTURA	SATICOY	Ventura											1											
MORA	VISTA	RANDALL	San Bernardino											1	1 1	1	1 1	1							
NAPA	VALLEY	VALLEY	Riverside												1						Т	П			
NAPOLEON	VISTA	MARASCHINO	Riverside												1						Т				
NATIONS	VALLEY	VALLEY	Riverside			\top		\top			П				1	\Box				\top	┰	П			
NORTHPARK	VISTA	SHANDIN	San Bernardino											1	1 1	1	1 1	1							
OAK GLEN	VISTA	YUCAIPA	Riverside: San Berna	dino	\Box	\top	\top	\top	$\neg \neg$		\top	\top		1						\top	\top	\vdash	\neg		
OLIVER	VALLEY	ALESSANDRO	Riverside											1	1						1				
PETIT	VENTURA	WAKEFIELD	Ventura											1							т				
POPPET FLATS	DEVERS	CABAZON	Riverside																		+				
PURCHASE	DEVERS	OUTLET P.T.	Riverside			\top				-							\top	\top		+	+				
PYLE	VENTURA	WAKEFIELD	Ventura																		+				
PYTHON	VINCENT	NORTHOAKS	Los Angeles																		+				
RAINBOW	VENTURA	SOMIS	Ventura											1							_				
BANKIN	RECTOR	WALKER BASIN	Kern	-	-	_	-	$\overline{}$	$\overline{}$	_	-	-		1	-	_	$\overline{}$	$\overline{}$	_	$\overline{}$	_	$\overline{}$	$\overline{}$	_	-
RED BOX	MESA	RED BOX P.T.	Los Angeles				+	+		_		+				1	\rightarrow				+	\vdash			
REJADA	VENTURA	ROYAL	Ventura		_	_	_	$\overline{}$	$\overline{}$	_		_				_	$\overline{}$	_	_	_	-	$\overline{}$	_	_	-
RESORT	VALLEY	NELSON	Riverside	+	\vdash	+	+	+	-		\vdash	+			+	1	_	1 1	-	+	+	+		-	
SADDLEBACK	DEVERS	BANNING	Riverside				_	+				+			1	_		•			+				
SAND CANYON	VINCENT	SOLEMINT	Los Angeles	_	-	_	-	$\overline{}$	$\overline{}$	_	_	-		1	•	_	$\overline{}$		1	$\overline{}$	_	$\overline{}$	$\overline{}$	_	-
	IIRA LOM	PADUA	San Bernardino				+	+				+		1	1	1	+				+	+			
SAVORY	VALLEY	NELSON	Riverside	+	-	+	+	+			\vdash	+		1	1	_	+		-	+	+	+		_	
SEYMOUR		SANTA ANA RIVER 1		_	_	_	_	+	-		-	+			•		1 1	_	_	-	-	-		_	-
SHOVEL	VINCENT	ACTON	Los Angeles			_	+	+				-	1	1	1 1	1	111	1 1	1		+				
SOGGY	VALLEY	LAKEVIEW	Riverside	_	_	_	_	-	_	_	-	-		-		_	_	-	_	-	-	-		_	
SONOMA	VALLEY	VALLEY	Riverside				_	+													-				
STEEL	VALLEY	RIDGEVIEW P.T.	Riverside	-	-	_	_	_	_	_	-	-		-			_	_	_	+	-	+++		_	
STRATHERN	VENTURA	MOORPARK	Ventura	+	\vdash	+	+	++	+	+	+	+	1			+	+	+	+	+	+	+	+	+	+
STUBBY	DEVERS	BANNING	Riverside		\vdash		+	+			\vdash				1			+			+				
SUTT	VISTA	DEL ROSA	San Bernardino				+	+					+				1 1	1			+	+			
SWEETWATER	VISTA	SHANDIN	San Bernardino				+	+					+		1 1	-	1 1				+				
TAHQUITZ	VALLEY	TAHQUITZ P.T.	San bernardino Riverside				+	+				+		1	-			1 1	1	+	+	+			
	NGE COL	MODENA	Orange		\vdash		+	+			\vdash	+		-		\vdash			-	+	+	\vdash			
TANAGER	VINCENT	BANDUCCI			\vdash	+	+	+	+	_	\vdash	+				+	+	+	_	+	+	+		_	
TETLEY	VISTA	HUSTON	Kern					+				-									+				
THACHER	VENTURA		San Bernardino Ventura	_	\vdash	_	+	\perp	\perp	_	\vdash	\rightarrow			\perp	\vdash	\perp	\perp	_	\perp	+	\perp	\perp	\perp	\vdash
	VENTURA	OJAI FILLMORE			\vdash		+	+			\vdash	+				+	+	+	-	+	+	+			
			Ventura San Bernardino		\vdash	-	+	+		_	\vdash	\rightarrow				\vdash			-	\perp	+	\vdash		\perp	
TWIN PEAKS VARGAS	VISTA	BURNT MILL SHANDIN					+	+												+	+	+			
			San Bernardino		\vdash		+	+	\perp	_	\vdash	\rightarrow	_				1 1		_	\perp	_	\perp		_	
VERDEMONT	VISTA	CALECTRIC	San Bernardino		\vdash		+	+			\vdash				1 1		1 1	1		+	+	+			
VETERANS	VINCENT	SANFERNANDO	Los Angeles	\vdash	\vdash	+	+	++	+	+	\vdash	+		2		\vdash			+	+	+	+	+	+	++
VIENTO	VINCENT	MONOLITH	Kern		\vdash	-	+	+	\perp	_	\vdash	\rightarrow		2		\vdash		\perp	_	\perp	+	\vdash		_	
VILSON CREEK	VISTA	YUCAIPA	San Bernardino				+	+												+	+	+			
WOBEGONE	VALLEY	LAKEVIEW	Riverside		\vdash	-	\perp	+	\perp	_	\vdash	\perp				-	\perp	\perp	_	\perp	+	\vdash		_	\perp
ZENDA	RECTOR	LORAINE	Kern								\perp										_				

						Pe	erio	d of	Со	nce	rn l	Rep	ort	10	/22	/20	19	17::	15																	\neg
				Tue:	sday				Ines							hurs							Frida	ıy					Sat	urda	y			Su	unda	y
				10/22/19 15:00	T	10/23/19 0:00	10/23/19 3:00	10/23/19 9:00		Τ,	10/23/19 18:00	10/23/19 21:00	10/24/19 0:00	10/24/19 3:00	10/24/19 6:00	Т	10/24/19	10/24/19 15:00	10/24/19 18:00	10/25/19 0:00	10/25/19 3:00	П	10/25/19 9:00	10/25/19	10/25/19 18:00	10/25/19 21:00	10/26/19 0:00	10/26/19 3:00	10/26/19 9:00		10/26/19 15:00	10/26/19 18:00	10/26/19 21:00	10/27/19 0:00	Т	7/20/19
Circuit	Switchi ng Center	Substation	County	10/22/19 18:00	10/23/19 0:00	10/23/19 3:00	10/23/19 6:00	10/23/19 9:00	10/23/19 15:00	10/23/19 18:00	10/23/19 21:00	10/24/19 0:00	10/24/19 3:00	10/24/19 6:00	10/24/19 9:00	10/24/19 12:00	10/24/19 15:00	10/24/19 18:00	10/24/19 21:00	1 6	10/25/19 6:00	10/25/19 9:00	10/25/19 12:00	10/25/19 18:00	10/25/19 21:00	10/26/19 0:00	10/26/19 3:00	10/26/19 6:00	10/26/19 9:00	10/26/19 15:00	10/26/19 18:00	10/26/19 21:00	10/27/19 0:00	10/27/19 3:00	7/20/19 21:00	7/21/19 0:00
ACOSTA	VISTA	RANDALL	San Bernardin		\perp	Ш	_		\perp	\perp					1	1	1	1	1 1	1 1	1	1	_	\perp				_	\perp				_		I	П
AMETHYST	VISTA	ARCHLINE	San Bernardin	0		ш	_	_	+	_								1	_	_		Ш			_			_	_				_	4	4	
ANGUS	VENTURA	FILLMORE	Ventura	\perp	\perp	ш	_	_	\perp	\perp			Ш		_	1	1	1	\perp	┸	_			1	\perp	Ш	ш	_		\perp	Ш		_	\perp	丄	ш
ANTON	VENTURA	MOORPARK	Ventura				4									4	+	-					4	-				-					-	+	+	+
ARABIA AVANTI	NGE COL	MODENA SHANDIN	Orange				_	_	\perp				Н		_	4					-		+	+	+		\vdash	-	_		Н		4	+	+	\vdash
BADGER	VISTA	SHANDIN	San Bernardin San Bernardin				-	-							+	-	4	+	1		H		+	+			\vdash	-	-		Н		-	-	-	+
BALCOM	VENTURA	FILLMORE	Ventura	1	+	Н	_	_	+	+			Н		-	1	1	÷	+	Ψ.	۳	-					\vdash	-	-				-	_	+	+
BARRINGTON	VENTURA	FILLMORE	Ventura		-	Н	-	_	+	-			Н			+	÷	÷	_	+		Н			-		$\overline{}$	-	_	Н	Н		7	_	+	+
BLUE CUT	VISTA	BLUE CUT P.T.	San Bernardin	0												_	÷	Ť	1														_	_	+	+
BONNEVILLE	VALLEY	LAKEVIEW	Riverside	Ť	_	Н	7	_	+	т			Н	\neg	_	_	1	Ť		+		Н	_	+	_	Н	т	_	_	т	Н		7	-	+	\Box
BOOTLEGGER	VINCENT	ACTON	Los Angeles													1	1	1																\perp	+	\blacksquare
BOUQUET	VINCENT	SOLEMINT	Los Angeles	\vdash	\top	П	\neg	\top	\top	\top	Т		П				1	1	\top	т	Т		1		\top	П	П	\top	\top	т	П		7	-	\top	П
BROADCAST	MESA	GOULD	Los Angeles														Т				1															
BUCKHORN	VENTURA	FILLMORE	Ventura	П	\top	П	\neg		\top	Т			П			1	1	T		Т		П	\neg	T			П	\neg	\top	Т	П	П	7	\top	Т	П
CALIENTE	VINCENT	CUMMINGS	Kern															1																		
CALSTATE	VISTA	SHANDIN	San Bernardin	0									7	1	1			1	1 1	1 1	1	1												\Box	\perp	\Box
CARMELITA	VISTA	SHANDIN	San Bernardin										7	1	1			1	1 1	1 1	1	1														
CASMALIA	VISTA	ALDER	San Bernardin	•	_	ш	_		\perp	┖			Ш		_	1	1	1		1 1	1	1	_	_			Ш	_	\perp	┖	Ш		4	\perp	\perp	ш
CASTRO	VENTURA	WAKEFIELD	Ventura			ш	_	_	4							1	1	4	\perp	_		Ш	_	_				_	_				_	4	4	
CITY OF BANNING #	DEVERS	BANNING	Riverside	Щ	_	ш	_	_	_	_			Ш			_	1	_			_		_	_	\perp	Ш	ш	_	\perp	_	Ш		4		_	ш
CLUBOAKS	VISTA	CARDIFF	San Bernardin			Н	_	_	+	-					1	_			1 1	1 1	1	-	_	+	-			-	+				_	+	+	\blacksquare
COACHELLA	DEVERS	GARNET BANDUCCI	Riverside;San	Bernai	dino	Н	_	_	+	\perp			Н		-	_	4	-		_		\Box	_	_	+		\vdash	-	_				_	+	+	\vdash
CONDOR CRAM	VINCENT	HIGHLAND	Kern San Bernardin		-	Н	-	-	+	-			Н			-	+	+	_	٠,	-		-	-	+		-	-	+				-	-	+	+
CUDDEBACK	VINCENT	CUMMINGS	San bernardin Kern	<u> </u>	+	Н	_	_	+	+			Н			4	4	4	_	-	۳		_	+	-		\vdash	-	_				-	+	+	\vdash
DARTMOUTH	VALLEY	MAYBERRY	Riverside		-	Н	-	-	+	+			Н		_	÷	+	•	-	+		Н	-	-	-		-	-	+	-			-	-	+	+
DAVENPORT	VINCENT	SOLEMINT	Los Angeles		+	Н			+				Н			-	1	1		+			1	1									-	+	+	+
DINELY	VINCENT	CORRECTION	Kern		_	Н	_	_	_	_			Н		_	_	Ť	Ť	_	+						Н	-	_	_	_			7	-	+	\blacksquare
DYSART	DEVERS	DYSART P.T.	Riverside														Ť	1															_		+	\Box
EASTER	VALLEY	NELSON	Riverside	\vdash	\top	П	\neg	\top	\top	\top	Т		П		T	_	1	1	\top	т	Т	П	\neg	\top	\top	П	П	\top	\top	т	П		7	-	\top	П
ECHO	VISTA	DEL ROSA	San Bernardin	0											1		Т		1 1	1 1	1	1														\Box
ENCHANTED	VENTURA	ROYAL	Ventura			П										1	T					1						Т							\top	П
ESTABAN	VENTURA	SOMIS	Ventura												1	1				1 1	1	1	1													
FINGAL	DEVERS	CABAZON	Riverside						\perp								1	1		1								\perp						\perp	\perp	П
FROZEN	VINCENT	TEJON (PGAE)	Kern			Ш	_		\perp	\perp							1	1	\perp									4					_		4	
GILMAN	VALLEY	RIDGEVIEW P.T.	Riverside	ш		ш	_		\perp	┺			Ш			_	_	1		_		Ш	_		\perp		ш	_	\perp	\perp	Ш		_		\bot	ш
GRAPEVINE PEAK		SRAPEVINE PEAK P.1	Kern														4	1										1					_	4	1	\blacksquare
GREAT SALT	VALLEY	LAKEVIEW	Riverside	\perp		Ш	_	_	\perp			Ш	Ш		_		4	1	_	\bot		ш	4	\perp	\perp		Ш	4	\perp		Ш		4	\bot	\perp	\sqcup
GUNSITE	DEVERS	GUNSITE P.T.	Riverside;San I	Bernai	dino		4		+								4	4	-	-			-	-				-					-	+	+	+
HARRIER	VALLEY	BUNKER	Riverside	\vdash			_	_	\perp				Н		_	\rightarrow	-	4	-	+		\vdash	+	\perp	+		\vdash	-	_		Н		4	+	+	\vdash
HERO HUCKLEBERRY	VALLEY	BUNKER RITTER RANCH	Riverside		+		-	-	+								-	4	-	-		\vdash	-	+			\vdash	-	-				-	-	-	-
HUCKLEBERRY HUGHES LAKE	VINCENT	DEL SUR	Los Angeles		+		-		+				Н		_		+	+	+	+		\vdash	+	+	+		Н	+	-		Н		-	+	+	\vdash
HUGHESTAKE	MINCENT	DEL SUR	Los Angeles																																┸	

SCE PSPS Post Event Report October 21 to October 26, 2019

JARVIS	MESA	DALTON	Los Angeles
KIRBY	VALLEY	NELSON	Riverside
LA GRANDE	VISTA	ARCHLINE	San Bernardino
LAUDA	VALLEY	NELSON	Riverside 1
LOCKNER	VALLEY	NELSON	Riverside 1 1 1 1 1 1 1 1 1 1 1 1 1 1 1 1 1 1 1
LOPEZ	VINCENT	SANFERNANDO	Los Angeles
LOUCKS	VINCENT	LOUCKS P.T.	Los Angeles
	VENTURA	MCKEVETT P.T.	Los nigeles Ventura
METTLER	VINCENT	CUMMINGS	Vendus Kern
	VENTURA	SATICOY	Ventura
MORA	VISTA	RANDALL	San Bernardino
NAPA	VALLEY	VALLEY	Garage Financial Control of the Cont
NAPOLEON	VISTA	MARASCHINO	Riverside
NATIONS	VALLEY	VALLEY	Riverside
NORTHPARK	VISTA	SHANDIN	San Bernardino 1 1 1 1 1 1 1 1 1 1 1 1 1 1 1 1 1 1 1
OLIVER	VALLEY	ALESSANDRO	Gardenada 1 1 1
	VENTURA	WAKEFIELD	Inversione Ventura
POPPET FLATS	DEVERS	CABAZON	Ventural Riverside
PRONGHORN	VINCENT	DEL SUR	Los Angeles
PURCHASE	DEVERS	OUTLET P.T.	Riverside 1
	VENTURA	WAKEFIELD	/ Wentura
	VENTURA	SOMIS	Ventura
RANKIN	RECTOR	WALKER BASIN	Vendua Kern 111
RED BOX	MESA	RED BOX P.T.	Ices Angeles 11 1
	VENTURA	ROYAL	Los migrees Ventura
RESORT	VALLEY	NELSON	Vertoria Fliverside
	NGE COL	ONEILL	Orange
SADDLEBACK	DEVERS	BANNING	Corange Riverside
	VINCENT	SOLEMINT	niverside Los Angeles
	/IRA LOM	PADUA	Los migeres San Bernardino
SAVORY	VALLEY	NELSON	Garden adultio
SAVPIT	VISTA	ARROWHEAD	Tarversore San Bernardino
SEYMOUR		SANTA ANA RIVER 1	
SHOVEL	VINCENT	ACTON	
SOGGY	VALLEY	LAKEVIEW	Los nigeles Riverside
STEEL	VALLEY	RIDGEVIEW P.T.	Riverside 1 1 1
	VENTURA	MOORPARK	1 Wentura
STUBBY	DEVERS	BANNING	Vendus Riverside
SUTT	VISTA	DELROSA	San Bernardino
SWEETWATER	VISTA	SHANDIN	San Dernardino 1 1 1 1 1 1 1 1 1 1 1 1 1 1 1 1 1 1 1
TAHQUITZ	VALLEY	TAHQUITZ P.T.	Surfered 1 1 1 1 1 1 1 1 1 1 1 1 1 1 1 1 1 1 1
	NGE COL	MODENA	Orange
TANAGER	VINCENT	BANDUCCI	Kern 1 1 1 1 1 1 1 1 1 1 1 1 1 1 1 1 1 1 1
TEJON	VINCENT	NEENACH	Kern/Los Angeles
TETLEY	VISTA	HUSTON	San Bernardino
	VENTURA	FILLMORE	Ventura
TWINPEAKS	VISTA	BURNT MILL	San Bernardino
VARGAS	VISTA	SHANDIN	San Bernardino
VERDEMONT	VISTA	CALECTRIC	San Dernardino 1 1 1 1 1 1 1 1 1 1 1 1 1 1 1 1 1 1 1
VETERANS	VINCENT	SANFERNANDO	Los Angeles
VIENTO	VINCENT	MONOLITH	Kern 2 1 2 1 1 1 1 1 1 1 1 1 1 1 1 1 1 1 1
WOBEGONE	VALLEY	LAKEVIEW	Riverside
	VENTURA	SANTA SUSANA	Inversione Ventura
ZENDA	RECTOR	LORAINE	Kern

					-	erio	d of	Co	nce	ern R	epo	ort	10/	23/2	019	07	:00																	
						ednes						ırsd			Ţ	Ţ		Fric	day				Ţ	Sat	urda	y ,	Ţ				Sunc	lay		
				ģ	10/	<u> </u>	100	į	10/	100	į	10%	į	10,5	100	1 9	į į	100	<u> </u>	100	10%	10/	<u> </u>	į	10%	100	į	į į	ģ	100	ģ	<u> </u>	10%	200
				0/23/19 6:00	0/23/19 9:00	10/23/19 15:00	10/23/19	10/23/19 21:00	0/24/19	10/24/19 3:00	10/24/19 9:00	10/24/19	10/24/19 15:00	10/24/19 18:00	10/24/19 21:00	25/4	10/25/19 6:00 10/25/19 3:00	10/25/19	10/25/19 15:00	10/25/19	25/19	10/26/19	10/26/19 3:00	10/26/19 9:00	10/26/19	10/26/19 15:00	10/26/19	10/27/19 0:00	0/27/19 3:00	0/27/19 6:00	10/27/19	10/27/19 15:00 10/27/19 12:00	10/27/19 18:00	27/19
				96:0	9:6	12:00	18:00	21:	9 0:00	9 3:0	999	12:00	5	18	21:00		9 6:00	99:00	12	18:00	2	9 0:00	930	99	12:00	5	18:00	9 0 0	930	9.6:0	99:00	15:00	8	21:00
	C. h. Li.	Substation	C	ŏ	ŏ	_	8	8	ö	0 0	-	+-	_	-	8 8	5 8	5 8		_	_	:00	ŏ	5 6	5 8	8	-	8 8	8 8	ă	ŏ	ŏ	8 8	8	8
	Switching Center	Substation	County	ģ	10/2	10/23/19 18:00	10%	ģ	10/2	10,5	10/24/19	10/24/19	10/24/19 18:00	10/24/19 21:00	ġ ş	3 3	g g	10/25/19	10/25/19	25	10%	10%	<u> </u>	įį	10%	10/26/19 18:00	200	ġġ	į	5	102	<u> </u>	10%	5
Circuit				23/1	23/18	10/23/19	3/18	24/1	24/19	10/24/19 6:	24/18	4778	4	24/18	25/19	25/1	25/1	25/18	25/19	25/18	26/19	26/1	26/1	8/18	10/26/19	8/18	8/18	27/1	27/1	27/1	27/18	10/27/19	27/18	28/19
				10/23/19 9:00	10/23/19 12:00	15:00	10/23/19 21:00	10/24/19 0:00	ω	10/24/19 6:00	0 1 2	16:00	8	21:	0 6	9 9	10/25/19 9:00	12:00	10/25/19 18:00	10/25/19 21:00	0	10/26/19 3:00	10/26/19 6:00	10/26/19 12:00	15:00	8	10/26/19 21:00	10/27/19 3:00	10/27/19 6:00	10/27/19 9:00	10/27/19 12:00	15:00	10/27/19 21:00	0:0
ABACUS	VISTA	HIGHLAND	San Bernardino	ŏ	8	8 8	8	ŏ	:00	0 0	3 8	8	8	8	8 8	5 8	8 8	8	8 8	8	:00	ŏ	8 8	8	8	8	8 3	8 8	8	ŏ	8	8 8	8	ŏ
ACOSTA	VISTA	RANDALL	San Bernardino								1 1	1	1	Ť	1	1	1 1																Н	
AMETHYST ANACONDA	VISTA	ARCHLINE	San Bernardino				_			1	1 1		\perp	1	_		1			\perp			_	_		\Box	4	_			\Box	1	1	1
ANGUS	VINCENT VENTURA	NORTH OAKS FILLMORE	Los Angeles Ventura				-		Н	-	1	2	1	Н	+	+			1	٠		Н	+	+	Н	Н	+	+	Н		Н	_	Н	-
ANTON	VENTURA	MOORPARK	Ventura									1			1	1											#							
APPLETON ARABIA	VENTURA DRANGE COUNTY	ROYAL MODENA	Ventura Orange				\perp			-	-	H	+	Н	-	+	1	Н		+		Н	+	+		\vdash	+	+	\vdash		\vdash			1
ARLENE	VINCENT	SOLEMINT	Los Angeles				+		П			1		П	т	+	_	П		+		П	_	_	т	П	\top	+			П	_		
	DRANGE COUNT	VIEJO	Orange; Riversid	e							1				1		1 1														\Box		1	1
ATLANTA ATMORE	DRANGE COUNTY VENTURA	LAS LOMAS WAKEFIELD	Orange Ventura									H		Н	+	+				+		\vdash				\vdash	+	+			\vdash		Н	÷
AVANTI	VISTA	SHANDIN	San Bernardino									Ι	1	1	1	1	1 1		\equiv				_			\Box	コ	\perp			\Box	\equiv		
BADGER BALCOM	VISTA VENTURA	SHANDIN FILLMORE	San Bernardino												1	1	1 1			F						H	#		F		H			\blacksquare
BARRINGTON	VENTURA	FILLMORE	Ventura Ventura										1			+															\vdash			\Box
BEAR VALLEY	VISTA	ZANJA	San Bernardino				Г				1	Ť		П	I	I	1		1	Г				Г		◻	\equiv	Т	Г		珥	I		
BIG ROCK BLUE CUT	VENTURA VISTA	CHATSWORTH BLUE CUT P.T.	Los Angeles; Ve San Bernardino	ntura	3		F	F			H	F	1		-	4				F	H	H			H	\Box	+		F	H	+	+		
BONNEVILLE	VALLEY	LAKEVIEW	Riverside										1			t																		
BOOTLEGGER BOUQUET	VINCENT	ACTON	Los Angeles				\perp				1	1	1			1	1 1	1	1				_	\perp		\Box	\equiv	\perp			\Box	\perp		
BRAND	VINCENT VENTURA	SOLEMINT SANTA SUSANA	Los Angeles Ventura				+		Н		-	۳	-	Н	+	+		Н		+	Н	Н	+	+		Н	+	+	+		Н	_	H	1
BROADCAST	MESA	GOULD	Los Angeles													1	1 1																	
BUCKHORN BURLESON	VENTURA VENTURA	FILLMORE ROYAL	Ventura Ventura			_			Ш		-	+1	-	Н	+	+				\perp				+		\vdash	+	_			\vdash	_	Н	Ц
CAESAR	VINCENT	HASKELL	Los Angeles				+		Н	_	+			Н	+	$^{+}$		Н		+	П	П	+	+	т	П	+	+			П		Н	П
CALIENTE	VINCENT	CUMMINGS	Kern									1			1												#	1			\Box			
CALSTATE CAMP	VISTA RECTOR	SHANDIN KERN RIVER 1	San Bernardino Kern				\vdash			1	4	H	+	-	4	4	111			+		Н	+	+		\vdash	+	+	\vdash		\vdash		Н	
CANET	VENTURA	CASITAS	Ventura									Ι		П	1	I							_				工	I			◻	工	1	1
CARLET CARMELITA	MIRA LOMA VISTA	SAN DIMAS SHANDIN	Los Angeles San Bernardino							1	-	+	+	1		+	1 1			+				+		Н	+	+	-		Н		Ш	Н
CASMALIA	VISTA	ALDER	San Bernardino								1	1	1	Н	it.	+	1 1			+		Н		+		H	+	+			\vdash		Н	
CASSIDY	VENTURA	SANTA SUSANA	Ventura				\blacksquare				I				1	I	\blacksquare		\perp				_	\blacksquare		\Box	_	I			Ⅱ	\blacksquare		1
CASTRO CHARIOT	VENTURA VINCENT	WAKEFIELD HASKELL	Ventura Los Angeles			-	+	Н	Н	-	+	Н	-	Н	+	+	_	Н	_	+		Н	+	+	Н	Н	+	+	\vdash		\vdash	-	H	Н
CHAWA	VALLEY	PECHANGA	Riverside;San D	ego																													1	
CHOLLA CITY OF BANNING #	DEVERS DEVERS	MESCALERO P.T. BANNING	San Bernardino Riverside				-		Ш		+		-	Н	+	+		Н		\perp			_	+		\vdash	+	_			\vdash		1	Н
CLARINET	VINCENT	ELIZABETHLAKE	Los Angeles				_	Н	П	_	_	г	т		+	$^{+}$			1	+	П	П	_	_	т	П	\pm	_			П	_	П	П
CLUBOAKS	VISTA	CARDIFF	San Bernardino								1		_1	1	1	1	1 1									\Box	_	\blacksquare			\Box			
COACHELLA COBRA	DEVERS VINCENT	GARNET NORTH OAKS	Riverside; San B Los Angeles	erna	rdin	-						F		Н	+	+				+		Н					+						Н	1
COLLINS	VENTURA	MOORPARK	Ventura								\perp	Ι		П	1	I							_	I		\Box	コ	I			\Box			1
CONCEPCION	VENTURA VINCENT	GAVIOTA BANDUCCI	Santa Barbara Kern			-	+		Н		٠,	H	+	Н	4	+		Н	_	1	1	Н	+	+		Н	+	+			\vdash	-	2	2
CONINE	VISTA	YUCAIPA	Riverside; San B	erna	rdin	-					т			Н	Ť	1										\blacksquare	+				\blacksquare		-	1
COPPERHEAD	VINCENT	NORTH OAKS	Los Angeles				\blacksquare				I	Τ	\blacksquare	П	1	I				\blacksquare			_	I		\Box	\equiv	I			\Box	\perp		1
COTTONMOUTH CRAM	VINCENT	NORTH OAKS HIGHLAND	Los Angeles San Bernardino				-		Н	-	+	۰	+	1	1	+	1 1			+		Н	-	+		Н	+	+			Н		Н	_
CRESCENTA	MESA	GOULD	Los Angeles								1				T	T																		1
CROSBY CUDDEBACK	MESA VINCENT	FAIR OAKS CUMMINGS	Los Angeles Kern				+			-			٠,	Н	+	+	_1			+		Н	+	+		\vdash	+	+				1 1	Н	\vdash
DARTMOUTH	VALLEY	MAYBERRY	Riverside	Н			-		П	_	_	Т	т		1	1		П		+	П	П	+	_	т	П	\top	┰			П		Н	П
DAVENPORT DE MILLE	VINCENT	SOLEMINT KAGLE CANYON PIT	Los Angeles								1	1		П	Ŧ	7	1	1	1 1							П	4	Ŧ			\Box		П	
DE MILLE DIAMONDBACK	VINCENT	NORTH OAKS	Los Angeles Los Angeles											H	+	+									H	\vdash	+				\vdash			2
DINELY	VINCENT	CORRECTION	Kern				Г				T	þ		П	1	Ī	T			Г				Г	Г	◻	丁	Т	Г		\Box			
DOBLE DONLON	LUGO VENTURA	COTTONWOOD SOMIS	San Bernardino Ventura			+	H							H	+	+	+			+	H					\vdash	+	+				11		
	DRANGE COUNTY	BRYAN	Orange													t																		1
DUKE	VISTA	MARASCHINO	Riverside					Г			T			П	T	Ţ	T		T	Г		П	I			П	\perp	I	Г		П	I	П	П
DYSART EASTER	DEVERS VALLEY	DYSART P.T. NELSON	Riverside Riverside			+						۳	H		+	+				H	H	Н			Н	\vdash	+	-	F	H	+	+		
ECHO	VISTA	DEL ROSA	San Bernardino								1		1	1	1	1	1 1																	
ENCHANTED ENERGY	VENTURA VENTURA	ROYAL CHATSWORTH	Ventura Los Angeles; Ve	Dh.c										H	-	4						Н				\Box	\perp						\square	Ш
ERRINGER	VENTURA	ROYAL	Ventura	Logic												+					П				П		\top							1
ESTABAN	VENTURA	SOMIS	Ventura								1 1				1	1	1 1	1					T			П	1	T			\Box		1	1

PROCESS	FERRARA	MIRA LOMA	PADUA	
FROZE VIECENT T.C.C.VIECAC No.				Los Angeles; San Bernardino
CALPART				
GALAPAD WERTERS SATE ASSESSMA VENEZA GLERAND WERTERS SATE ASSESSMA VENEZA GLERAND WERTERS SATE ASSESSMA VENEZA GLERAND WERER GARACOCK WERTERS SATE ASSESSMA VENEZA GRAPATOR WERER GRAPATOR WERER GARACOCK WERTERS				
CALLERAND VERTIFIED SANTA SUSANIA Versus				
CALIFOLD				
CAMPACIOCK WINDING SAMPLE SAMPLE SAMPLE				
GANTACHORN WALENT SANGECOMN CANYON CAN				
GRAPT VALLEY VA				
GPERT SALT VALEY LACY UNIT Reverted				
CREENINGER SANKE COLUNT CANYON Carryon				
GURISTE DEVERS DEVERS DUSISTER 7. MOSTH-AVEC DUSISTER 7. MOST				
CARSTE CREVES GUASTER T. Reventée San Februation CAST				
HAMPY	GUNSITE	DEVERS		
HAIPER	GUST	VINCENT	NORTHWIND	Kern I I I I I I I I I I I I I I I I I I I
HUNDERS VISITA COL ROSA Son Bernardon		DRANGE COUNT	VILLA PARK	Orange 1 1 1 1 1 1
HOLYATER	HARRIER	VALLEY	BUNKER	Riverside 1 1 1 1 1 1 1 1 1 1 1 1 1 1 1 1 1 1 1
HLOCKLEERERY WINCENT PITTER RANCH Los Progeles HLOGHSLAW WINCENT DEL SUR Los Progeles HLOGHSLAW WINCENT DEL SUR Los Progeles HLOGHSLAW WINCENT DEL SUR LOS Progeles HLOGHSLAW WINCENT MINISTER MINISTER PARK PT JUNE				
HUGHSLAKE VINCENT DELSIR Los Angeles FANN PANKE COLINN MODENA DELANGE FINNE PARKE PANKE COLINN MODENA DELANGE FINNE PARKE PANKE COLINN MODENA DELANGE JANKS VENTURA MODENA DELANGE JANKS VENTURA MODENA DELANGE JANKS VENTURA MODENA DELANGE JANKS VENTURA J				
IFAN				
FIVE PARK DANKE COUNT RIVER PARK P.T. Change				
JARNS				
JARVIS MESA DALTON Los Angeles				
SULUS				
KOREA D'ANACE COUNT MOCENA D'ARROS D'ARR				
KUEPINE VENTURA SANTA SUSANIA Ventura				
RUEHNER VENTURA SANTA SUSANA Ventura				
LAIGA VALLEY NELSON Riveraide				
LEMONADE MESA COTRUS Los Angeles				
LOCKNER				
LOCK/SE				
LOPEZ WICENT SANFERNANDO Los Angeles				
LOUCKS WICENT LOUCKS P.T. Los Angeles				
MAILOY VENTURA SATICOY Ventura				
MARCUS WINCENT HASKELL Los Angeles	MALOY	VENTURA	SATICOY	
MARCUS VINCENT HASKELL Los Angeles	MAMBA	VINCENT	NORTH OAKS	Los Angeles 111 111
MEBANE RECTOR MEBANE PT. Kern MIDDLE ROAD METURE VINCENT CLIMMINGS Kern MIDDLE ROAD VENTURIA SATICOY Ventura MIDDLE ROAD VENTURIA SATICOY Ventura MIDDLE ROAD MIDLE ROAD MI	MARCUS	VINCENT	HASKELL	
METILER				Ventura 1 1 1 1 1 1 1 1 1 1 1 1 1 1 1 1 1 1 1
MODILE ROAD VENTURA SATICOTY Ventura				Kern 1 1 1
MODURESKA DRANGE COUNT				
MONARCH VENTURA ROYAL Ventura				
MONTGOMERY				
MORA				
MORELAND VENTURA SANTA SUSANA Ventura				
MORGANSTEIN				
MORONIGO				
NAPA				
NAPOLEON				
NATIONS				
NEPAL				
NERO				
NORTHPARK				
OLIVER				
OLYMPIAD				
OSLO DRANGE COUNT LAS LOMAS Orange				
OSLO DRANGE COUNT LAS LOMAS Orange				Orange; Riverside; San Bernardino
PETIT				
PICK VINCENT ACTON Los Angeles 1 2 1 1 2 1 1 2 2 1 2 3 3 3 3 3 3 3 3 3 3 3 3 3 3 3 3 3 3 3 <td></td> <td></td> <td></td> <td></td>				
PICKENS MESA LA CANADA Los Angeles 1 POPPET FLATS DEVERS CABAZON Riverside 1 1 PRONGHORN VINCENT DEL SUR Los Angeles 1 1 PURCHASE DEVERS OUTLET P.T. Riverside 1 1 PYLE VENTURA WAKEFIELD Ventura 1 1				
POPPETFLATS DEVERS CABAZON Riverside PRONGHORN VINCENT DEL SUR Los Angeles PURCHASE DEVERS OUTLET P.T. Riverside PYLE VENTURA WAKEFIELD Ventura				
PRONICHORN				
PURCHASE DEVERS OUTLET P.T. Riverside 1 1 1 1 1 1 1 1 1 1 1 1 1 1 1 1 1 1 1				
PYLE VENTURA WAKEFIELD Ventura				
FITTINIA VIINCANT INUNTITUANO LOS Angeles				
	FTINON	VINCEIVI	MODITION/2	Los Airgeles

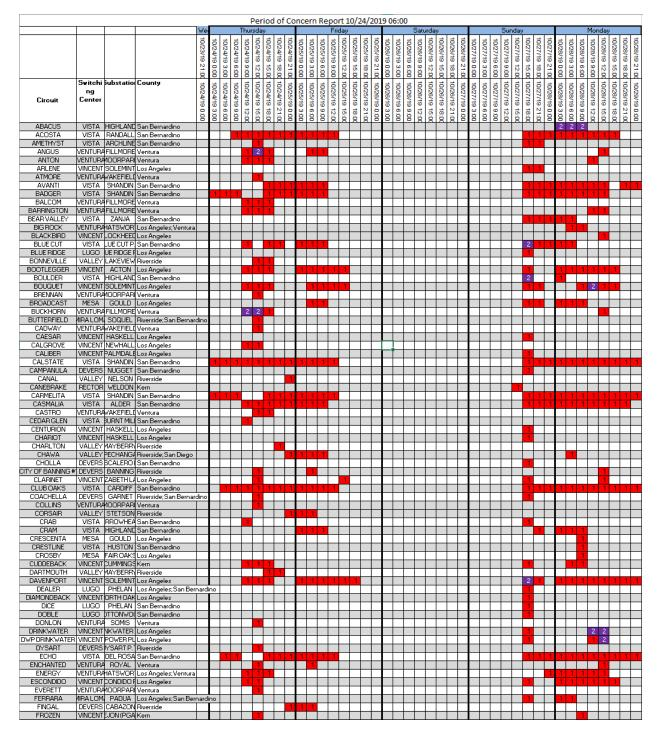
SCE PSPS Post Event Report October 21 to October 26, 2019

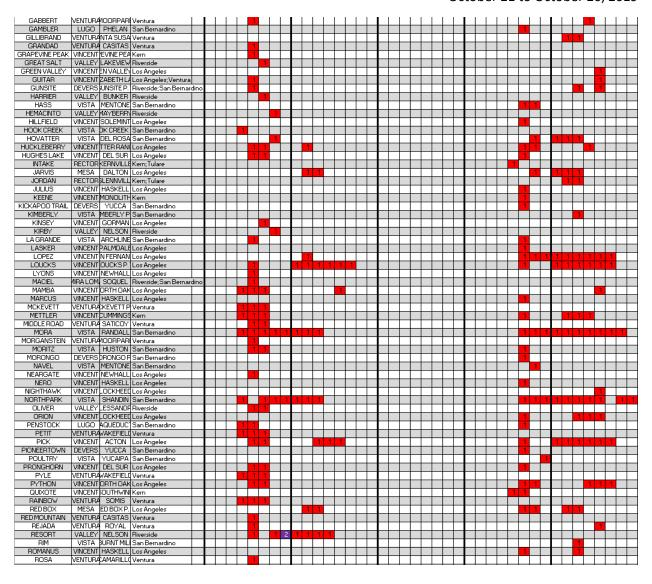
DIOFE	LULIOSELIS	HODELLONG		_	_	_			_	_	_	_	_	_			-	_			_	-	_		_	-		
RACER	VINCENT	NORTHOAKS	Los Angeles	_	_	\perp	\vdash	\blacksquare	_	_		_	ш	_	\perp	_	ш	_	\vdash	\perp	_	\vdash	_	\vdash	_	\perp	\bot	
RAINBOW	VENTURA	SOMIS	Ventura		_	_			_					_	\perp					\perp		\perp		\perp				
RANKIN	RECTOR	WALKER BASIN	Kern	_	_	\perp	\perp	lacksquare	_	1	\vdash		ш	_	\perp		\sqcup		\perp	\perp	_	\perp		\perp			1 1	\sqcup
READY	VENTURA	SANMIGUEL	Ventura		\perp	\perp				_			ш				ш		\perp		_	\perp		ш				1
RED BOX	MESA	RED BOX P.T.	Los Angeles					ш					1	1 1			ш							ш		ш		
RED MOUNTAIN	VENTURA	CASITAS	Ventura		\perp			Ш					Ш				Ш		ш			\perp		ш				1
REJADA	VENTURA	ROYAL	Ventura							1 1					1 1												\perp	1 1
RESORT	VALLEY	NELSON	Riverside								1				1 1	1												1
RICARDO	VENTURA	SAN MIGUEL	Ventura			Т						Т					П							П		П		1 1
ROCKWELL	VISTA	TENNESSEE	San Bernardino					П									П							П			1	1 1
RUSTIC	DRANGE COUNT	ONEILL	Orange					П					П		1 1		П					П		П		П		1
SADDLEBACK	DEVERS	BANNING	Riverside								1 .													П				
SANNICHOLAS	VENTURA	CASITAS	Ventura			1		П		1			П		\top		П			T		T	\neg	П		П	\neg	1 1
SAND CANYON	VINCENT	SOLEMINT	Los Angeles							1	1					1 1	1											
SANTORINI	MIRA LOMA	PADUA	San Bernardino	\neg	\top	\top		1	1	1 1			\Box	\neg						\top	\neg	\top	$\neg \vdash$	\top	\top	\top	\neg	П
SAVORY	VALLEY	NELSON	Riverside														\Box											
SEAFORTH	LUGO	HESPERIA	San Bernardino	\neg				П					П				П							\Box			1	
SEXTON	VENTURA	SATICOY	Ventura																									1 1
SEYMOUR	VISTA	SANTA ANA RIVER 1						П						1 1			П							П				
SHOVEL	VINCENT	ACTON	Los Angeles						1	1	1	1	1	1 1	1 1	1 1												1 1
	DRANGE COUNT	MODENA	Orange							1																		1
SKYHI	LUGO	LUCERNE	San Bernardino																								1	
SOGGY	VALLEY	LAKEVIEW	Riverside	\neg	-	-		-	-	_			П	-	$\overline{}$	-	$\overline{}$	-	-	$\overline{}$	-	$\overline{}$	-	-	$\overline{}$	-		$\overline{}$
SPANADA	MESA	CITRUS	Los Angeles									1					\vdash							$\boldsymbol{\vdash}$			+	
STEARNS	VENTURA	SANTA SUSANA	Ventura	$\overline{}$	-	+		-	_	_	-	_		-	-	_	$\overline{}$	_		-	_	$\overline{}$	-	-	-	-	$\overline{}$	1 1
STEEL	VALLEY	RIDGEVIEW P.T.	Riverside								1																	
STORES	DEVERS	OUTLET P.T.	Riverside	_	_				_	1			П		_	_						$\overline{}$	_	-	_	-	\blacksquare	$\overline{}$
STRATHERN	VENTURA	MOORPARK	Ventura							1					1 1		\mathbf{H}							\mathbf{H}				1 1
STUBBY	DEVERS	BANNING	Riverside	$\overline{}$	-	-		-	_		1			1 1			$\overline{}$	-		-	-	$\overline{}$	-	-	_	-	$\overline{}$	
SUTT	VISTA	DEL ROSA	San Bernardino		+							1	1	1 1	1		+					+		+			+	
SWEETWATER	VISTA	SHANDIN	San Bernardino	$\overline{}$	_			\mathbf{T}	_			1	1	1 1	1 1	_	$\overline{}$	_		-	_	$\overline{}$	-	-	_	$\overline{}$	-	$\overline{}$
TAHQUITZ	VALLEY	TAHQUITZ P.T.	Riverside							1	1 -	1	1	1 1	1 1	1											1	
	DRANGE COUNT	MODENA	Orange	_	_					H		_					$\overline{}$			_	_	$\overline{}$	_	-	_	-		1 1
TANAGER	VINCENT	BANDUCCI	Kern							_	4																	
TAPO	VENTURA	SANTA SUSANA	Ventura	$\overline{}$	_	+		-	_	_		_	П	_	-	_	-	-	_	-	-	+	_	-	_	-	-	
TENNECO	VINCENT	FRAZIER PARK	Kern; Ventura												1												+	
TETLEY	VISTA	HUSTON	San Bernardino	-						1	1		П				\Box											
THACHER	VENTURA	OJAI	Ventura																									
TIMBER CANYON	VENTURA	FILLMORE	Ventura	-							1		Н				Н							-				
TOGA	VINCENT	HASKELL	Los Angeles	_					_		1		\vdash		+		\vdash			+				+		\vdash	+	\blacksquare
TOWNSHIP	VENTURA	SANTA SUSANA	Ventura	-									H				\Box										+	
TWINLAKES	VENTURA	SANTA SUSANA	Ventura			+								1 1			\vdash							\mathbf{H}		+	+	
TWINPEAKS	VISTA	BURNT MILL	San Bernardino	-	_				_										\vdash	+			_	+	_			
VARGAS	VISTA	SHANDIN	San Bernardino	_					1			1		1 -										+		+		\blacksquare
VASQUEZ	VINCENT	SOLEMINT	Los Angeles	-							1						\Box				-							-
VERDEMONT	VISTA	CALECTRIC	San Bernardino			+						1		1 1			\vdash										+	-
VERDUGO	MESA	LA CANADA	Los Angeles	-								-																
VETERANS	VINCENT	SAN FERNANDO	Los Angeles	-										1 -			\vdash							+				1 1
VETERANS	VINCENT	MONOLITH	Kern Kern	-							1						Н											
WOBEGONE	VALLEY	LAKEVIEW	Riverside							-			\vdash				\vdash							+		+	+	\mathbf{H}
YOSEMITE	VENTURA	SANTA SUSANA	Ventura	-						1			H		1		\Box											1 1
ZENDA	RECTOR	LORAINE	Kern										\vdash		-		\vdash							+				
ZONE	VENTURA	MOORPARK	Ventura	-	_					1				-		_			\vdash				_	+	_			1 1
LONE	VENTORM	AIOOH HIR	. C. Kura			-		-				_	_				-							-				

				_			Per	iod	of C	onc	ern	Repo	ort	10/	23/2	2019	17:	30											_							_	
					Wedn	$\overline{}$,		_	Thu	rsda	y		Γ			Frida	ıy.				Ţ	S	aturda			T			Sur	nday			L		nday	
				10/23/19 9:00	10/23/19 12:00	10/23/19 18:00	10/23/19 21:00	10/24/19 0:00	10/24/19 3:00	10/24/19 9:00	10/24/19 12:00	10/24/19 15:00	10/24/19 21:00	10/25/19 0:00	10/25/19 3:00	10/25/19 6:00	10/25/19 9:00	10/25/19 15:00	10/25/19 18:00	10/25/19 21:00	10/26/19 0:00	10/26/19 3:00	10/26/19 6:00	10/26/19 12:00	10/26/19 15:00	10/26/19 18:00	10/26/19 21:00	10/27/19 3:00	10/27/19 6:00	10/27/19 9:00	10/27/19 12:00	10/27/19 15:00	10/27/19 18:00	10/28/19 0:00	7/20/19 15:00	7/20/19 18:00	7/20/19 21:00
Circuit	Switching Center	Substation	County	10/23/19 12:00	10/23/19 15:00	10/23/19 21:00	10/24/19 0:00	ω	10/24/19 6:00	10/24/19 12:00	10/24/19 15:00	10/24/19 21:00	10/25/19 0:00	10/25/19 3:00	10/25/19 6:00	10/25/19 9:00	36	10/25/19 18:00	10/25/19 21:00	10/26/19 0:00	10/26/19 3:00	10/26/19 6:00	1006/19 9:00	10/26/19 15:00	10/26/19 18:00	10/26/19 21:00	10/27/19 0:00	10/27/19 6:00	10/27/19 9:00	10/27/19 12:00	10/27/19 15:00	10/27/19 18:00	10/27/19 21:00	28/19 3	7/20/19 18:00	7/20/19 21:00	7/21/19 0:00
ABACUS ACCENT	VISTA VALLEY	HIGHLAND MORENO	San Bernard	ino		I			1	T				F			T	T	F			_	Ŧ	T		\exists	Ŧ	_	E			\perp		I	\blacksquare		_
ACOSTA	VISTA	RANDALL	Riverside San Bernard	ino		+		1	1	1 1	1	1 1	1	1	1	1	1	_	-	Н	_	_	+	+		-	+	+	Н	Н		_	_	•	\Box	П	\exists
AMETHYST	VISTA	ARCHLINE	San Bernard					1	1	1 1				Т	1	1											1					1	1	1			
ANGUS ANTON	VENTURA VENTURA	FILLMORE MOORPARK	Ventura Ventura			+		Н	+	-	1	1		۰	1		1	-		Н				+			+	+		Н			+	╆	Н	Н	_
ARABIA	ORANGE COUNT	MODENA	Orange			Τ				1 1	1		1	1								\blacksquare	I			\Box	1		П				1				⊐
ARLENE ATENTO	VINCENT ORANGE COUNT	SOLEMINT VIEJO	Los Angeles			-		П			1		F	L			-			Н		_	+	-		\Box	4	-	F			4		L	П	Н	П
ATLANTA	ORANGE COUNT	LASLOMAS	Orange;Rive Orange	rsiae					+	Ψ.				г	r'	_							+				+						+	Hi			
ATMORE	VENTURA	WAKEFIELD	Ventura					П		_ 1	1			L								\Box	I			\Box	1					#		Τ		\Box	⊐
AVANTI BADGER	VISTA	SHANDIN SHANDIN	San Bernard San Bernard			+		1	#	1 1		1 1	1	1	1	+	1	1 1		Н	-	-	+	+		+	+	+	H	Н		+	+	╄	+	H	
BALCOM	VENTURA	FILLMORE	Ventura							1	1	1	T	Т			1	1									1							1			
BARRINGTON BASIL	VENTURA VALLEY	FILLMORE MORENO	Ventura Riverside					П	T	1	1	1	F	Ĺ	Ĺ		1		F		_	Ţ	T				T		F		H	I		F	П	Ц	J
BIANCO	MIRA LOMA	PADUA	San Bernard	ino			П	1	1		П		T	Т	П				Г	П			1		П		+		Г	П	П			1			-
BIG ROCK	VENTURA	CHATSWORTH	Los Angeles		tura					1	1			L	1								1				1							1			
BING BLUE CUT	VISTA	MARASCHINO BLUE CUT P.T.	Riverside San Bernard	ino						1		1		b	1												+				7			+	\vdash		
BONNEVILLE	VALLEY	LAKEVIEW	Riverside						#		1	1	Ι	Т			#					_	I			\equiv	1					#	1	Τ			⊐
BOOTLEGGER BOUQUET	VINCENT	ACTON SOLEMINT	Los Angeles Los Angeles			+		Н	+	1	1	1 1	-	₽	1	1	1	1 1		Н	_	-	+	+		-	+	+	H	Н		-	+	₽	+	Н	Н
BRENNAN	VENTURA	MOORPARK	Ventura								1			t				_									t										
BROADCAST BUCKHORN	MESA VENTURA	GOULD FILLMORE	Los Angeles Ventura			\perp				1			I	Т								_	_	\perp			T	\perp				_	\perp	I	\blacksquare		_
BUFFER	VENTURA	CHATSWORTH	Los Angeles	Ven	tura	+		Н	+	_	Ť		۰	т	Н		_	•	1	Н	_	_	+	+		\dashv	+	+	Н	Н	Н	+	+	т	Ħ	П	\exists
BUTTERFIELD	MIRALOMA	SOQUEL	Riverside;Sa			10					1		F	L									1				1	1				1	1	T			
CADWAY	VENTURA VINCENT	WAKEFIELD HASKELL	Ventura Los Angeles			+		Н	+	-	÷		H	Н	Н	Н	+		H	Н		+	+	+		\dashv	+		H	Н	Н	+	+	٠	H	Н	=
CALGROVE	VINCENT	NEWHALL	Los Angeles							1	1	1										\Box	I				1					\perp	1	Τ	\Box	\Box	\Box
CALSTATE	VISTA RECTOR	SHANDIN KERN RIVER 1	San Bernard Kern	ino		+		-	-	•	Н		۳	-	-	-	+	-	+	Н	-	_	+	+		\dashv	+	+	Н	Н		+	-	4	Н	Н	-
CANAL	VALLEY	NELSON	Riverside											1		1	1										1							F			
CANET CARMELITA	VENTURA VISTA	CASITAS SHANDIN	Ventura San Bernard	ino		+		1	1	1	r	1 1	1	1	1	1	1			Н		+	+	+		\dashv	+		Н	Н		+	+	٠	H	Н	
CASMALIA	VISTA	ALDER	San Bernard			I			1	1 1	1	1 1	1	1	1	1	1					_	I	\perp			1	I				1		I	\Box	\Box	⊒
CASSIDY CASTRO	VENTURA VENTURA	SANTA SUSANA WAKEFIELD	Ventura Ventura			+		Н	+	1	1	1	٠	Н					+	Н	-	-	+			+	+	+	Н	Н		+		╇	H	Н	\exists
CHARIOT	VINCENT	HASKELL	Los Angeles								1			L													1							1			
CHOLLA	VALLEY DEVERS	PECHANGA MESCALERO P.T.	Riverside;Sa San Bernard		ego			Н	+	1			H	-	,	-							+			_	+						+	+	Н	Н	
CITY OF BANNING #	DEVERS	BANNING	Riverside			\perp				1	1		Ι	1	1					\Box		_	I	\perp		\Box	1	I				#	\perp	I			\Box
CLUB OAKS COACHELLA	VISTA DEVERS	CARDIFF GARNET	San Bernard Riverside; Sa		mardir	10		1	1	1	+	1 1	-	1	1	1	1		-	Н	-	-	+			Н	+	+				+	+	╄	+	H	Н
COLLINS	VENTURA	MOORPARK	Ventura	l		Ĭ					1																1										
CONDOR	VINCENT ORANGE COUNT	BANDUCCI CHIQUITA	Kern Orange			\perp			1	1 1			1				_	_				_	1	\perp			1	-		1	1	2	2	Ŧ	Ш		4
CORSAIR	VALLEY	STETSON	Riverside										Т	Г		1							T				T							Т			
CRAM CRESCENTA	VISTA MESA	HIGHLAND GOULD	San Bernard	ino		+		Н					1	1	1	1	+		-	Н	_	_	+	+		Н	+	+	H			_	+	₽	44	Н	\blacksquare
CUDDEBACK	VINCENT	CUMMINGS	Los Angeles Kern							1	1	1		İ													t				1	1					
DARTMOUTH DAVENPORT	VALLEY VINCENT	MAYBERRY SOLEMINT	Riverside Los Angeles			_			_	\perp			L	1	1	2	4					_	_	\perp			4	_				_	+	Ŧ	\perp		4
DE MILLE	VINCENT	KAGLE CANYON P.T.	Los Angeles							1 1			Т	Г									T				T							I			
DIAMONDBACK DILL	VINCENT VALLEY	NORTH OAKS MORENO	Los Angeles Riverside	F	H		H	H	Ŧ		F		F	F	F	H	Ŧ		F		-	Ŧ	Ŧ			H	Ŧ		F	1	H	Ŧ			47	H	Į
DINELY	VINCENT	CORRECTION	Kern							1	1	1		İ													t										
DOBLE DONLON	LUGO VENTURA	COTTONWOOD SOMIS	San Bernard Ventura	ino		_			_	\perp			_	_			_	_	_			_	_	\perp			4	_			1	_	+	Ŧ	ш	\Box	4
DREYER	ORANGE COUNT	BRYAN	Orange							1 1				т									T				t						1	T			
DUKE DYSART	VISTA DEVERS	MARASCHINO DYSART P.T.	Riverside Riverside			-		Н	+	-			F	\mathbf{F}	-	1	1					-	-	+		\blacksquare	4	+	F			1		L	П	Н	
EASTER	VALLEY	NELSON	Riverside			+		H		•	r	1	t	Н	r	H	1		H	Н		1	+			\dashv	+		H			+	+	Т	H		
ECHO	VISTA VENTURA	DEL ROSA	San Bernard	ino		Т		1	1	1		1 1	1	1	1	1	1	Т	Г			\Box	T	T			T	T				T	T	T	\Box	♬	I
ENCHANTED ENERGY	VENTURA	ROYAL CHATSWORTH	Ventura Los Angeles	Ven	tura		Н		+	-	1	1	F	t	1		1		F	Н		-	+				+		H	Н	H	-	+	Ŧ	H	Н	-
ESCONDIDO	VINCENT	ESCONDIDO P.T.	Los Angeles								1			F	Г			1					1				1						1	1	\blacksquare		
ESTABAN EVERETT	VENTURA VENTURA	SOMIS MOORPARK	Ventura Ventura								1		H	t	H		+						+				+						+	+	\forall		\dashv
EVITA	VENTURA	CAMARILLO	Ventura		Ш				I		1		Γ	Γ	Г		1	Т	Г				I	Т			1	Т	Г	П	♬	1	I	1	\Box	◻	I
FERRARA FINGAL	MIRA LOMA DEVERS	PADUA CABAZON	Los Angeles Riverside	San	Berna	rdino	H	7	4	7	1		F	6	1		+		F	H		-	+			+	+		H	H	H	-	+	+	H	Н	-
FLAKE	VALLEY	MAXWELL	Riverside											Г									1				1										
FLYING D FROZEN	RECTOR VINCENT	HAVILAH TEJON (PGAE)	Kern Kern			+				+	1			H													+	+			2	1	\perp	+	\vdash		\dashv
THOUSE		TEODIT(I ONE)																	_				-				-	-				_				_	_

GABBERT	VENTURA	MOORPARK	Ventura	1		_		_	41	•		_		_					_		_	_			_		
GALAHAD	VENTURA	LATIGO	Los Angeles; Ve	nti ir i		-	\vdash			-		1 1	4 -			_	-					_	_	\vdash			
	VENTURA	SANTA SUSANA	Ventura Ventura	T	-	+	\vdash	_	-	_	_	-	+	-	_	_	_	_	_		-	_	_	_		_	_
GILMAN	VALLEY	RIDGEVIEW P.T.	Riverside	+		-	-			1		-				+	-	\perp	_		-	_	_		+	_	
	VINCENT	BANDUCCI	Kern	-		-	-	_	-	•		-		•		_	-	_	_		-	_	-	1 1	1 1		_
GRANDAD	VENTURA	CASITAS	Ventura			-				1		_											_				
	VINCENT	GRAPEVINE PEAK P.1	Kern	+	-	-	-	_		-	+	-		+	-	-	-	_	_		-	_	_		+	-	_
GREAT SALT	VALLEY	LAKEVIEW	Riverside	+		+	\vdash			٠,		+		+	_	_	_	_			\mathbf{H}	_	_	-	+	+	
GREEN RIVER	ORANGE COUNT		Orange	-	-	-	-	_		_		_		-	\vdash	-	-	_	_		-	_	_	_	-	-	_
GUITAR	VINCENT	ELIZABETH LAKE	Los Angeles; Ve			+	-	-	1	1 1	-	_		+		+	+	_			\mathbf{H}	-	_	\vdash		-	
	DEVERS	GUNSITE P.T.	Riverside; San B			-	\vdash	_	+	₩.		-		+		-	-	_	_		-	_	_		+	-	_
HANDY	ORANGE COUNT		Orange Orange	Pilla	ullio	-	\vdash	-	-	_		1		+			_	_			\mathbf{H}		_				
HARRIER	VALLEY	BUNKER	Riverside	+	-	-	-	_	-	-		_		+	\vdash	-	-	-	_		-	_	_	_	-	-	_
HERO	VALLEY	BUNKER	Riverside	+		+	-			-		_		+	_	_	_	_			-	_	_		+	+	_
HOVATTER	VISTA	DEL ROSA	San Bernardino	-		-	-	_	-	-		-		-		_	_	_	_	_	-	_	_	_	+	-	_
HUCKLEBERRY	VINCENT	RITTER RANCH	Los Angeles			+	-		1	1 1		-				+	-	\rightarrow	_			-	_	\vdash	++	+	
HUGHESLAKE	VINCENT	DEL SUR	Los Angeles	+	-	-	-	_	-	+ +		-		-		-	-	_	_		-	_	_	_	+	-	_
IDA	VISTA	MARASCHINO	Riverside			-				+-		-				_	-					_			-		
IRAN	ORANGE COUNT	MODENA	Orange	-	-	-	-	-		_		-		-	\vdash	-	-	-	_		-	_	_			-	_
IRVINE PARK		IRVINE PARK P.T.	Orange	+																							+
JARVIS	MESA	DALTON	Los Angeles										1 .												_		
JORDAN	RECTOR	GLENNVILLE	Kern; Tulare					-																			
JULIUS	VINCENT	HASKELL	Los Angeles	+						1		-															
KINSEY	VINCENT	GORMAN	Los Angeles	+						٠,		+													+		\blacksquare
KIRBY	VALLEY	NELSON	Riverside	-	-	+	\vdash	_	-	_		-		+	_	_	_	_	_		-	_	_	_	+	-	_
KOREA	ORANGE COUNT		Orange	+		-	-	-		-		_		-		+	-	\perp	_		-	-	_		+	_	
KUEHNER	VENTURA	SANTA SUSANA	Ventura	+		-		•		_		_		-		_	-	_				_	_	-		+++	_
LA GRANDE	VISTA	ARCHLINE	San Bernardino				4	1 1	1			+												1 1		+	
LAUDA	VALLEY	NELSON	Riverside	+		+		•		1		-				_	_	_	_		-	_	_		-	_	_
LOCKNER	VALLEY	NELSON	Riverside			+	-			_		1 1		-			_									_	
LOPEZ	VINCENT	SANFERNANDO	Los Angeles	+		-	-	-		•	_	-		1		_	_	-	_		-	_	_	_	_	+++	_
LOUCKS	VINCENT	LOUCKS P.T.	Los Angeles			-	-		1	1 1		1		+							\mathbf{H}		_		+	_	
LYONS	VINCENT	NEWHALL	Los Angeles	_		_	-		1	+ +		_		•		_	_	_			-	_	_		+	_	_
MALOY	VENTURA	SATICOY	Ventura			+	\vdash			-		_														_	
MAMBA	VINCENT	NORTHOAKS	Los Angeles	+	-	+	-	_	-	-	-	-		+	1	_	_	_	_		-	_	_	_	+	_	_
MARCUS	VINCENT	HASKELL	Los Angeles			+	\vdash			**		+		+									_		+	+	
MCKEVETT	VENTURA	MCKEVETT P.T.	Ventura	_		_	-			1 1	_	_		_		_	_	$\overline{}$	_		-	_	_		-	_	_
MEBANE	RECTOR	MEBANE P.T.	Kern							+		+															
METTLER	VINCENT	CUMMINGS	Kern	_		_			1	1 1		_		_		_	_	_				_	1	1		_	_
	VENTURA	SATICOY	Ventura						1	1 1		_											_				
MODJESKA	ORANGE COUN	ONEILL	Orange	+		_	-	_		Ψ.		_			_	_	_	$\overline{}$	_	-	-	$\overline{}$	_	_		+	_
MONARCH	VENTURA	ROYAL	Ventura							1		_															
MORA	VISTA	RANDALL	San Bernardino	_		_		1 1	1	1 1	1	1 1	1 .	1	1 1		_	$\overline{}$			т	$\overline{}$	_		-	-	
	VENTURA	MOORPARK	Ventura					_		1		_		-													
MORONGO	DEVERS	MORONGO P.T.	San Bernardino			_		1	1		$\overline{}$	_		_		-	_	-		-	-	-		1 1		-	_
MUNICH	ORANGE COUNT		Orange	t				1	1																		
NAPOLEON	VISTA	MARASCHINO	Riverside							1		1									П						
NEARGATE	VINCENT	NEWHALL	Los Angeles						1																		
NEPAL	ORANGE COUNT		Orange					1	1			1	1					\Box							1		
NERO	VINCENT	HASKELL	Los Angeles	t						1																	
NORTHPARK	VISTA	SHANDIN	San Bernardino					1 1	1	1 1	1	1 1	1 .	1	1 1									П			
OLIVER	VALLEY	ALESSANDRO	Riverside							1																	
ONBORD	MIRALOMA	JEFFERSON	Orange; Riversio	e;Sa	n Bern	ardin	0			1		Т				\Box		\Box			\Box						\Box
OSLO	ORANGE COUNT	LASLOMAS	Orange																						1 7		
PEARCE	VENTURA	PIERPONT	Ventura	Г				1				Т						\Box							1		
PENSTOCK	LUGO	AQUEDUCT	San Bernardino							1																	
PETIT	VENTURA	WAKEFIELD	Ventura	I					1	1 1											\mathbf{L}^{\dagger}						
PICK	VINCENT	ACTON	Los Angeles						1	1 1																	
PICKENS	MESA	LA CANADA	Los Angeles					1 1																			
	DEVERS	CABAZON	Riverside	L									1														
PRONGHORN	VINCENT	DEL SUR	Los Angeles							1 1														ш			
PURCHASE	DEVERS	OUTLET P.T.	Riverside										1														
PYLE	VENTURA	WAKEFIELD	Ventura			\perp			1	1 1		\perp			1		ш	П			\Box						
PYTHON	VINCENT	NORTH OAKS	Los Angeles						1	1				1													
		·			-	. –		. –								_										_	

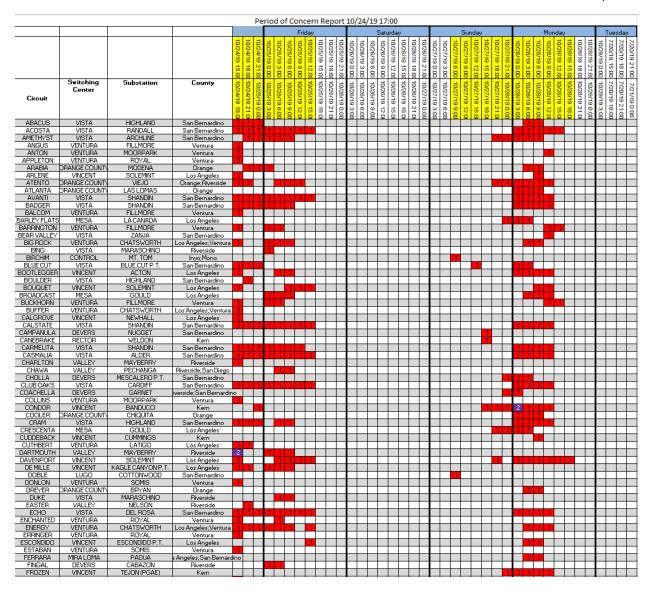
RAMECH VENTURA NUMBER STREPS Wenter RAMECH VENTURA STREPS WENTER RAMECH VENTURA SAMINGUE. VENTURA CASITAS VENTURA SAMINGUE. VENTURA SAMINGUE. VENTURA CASITAS VENTURA SAMINGUE. VENTURA SAMINGUE	RACER	VINCENT	NORTHOAKS	Los Angeles	\neg
RAMAC VENTURA ESTER) Ventura RAMAC RECTOR WALEPEASNS Ventura READY VENTURA SAMINGRE Ventura REDEX VENTURA CASTAS Ventura REDEX					-
RANNIN RECTOR					4
READY VENTURA SANIMSUEL Ventura REDBOX PT. Leaf regeler REDBOX PT. VENTURA RESERVE RES					_
REDBOX MESA					4
REJORATION VENTURA CASTAS Ventura					_
RESIDAT VALLEY NALSON Pererida					4
RESORT WALLEY NELSON Riverside					_
RICAPOD VERTURA SANINGUEL Ventura					
FIVA					
ROCKWELL VISTA					
RUSSA VENTURA CAMARILLO Ventura SADOLERACK DEVERS BANNING Neverale SADOLERACK DEVERS BANNING Proverale SANDERS VENTURA CASITAS Ventura SANDENS VENTURA CASITAS Ventura SANDENS VENTURA CASITAS Ventura SANDENS VALLEY D'ALLVILLO Proverale SANDENS VALLEY D'ALLVILLO Proverale SANDENS VALLEY D'ALLVILLO Proverale SANDENS VALLEY D'ALLVILLO Proverale SANDENS VALLEY D'ALLVILLO Proverale SANDENS VALLEY D'ALLVILLO Proverale SANDENS VALLEY D'ALLVILLO Proverale SANDENS VALLEY D'ALLVILLO Proverale SANDENS VALLEY D'ALLVILLO Proverale SEAFORTH SESPE VENTURA SESPE T. Ventura SESPE VENTURA SESPE T. Ventura SEXTON VENTURA SANDEN D'ALLVILLO VENTURA SANDEN D'ALLVILLO SANDEN D'ALLVILLO UNICENT ACTON Los Angeles SANDEN VENTURA SANDEN PROVENCE D'ALLVILLO PROVENCE SANDEN VENTURA SANDEN PROVENCE SANDEN VENTURA SANDEN PROVENCE SANDEN VENTURA SANDEN PROVENCE SANDEN VENTURA SANDEN PROVENCE SANDEN VENTURA SANDEN PROVENCE SANDEN VENTURA SANDEN PROVENCE SANDEN VENTURA SANDEN PROVENCE SANDEN VENTURA SANDEN PROVENCE SANDEN PRO					_
RUSTIC DEFANSE COUNT OMELL Orange SADULEBACK DEVENS BANNING Proverside SANDICANON WICKENT SOLEMNIT Los Angeles SANDICANON WICKENT SOLEMNIT Los Angeles SANDICANON WICKENT SOLEMNIT Los Angeles SANDICANON WICKENT SOLEMNIT Los Angeles SANDICANON WICKENT SOLEMNIT Los Angeles SANDICANON WICKENT SOLEMNIT Los Angeles SANDICANON WICKENT SOLEMNIT Los Angeles SANDICANON WICKENT SOLEMNIT LOS AND SANDICANON WICKENT SOLEMNIT SO					
SANDERACK CEVERS					П
SANDCHAY NOTENT SOLEMT Los Angele; SANDCAY NOTENT NOTENT LOS ANGELES NOTENT N				Orange 1	
SANDCAN/ON VINCENT SOLEMNT Car Angelez		DEVERS	BANNING	Riverside 1 1 1 1 1 1 1 1 1 1 1 1 1 1 1 1 1 1 1	П
SANTORIN	SAN NICHOLAS	VENTURA		Ventura 1	П
SAUNCERS VALLEY DYLLVILLD Newstide	SAND CANYON	VINCENT	SOLEMINT	Los Angeles	П
SAVDETY	SANTORINI	MIRALOMA	PADUA	San Bernardino	_
SAMPIT VISTA APROUNTEAD San Bernadro SAN DET	SAUNDERS	VALLEY	IDYLLWILD		┑.
SAMPIT	SAVORY	VALLEY	NELSON	Riverside	
SCHMOTT USTA MARASCHIND Riverside	SAWPIT	VISTA	ARROWHEAD		7
SEAPORTH LUGO					1
SESPE VENTURA SESPE P.T. Ventura					7
SEXTON VENTURA SATICOY Ventura					-
SHOWEL NINCENT ACTON Los Angeles					7
SIAM					-
SKY-H LUGO					+
SPICE VALLEY MOREND Riverside					-
STEARNS VENTURA SANTA SUSANA Ventura					4
STEEL WALLEY RIDGEVIEW P.T. Riverside					-
STORES DEVERS OUTLET P.T. Riverside					4
STRATHERN					-
STUBBY DEVERS BANNING Riverside					4
SUTT					-
SymethyaTer Vista					4
TAHQUITZ					_
TAMAKA					
TANAGER					_
TAPO					4
TEE VEE					_
TETLEY					
THACHER					
TICO					
TIMBER CANYON					Ш
TITAN				Ventura 1	
TOGA					
TOLL DEVERS WHITEWATER Riverside					
TRUMPET					l
TWINLAKES VENTURA SANTA SUSANA Ventura					
TWINPEAKS				Los Angeles 1 1 1	
VARGAS WSTA SHANDIN San Bernardino 1 1 1 1 1 1 1 1 1 1 1 1 1 1 1 1 1 1 1				Ventura	
VASQUEZ VINCENT SOLEMINT Los Angeles 1	TWINPEAKS	VISTA	BURNT MILL	San Bernardino	7
	VARGAS	VISTA	SHANDIN	San Bernardino	
	VASQUEZ	VINCENT	SOLEMINT	Los Angeles 1 1 1 1 1 1 1 1 1 1 1 1 1 1 1 1 1 1 1	7
VERDUGO MESA LA CANADA Los Angeles			LA CANADA		7
VETERANS VINCENT SANFERNANDO Los Angeles 1111					_
VIENTO VINCENT MONOLITH Kern 12 12 11 11 11					7
WINERY VALLEY PAUSA Riverside					_
VOREGONE VALLEY LAKEVIEW Riverside					7
YOSEMITE VENTURA SANTA SUSANA Ventura					
ZENDA RECTOR LORAINE Kern					4
ZONE VENTURA MOORPARK Ventura					-
					_

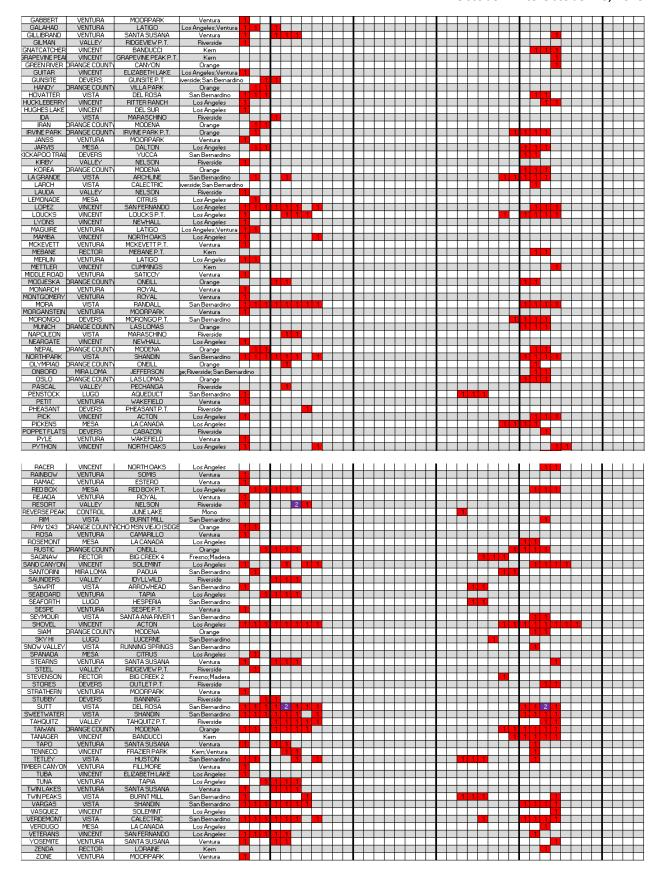




SADDLEBACK	DELIEDO	DANINING	D: 11														
		BANNING		++	1 1		\vdash	1 1 1	+	+++	+++	+++			1 1 1	4 4	
			Los Angeles												444		
SAUNDERS SAVORY		DYLLWILD NELSON		+					+	-	+					$\overline{}$	
SAWPIT			San Bernardino		4 4												
SEAFORTH			San Bernardino	_		_				-							
SEXTON		SATICOY		_	-												
SEYMOUR			San Bernardino											1			
SHOVEL	VINCENT		Los Angeles	+	1 1	1 1 1	1 1 1	1 1	+	-				1 1	1 1 1	1 1 1	
SKYHI		LUCEBNE	San Bernardino	_													_
STANFORD		MAYBERRY				1											
			Los Angeles		$\overline{}$				-								
		NTA SUSA													1 1		
STEEL		DGEVIEW F		-	1	1			-	-				-			
STORES	DEVERS	DUTLET P.	Riverside				1								1	1 1	
	VENTURA	100RPAR	Ventura	-	1												
STUBBY		BANNING			1										1	1	
SUNVILLAGE			Los Angeles										1				
SUTT	VISTA	DEL ROSA	San Bernardino	1 1		1 1 1	1 1 1	1					1	1 1	2 2 1	1 1 1	1 1 1
SWEETWATER			San Bernardino	1		1 1 1	1 1 1						1	1 1	1 1 1	1 1	1 1
TAGGERT	VISTA	NING SPRI	San Bernardino										1	1			
TAHQUITZ	VALLEY	AHQUITZ P	Riverside		1 1	1 1	1 1 1	1 1							1 1	1 1	
TANAGER		BANDUCC			1												
		NTA SUSA													1 1 1	1	
			Kern;Los Angeles										1				
TETLEY			San Bernardino		1 1	1 1	1 1 1	1					1	1	1 1	1 1	
THORNTON		MAYBERRY				1											
TIMBER CANYON					1 1	1										1	
TITAN			Los Angeles		1 1								1				
TOGA			Los Angeles	\perp		\perp	$\perp \perp$		\perp			$\perp \perp \perp$	1			$\perp \perp \perp$	\perp
TOLL		HITEWATE			1								1				
TORONTO			San Bernardino	\perp		\perp	$\perp \perp$		\bot	$\overline{}$	\perp	$oldsymbol{\sqcup}$			\perp	\perp	\perp
TRUMPET			Los Angeles	+		\perp	-		+			-					
TUBA			Los Angeles	+			-		+	\perp	\perp					1 2	
TWIN PEAKS VARGAS			San Bernardino						-							1 1	
VARGAS	VISTA		San Bernardino	1111													
									-		-						_
			Los Angeles				1 1 1							1 1			1 1
VERDEMONT	VISTA	CALECTRIC	San Bernardino	1	1	1 1 1	1 1 1						1	1 1	1 1 1	1 1	1 1
VERDEMONT VERDUGO	VISTA MESA	ALECTRIC	San Bernardino Los Angeles	1	1	1 1 1	1 1 1						1	1 1	1 1 1	1 1	1 1
VERDEMONT VERDUGO VETERANS	VISTA MESA VINCENT	CALECTRI LA CANAD IN FERNAN	San Bernardino Los Angeles Los Angeles	1	1 2	1 1 1	1 1 1						1	1 1	1 1 1	1 1	1 1
VERDEMONT VERDUGO VETERANS VIENTO	VISTA MESA VINCENT VINCENT	CALECTRI LA CANAD N FERNAN MONOLITH	San Bernardino Los Angeles Los Angeles Kern	1	1 2	1 1 1	1 1 1						1	1 1	1 1 1	1 1	1 1
VERDEMONT VERDUGO VETERANS VIENTO WINERY	VISTA MESA VINCENT VINCENT VALLEY	CALECTRI LA CANAD N FERNAN MONOLITH PAUBA	San Bernardino Los Angeles Los Angeles Kern Riverside	1	1 2	1 1 1	1 1 1						1	1 1	1 1 1	1 1	1 1
VERDEMONT VERDUGO VETERANS VIENTO WINERY YOSEMITE	VISTA MESA VINCENT VINCENT VALLEY VENTURA	CALECTRIO LA CANADO IN FERNAN MONOLITH PAUBA INTA SUSA	San Bernardino Los Angeles Los Angeles Kern Riverside Ventura	1	1 2	1 1 1	1 1 1							1 1	1 1 1	1 1	1 1
VERDEMONT VERDUGO VETERANS VIENTO WINERY YOSEMITE ZENDA	VISTA MESA VINCENT VINCENT VALLEY VENTURA RECTOR	CALECTRIO A CANADO N FERNAN MONOLITH PAUBA NTA SUSA LORAINE	San Bernardino Los Angeles Los Angeles Kern Riverside Ventura Kern	1	1 2	1 1 1	1 1 1						1	1 1	1 1 1	1 1	1 1
VERDEMONT VERDUGO VETERANS VIENTO WINERTY YOSEMITE ZENDA ZONE	VISTA MESA VINCENT VINCENT VALLEY VENTURA RECTOR VENTURA	CALECTRIO A CANAD N FERNAN MONOLITH PAUBA NTA SUSA LORAINE 400RPAR	San Bernardino Los Angeles Los Angeles Kern Riverside Ventura Kern Ventura	1	1 2	1 1 1	1 1 1							1 1	1 1 1	1 1	1 1
VERDEMONT VERDUGO VETERANS VIENTO WINERY YOSEMITE ZENDA ZONE ANACONDA	VISTA MESA VINCENT VINCENT VALLEY VENTURA RECTOR VENTURA VINCENT	CALECTRIO A CANAD. N FERNAN MONOLITH PAUBA NTA SUSA LORAINE 400RPAR ORTHOAK	San Bernardino Los Angeles Los Angeles Kern Riverside Ventura Kern Ventura Los Angeles	1	1 2	1 1 1	1 1 1							1 1	1 1 1	1 1	1 1
VERDEMONT VEROUGO VETERANS VIENTO WINERY YOSEMITE ZENDA ZONE ANACONDA APPLETON	VISTA MESA VINCENT VINCENT VALLEY VENTURA RECTOR VENTURA VINCENT VENTURA	CALECTRIO A CANAD N FERNAN MONOLITH PAUBA NTA SUSA LORAINE 400RPAR	San Bernardino Los Angeles Los Angeles Kern Riverside Ventura Kern Ventura Los Angeles Ventura Ventura Ventura		1 2	1 1 1	1 1 1							1 1	1 1 1	1 1	1 1
VERDEMONT VERDUGO VETERANS VIENTO WINERY YOSEMITE ZENDA ZONE ANACONDA APPLETON ARABIA ATENTO	VISTA MESA VINCENT VINCENT VALLEY VENTURA VINCENT VENTURA VINCENT VENTURA NGE COL	CALECTRIC A CANAD. N FERNAN MONOLITH PAUBA NTA SUSA LORAINE 4100RPAR OORTH OAK ROYAL MODENA VIEJO	San Bernardino Los Angeles Los Angeles Kern Riverside Ventura Kern Ventura Los Angeles Ventura Orange, Riverside	1	1 2 1 1 1 1 1 1 1 1 1 1 1 1 1 1 1 1 1 1			1						1 1	1 1 1 1 1 1 1 1 1 1 1 1 1 1 1 1 1 1 1	1 1	1 1
VERDEMONT VERDUGO VETERANS VENTO WINTO WINERY YOSEMITE ZENDA ZONE ANACONDA APPLETON ARABIA ATENTO ATLANTA	VISTA MESA VINCENT VINCENT VALLEY VENTURA RECTOR VENTURA VINCENT VENTURA INGE COU INGE COU	CALECTRIC A CANAD N FERNAN MONOLITH PAUBA NTA SUSA LORAINE 4100RPAR OORPAR ORYAL MODENA VIEJO AS LOMA:	San Bernardino Los Angeles Los Angeles Kern Riverside Ventura Kern Ventura Los Angeles Ventura Orange Orange, Riverside Orange	1										1 1 1 1 1 1 1 1 1 1 1 1	1 1 1 1 1 1 1 1 1 1 1 1 1 1 1 1 1 1 1	1 1	1 1
VERDEMONT VERDUGO VETERANS VIENTO WINERY YOSEMITE ZENDA ZONE ANACONDA APPLETON ARABIA ATENTO ATLANTA BARLEY FLATS	VISTA MESA VINCENT VINCENT VALLEY VENTURA RECTOR VENTURA VICENTURA VICENTURA VINCENT VINCENT VINCENT VINCENT VINCENT VINCE VIN	CALECTRIC A CANAD. N FERNAN MONOLITH PAUBA NTA SUSA LORAINE 4000RPAR ORTH OAK ROYAL MODENA VIEJO AS LOMA' A CANAD.	San Bernardino Los Angeles Los Angeles Kern Riverside Ventura Los Angeles Ventura Uorange Orange Orange Orange Orange Orange Orange Orange			1 1 1		1						1 1 1 1 1 1 1 1 1 1 1 1 1 1 1 1 1 1 1	1 1 1 1 1 1 1 1 1 1 1 1 1 1 1 1 1 1 1		
VERDEMONT VERDUGO VETERANS VIENTO WINERY YOSEMITE ZENDA ZONE ANACONDA APPLETON ARABIA ATENTO ATLANTA BARLEY FLATS BIANCO	VISTA MESA VINCENT VINCENT VENTURA RECTOR VENTURA VINCENT VENTURA INGE COL	CALECTRII A CANAD N FERNAN MONOLITH PAUBA NTA SUSA LORAINE MOORPAR ORTH OAH ROYAL MODENA VIEJOMA AS LOMAI A CANAD PADUA	San Bernardino Los Angeles Los Angeles Los Angeles Kern Riiverside Ventura Kern Ventura Los Angeles Ventura Orange, Orange, Filverside Orange Los Angeles San Bernardino		1 2 1 1 1 1 1 1 1 1 1 1 1 1 1 1 1 1 1 1	1 1 1								1 1 1 1 1 1 1 1 1 1 1 1 1 1 1 1 1 1 1 1	1 1 1 1 1 1 1 1 1 1 1 1 1 1 1 1 1 1 1 1		
VERDEMONT VERDUGO VETERANS VENTO VINETY YOSEMITE ZENDA ZONE ANACONDA APPLETON ARABIA ATENTO ATLANTA BARLEY FLATS BIANCO BIRCHIM	VISTA MESA VINCENT VINCENT VALLEY RECTOR VENTURA VINCENT VENTURA VINCE COL VINGE COL V	CALECTRII , A CANAD. N FERNAN MONOLITH PAUBA NTA SUSA LORAINE HOORPAR OORTH OAK ROYAL MODENA VIEJO AS LOMA: , A CANAD. PADUA MT. TOM	San Bernardino Los Angeles Los Angeles Kern Riverside Ventura Kern Ventura Los Angeles Ventura Orange Orange Los Angeles San Bernardino Injuy, Mono		1 2 1 1 1 1 1 1 1 1 1 1 1 1 1 1 1 1 1 1									1 1 1 1 1 1 1 1 1 1 1 1 1 1 1 1 1 1 1 1	1 1 1 1 1 1 1 1 1 1 1 1 1 1 1 1 1 1 1 1		
VERDEMONT VERDUGO VETERANS VIENTO WINERY YOSEMITE ZENDA ZODIE ANACONDA APPLETON ARABIA ATENTO ATLANTA BARLEY FLATS BIANCO BIRCHIM BRAND	VISTA MESA VINCENT VINCENT VINCENT VENTURA RECTOR VENTURA VINCENT VENTURA INGE COL INGE COL MESA INGE COL MESA INGE COL MESA INGE COL VENTURA VINCENT VENTURA VINCENT VENTURA VINCENT VENTURA VINCENT VENTURA VINCENT VENTURA	CALECTRII , A CANAD. N FERNAN MONOLITH PAUBA NTA SUSA LORAINE HOORPAR ORTH OAK VIEJO AS LOMA: A CANAD. PADUA MT. TOM NTA SUSA	San Bernardino Los Angeles Los Angeles Kern Riverside Ventura Los Angeles Ventura Los Angeles Ventura Orange Orange, Riverside Orange Los Angeles San Bernardino Inyo Mono Ventura											1 1 1 1 1 1 1 1 1 1 1 1 1 1 1 1 1 1 1			
VERDEMONT VERDUGO VETERANS VIENTO VINENTO VINERY YOSEMITE ZENDA ZONE ANACONDA APPLETON ARABIA ATENTO ATLANTA BARLEY FLATS BIANACO BIRCHIM BRAND BURLESON	VISTA MESA VINCENT VINCENT VINCENT VALLEY VENTURA RECTOR VENTURA VINCENT VENTURA NIGE COL NIGE COL NIGE COL NIGE COL VENTURA VENTURA VENTURA VENTURA VENTURA VENTURA VENTURA VENTURA VENTURA	CALECTRII A CANAD. N FERNAN MONOLITH PAUBA NTA SUSA LORAINE 400ORPAB ORTH OAK ROYAL MODENA VIEJO AS LOMA: A CANAD. PADUA MT. TOM NTA SUSA ROYAL	San Bernardino Los Angeles Los Angeles Los Angeles Kern Riverside Ventura Kern Ventura Los Angeles Ventura Orange, Riverside Orange, Riverside Orange, San Bernardino Inyo, Mono Ventura Ventura Ventura Ventura Ventura											1 1 1 1 1 1 1 1 1 1 1 1 1 1 1 1 1 1 1 1			
VERDEMONT VERDUGO VETERANS VIENTO VINERY YOSEMITE ZENDA ZONE ANACONDA APPLETON ARABIA ATENTO ATLANTA BARLEY FLATS BIANCO BIRCHIM BRAND BURLESON CAMP	VISTA MESA VINCENT VINCENT VALLEY VENTURA RECTOR VENTURA VINCENT VENTURA VINGE COL MGE COL MGE COL MGE COL VENTURA VENTURA VENTURA RECTOR	CALECTRII A CANAD. N FERNAM MONOLITI PAUBA NTA SUSA LORAINE MOORPAR ORTH OAH VIEJO AS LOMA: A CANAD. PADUA MT. TOM NTA SUSA ERN RIVELE	San Bernardino Los Angeles Los Angeles Kern Riverside Ventura Kern Ventura Los Angeles Ventura Orange Orange Change-Riverside Orange Los Angeles San Bernardino Inyo Mono Ventura Ventura Ventura Ventura Ventura Ventura Kern		1 2 1 1 1 1 1 1 1 1 1 1 1 1 1 1 1 1 1 1									1 1 1 1 1 1 1 1 1 1 1 1 1 1 1 1 1 1 1 1	1 1 1 1 1 1 1 1 1 1 1 1 1 1 1 1 1 1 1		
VERDEMONT VERDUGO VETERANS VIENTO WINERY YOSEMITE ZENDA ZONE ANACONDA APPLETON ARABIA ATENTO ATLANTA BARLEY FLATS BIANCO BIRCHIM BRAND BURLESON CAMP CAMET	VISTA MESA VINCENT VINCENT VINCENT VALLEY VENTURA VINCENT VENTURA VINCENT VENTURA VINGE COL MESA MIRA LOM CONTROL VENTURA VENTURA VENTURA VENTURA VENTURA VENTURA VENTURA VENTURA VENTURA VENTURA VENTURA VENTURA VENTURA	CALECTRII A CANAD. N FERNAN MONOLITH PAUBA NTA SUSA LORAINE ### MODENA ORTH OAR ### MODENA VIEJO AS LOMAI A CANAD. PADUA MT. TOM NTA SUSA ### ROYAL ENYAL ENYAL A CASITAS A CASITA	San Bernardino Los Angeles Los Angeles Los Angeles Kern Riiverside Ventura Kern Ventura Los Angeles Ventura Orange Orange, Riiverside Orange Los Angeles San Bernardino Inyo, Mono Ventura Ventura Ventura Ventura Ventura Ventura Ventura		1 2 1 1 1 1 1 1 1 1 1 1 1 1 1 1 1 1 1 1									1 1 1 1 1 1 1 1 1 1 1 1 1 1 1 1 1 1 1	1 1 1 1 1 1 1 1 1 1 1 1 1 1 1 1 1 1 1		
VERDEMONT VERDUGO VETERANS VIENTO VIENTO VINERY YOSEMITE ZENDA ZONE ANACONDA APPLETON ARABIA ATENTO ATLANTA BARLEY FLATS BIANCO BIRCHIM BRAND BURLESON CAMP CANET CASSIDY	VISTA MESA VINCENT VINCENT VALLEY VENTURA RECTOR VENTURA VINCENT VENTURA VINCE MIGE COL MIGE COL MIGE COL MIGE COL VENTURA VENTURA VENTURA VENTURA VENTURA VENTURA VENTURA VENTURA VENTURA VENTURA VENTURA VENTURA VENTURA VENTURA	CALECTRII A CANAD. N FERNAM MONOLITH PAUBA NTA SUSA LORAINE MODENA MODENA VIEJO AS LOMA A CANAD. PADUA MT. TOM NTA SUSA CASITAS NTA SUSA INTA SUSA NTA SUSA INTA SUSA NTA SUSA INTA SUSA NTA SUS	San Bernardino Los Angeles Los Angeles Los Angeles Kern Riverside Ventura Los Angeles Ventura Usangeles Ventura Drange Orange, Riverside Orange, Riverside Orange Los Angeles San Bernardino Inyo, Mono Ventura Ventura Vent		1 2 1 1 1 1 1 1 1 1 1 1 1 1 1 1 1 1 1 1												
VERDEMONT VERDUGO VETERANS VIENTO WINERY YOSEMITE ZENDA ZONE ANACONDA APPLETON ARABIA ATENTO ATLANTA BARLEY FLATS BIANCO BIRCHIM BRAND BURLESON CAMP CANET CASSIDY COBRA	VISTA MESA VINCENT VINCENT VINCENT VENTURA RECTOR VENTURA VINCENT VENTURA VINGE COL NIGE COL NIGE COL VENTURA VENTURA RECTOR VENTURA VENTURA VENTURA VINCENT V	CALECTRIL A CANAD. N FERNAN MONOLITH PAUBA NTA SUSA LORAINE HOODRAR HOODRA ROYAL MODENA VIEJO AS LOMA: A CANAD. PAOUA MT. TOM NTA SUSA ERN RIVER CASITAS NOTH OAS ORTH OAS	San Bernardino Los Angeles Los Angeles Kern Riverside Ventura Los Angeles Ventura Los Angeles Ventura Orange Orange Orange Los Angeles San Bernardino Inyo Mono Ventura		1 2 1 1 1 1 1 1 1 1 1 1 1 1 1 1 1 1 1 1	1 1 1											
VERDEMONT VERDUGO VETERANS VIENTO VIENTO VINERY YOSEMITE ZENDA ZONE ANACONDA APPLETON ARABIA ATENTO ATLANTA BARLEY FLATS BIANCO BIRCHIM BRAND BURLESON CAMP CANET CASSIDY COBRA CONDOR	VISTA MESA VINCENT VINCENT VINCENT VENTURA VENTURA VINCENT VENTURA VINCE VINCENT VENTURA VINCENT VENTURA VINCENT VINCE	CALECTRII A CANAD. N FERNAN MONOLITH PAUBA NITA SUSA LORAINE HOODEPAR DORTH OAK ROYAL MODENA VIEJO AS LOMA: A CANAD. PADUA MT. TOM NTA SUSA ROYAL ERN RIVEE CASITAS NTA SUSA BOTH OAK BANDUCO BANDUCO BANDUCO CASITAS NTA SUSA BOTH OAK BANDUCO BANDUCO BANDUCO CASITAS NTA SUSA BOTH OAK BANDUCO BANDUCO CASITAS NTA SUSA BANDUCO BANDUCO CASITAS BANDUCO CAS	San Bernardino Los Angeles Los Angeles Los Angeles Kern Riverside Ventura Kern Ventura Los Angeles Ventura Orange Orange, Riverside Orange, Riverside Orange, Riverside Orange, Riverside Orange Los Angeles San Bernardino Inyo, Mono Ventura														
VERDEMONT VERDUGO VETERANS VENTO VIENTO VINERY YOSEMITE ZENDA ZONE ANACONDA APPLETON ARABIA ATENTO ATLANTA BARLEY FLATS BIANCO BIRCHIM BRIAND BURLESON CAMP CANET CASSIDY COBRA CONDOR	VISTA MESA VINCENT VINCENT VINCENT VALLEY VENTURA RECTOR VENTURA VINCENT VINCENT VENTURA VINGE COL MESA VINGE COL VENTURA VENT	ALECTRIL A CANAD. N FERNAN MONOLITH PAUBA NTA SUSA LORAINE MOORPAR ORTH OAK ROYAL MODENA VIEJO AS LOMA: A CANAD. MT. TOM NTA SUSA ROYAL ERN RIVER CASITAS NTA SUSA ORTH OAK BANDUCC CHIQUITA	San Bernardino Los Angeles Los Angeles Kern Riverside Ventura Los Angeles Ventura Los Angeles Ventura Orange Orange, Riverside Orange Los Angeles San Bernardino Inyo, Mono Ventura Ventura Ventura Ventura Ventura Ventura Ventura Ventura Ventura Ventura Los Angeles Kern Ventura Los Angeles Los Angeles Kern Orange Los Angeles Kern Orange														
VERDEMONT VERDUGO VETERANS VENTO WINERY YOSEMITE ZENDA ZODIE ANACONDA APPLETON ARABIA ATENTO ATLANTA BAILLEY FLATS BIANCO BIRCHIM BRAND BURLESON CAMP CANET CASSIDY COBRA CONDOR	VISTA MESA VINCENT VINCENT VINCENT VINCENT VENTURA RECTOR VENTURA VINCENT VINCENT VINCENT VINCENT VINCENT MISE COL MISE COL MISE COL MISE COL MISE COL MISE COL MISE COL MISE COL MISE COL MISE COL MISE COL MISE COL MISE COL MISE COL MISE COL MISE COL MISE RECTOR VENTURA VINCENT	ALECTRIC A CANAD. N FERNAN N FERNAN MONOLITH PAUBA NTA SUSA LORAINE MOORPAB ORTH OAH ROYAL MODENA A ISON AS LOMA AS LOMA AS LOMA AS LOMA AS LOMA AS LOMA AS LOMA BOYAL BOYAL BOYAL BOYAL BOYAL BOYAL CASITAS NTA SUSA BOYAL CASITAS NTA SUSA BOYAL CASITAS NTA SUSA CANADO CHIQUITA ORTH OAH ORTH OAH ORTH OAH ORTH OATH ORTH ORTH OATH San Bernardino Los Angeles Los Angeles Kern Riverside Ventura Los Angeles Ventura Los Angeles Ventura Orange Orange Orange, Riverside Orange Los Angeles San Bernardino Inyo Mono Ventura															
VERDEMONT VERDUGO VETERANS VIENTO VIENTO VINERY YOSEMITE ZENDA ZONE ANACONDA APPLETON ARABIA ATENTO ATLANTA BARLEY FLATS BIANCO BIRCHIM BRAND CAMP CANET CASSIDY COBRA CONDOR COOLER COOLER COOLER COOLER COOLER COTTONMOUTH	VISTA MESA MESA VINCENT VINCENT VINCENT VENTURA RECTOR VENTURA VINCENT VENTURA NIGE COL MISE COL MISE COL MISE COL MISE COL MISE COL MISE COL MISE COL MISE COL MISE COL MISE COL MISE COL MISE COL MISE COL MISE COL MISE COL MISE COL MISE COL MISE COL MISE VENTURA VENTURA VENTURA VINCENT VINCENT VINCENT VINCENT VINCENT VINCENT VINCENT VINCENT VINCENT VINCENT VINCENT VINCENT VINCENT VINCENT VINCENT VINCENT VINCENT VINCENT VINCENT	ALECTRIC A CANAD. N FERNAN MONOLITH PAUBA NTA SUSA LORAINE 40O RPAR ORTH OAA VIEJO AS LOMA: LORAINE MOENA VIEJO AS LOMA: LORAINE MT. TOM NTA SUSA ROYAL ERN RIVEF CASITAS NTA SUSA ORTH OAA BANDUCC CHIQUITA ORTH OAA ORTH OAA	San Bernardino Los Angeles Los Angeles Los Angeles Kern Riverside Ventura Los Angeles Ventura Usange Usange Urange												1 1 1 1 1 1 1 1 1 1 1 1 1 1 1 1 1 1 1		
VERDEMONT VERDUGO VETERANS VIENTO VINERY VIDENTO VINERY YOSEMITE ZENDA ZONE ANACONDA APPLETON ARABIA ATENTO ATLANTA BARLEY FLATS BIANCO BIRCHIM BRAND BURLESON CAMP CANET CASSIDY COBRA CONDOR COPPERHEAD COTTON/MOUTH CUTHBERT	VISTA MESA VINCENT VIN	ALECTRIC A CANAD N FERNAN N FERNAN MONOLITH PAUBA NTA SUSA LORAINE MOORPAR ROYAL ROYAL A CANAD A CANAD A CANAD RTH OAP ROYAL ROYAL ROYAL ROYAL ROYAL ROYAL ROYAL ROYAL CANAD ROYAL R	San Bernardino Los Angeles Los Angeles Kern Riverside Ventura Los Angeles Ventura Los Angeles Ventura Orange Orange Los Angeles Ventura Orange Los Angeles Ventura Orange Los Angeles Ventura Ventura Ventura Ventura Ventura Ventura Ventura Ventura Ventura Ventura Ventura Ventura Ventura Ventura Ventura Los Angeles Los Angeles Los Angeles Los Angeles												1 1 1 1 1 1 1 1 1 1 1 1 1 1 1 1 1 1 1		
VERDEMONT VERDUGO VETERANS VIENTO VIENTO VINERY YOSEMITE ZENDA ZONE ANACONDA APPLETON ARABIA ATENTO ATLANTA BARLEY FLATS BIANCO BIRCHIM BRIAND BURLESON CAMP CANET CASSIDY COBRA CONDOR COOLER COOPERHEAD COTTONMOUTH CUTHBERT DE MILLE	VISTA MESA VINCENT VINCENT VINCENT VENTURA RECTOR VENTURA VINCENT VENTURA VINCE MESA VINCE VENTURA VINCE VENTURA VINCE VENTURA VENTURA VENTURA VENTURA VENTURA VENTURA VENTURA VENTURA VINCENT	ALECTRICA A CANADA N FERNAN MONOLITH PAUBA NTA SUSA NTA SUSA NTA SUSA LORAINE MOODRPAR ROYAL MOODRA AS LOMA: A CANADA PAUBA MT. TOM NTA SUSA NTA SUSA NTA SUSA NTA SUSA ORTH OAA DRITH OAA DRITH OAA CHIQUITA ORTH OAA LATIGO LATIGO LA TIGO LA TIGO LE CANYO ROYAL LATIGO LE CANYO LA TIGO LE CANY	San Bernardino Los Angeles Los Angeles Los Angeles Kern Riverside Ventura Kern Ventura Los Angeles Ventura Orange Orange, Riverside Orange, Riverside Orange, Riverside Orange, Riverside Orange Los Angeles San Bernardino Inyo, Mono Ventura Ventura Ventura Ventura Ventura Los Angeles Kern Orange Los Angeles Los Angeles Los Angeles Los Angeles Los Angeles Los Angeles Los Angeles Los Angeles Los Angeles														
VERDEMONT VERDUGO VETERANS VENTO VENTO WINERY YOSEMITE ZENDA ZONE ANACONDA APPLETON ARABIA ATENTO ATLANTA BARLEY FLATS BIANCO BIRCHIM BRIAND BURLESON CAMP CANET CASSIDY COBRA CONDOR COOLER COPPERHEAD COTTONMOUTH CUTHBERT DE MILLE DREYER	VISTA VINCENTY VINCEN	ALECTRIC A CANAD N FERNAN MONOLITH PAUBA NTA SUSA LODORAINE MODENA NTA SUSA LODORAINE MODENA VIEJO AS LOMA A CANAD PADUA MTA SUSA ROYAL ERN RIVER CASITAS NTA SUSA ORTH OAA DRIH OAA LATIGO E CANYOL ERNAN LATIGO E CANYOL ERNAN LATIGO E CANYOL ERNAN LATIGO E CANYOL ERNAN LATIGO E CANYOL ERNAN LATIGO E CANYOL ERNAN LATIGO E CANYOL ERNAN LATIGO E CANYOL ERNAN LATIGO E CANYOL ERNAN LATIGO E CANYOL ERNAN LATIGO E CANYOL ERNAN LATIGO E CANYOL ERNAN ERNAN LATIGO E CANYOL ERNAN LATIGO E CANYOL ERNAN LATIGO E CANYOL ERNAN LATIGO E CANYOL ERNAN ERNAN LATIGO E CANYOL ERNAN ERN	San Bernardino Los Angeles Los Angeles Los Angeles Kern Riverside Ventura Los Angeles Ventura Uorange Uorange Los Angeles Uorange Los Angeles Ventura Uorange Los Angeles Los Angeles Ventura Ventura Ventura Ventura Ventura Ventura Ventura Ventura Los Angeles											1 1 1 1 1 1 1 1 1 1 1 1 1 1 1 1 1 1 1 1			
VERDEMONT VERDUGO VETERANS VENTO WINERY YOSEMITE ZENDA ZONE ANACONDA APPLETON ARABIA ATENTO ATLANTA BARLEY FLATS BIANCO BIRCHIM BRAND BURLESON CAMP CANET CASSIDY COBRA CONDOR CONDER COPPERHEAD COTTONMOUTH CUTTONMOUTH CUTTO	VISTA VINCENTY VINCEN	ALECTRIC A CANAD N FERNAN N FERNAN MONOLITH PAUBA NTA SUSA NTA SUSA ROYAL ROYAL ROYAL ROYAL A CANAD A	San Bernardino Los Angeles Los Angeles Kern Pilverside Ventura Kern Ventura Los Angeles Ventura Orange Orange Orange Cos Angeles San Bernardino Inyo, Mono Ventura Ventura Ventura Los Angeles San Bernardino Inyo, Mono Ventura Ventura Ventura Los Angeles														
VERDEMONT VERDUGO VETERANS VIENTO VIENTO VIENTO VIENTO VIENTO VIENTO VIENTO VIENTO VIENTO VIENTO VIENTO VIENTO VIENTO VIENTO ANACONDA APPLETON ARABIA ATENTO ATLANTA BARLEY FLATS BIANCO BIRCHIM BRIAND BRIAND CAMP CANET CASSIDY COBRA CONDOR CODLER COPPERHEAD COTTONMOUTH CUTHBERT DE MILLE DREYER DUKE EASTER	VISTA VALLEY VENTURENT VINCENT	ALECTRICA A CANADA N FERNAN MONOLITH PAUBA NTA SUSA LORAINE MOODENA VIEJO AS LOMA: MOODENA VIEJO AS LOMA: A CANADA PAUDA MT. TOM NTA SUSA NTA SUSA NTA SUSA NTA SUSA NTA SUSA NTA SUSA NTA SUSA NTA SUSA NTA SUSA NTA SUSA LA TIGO BENAN LA TIGO BENAN LA TIGO BENAN LA TIGO BENAN LA TIGO BENAN ARASCHIN RELSON	San Bernardino Los Angeles Los Angeles Los Angeles Kern Riverside Ventura Kern Ventura Usangeles Ventura Ventura Usangeles Ventura Usange Orange Drange Drange Los Angeles Ventura Ven											1 1 1 1 1 1 1 1 1 1 1 1 1 1 1 1 1 1 1 1			
VERDEMONT VERDUGO VETERANS VIENTO VIENTO VINERY YOSEMITE ZENDA ZONE ANACONDA APPLETON ARABIA ATENTO ATLANTA BARLEY FLATS BIANCO BIRCHIM BRAND BURLESON CAMP CANET CASSIDY COBRA CONDOR COPERHEAD COTTONMOUTH CUTHBERT DE MILLE DREYER DUKE EASTER ERRINGER	VISTA VALLEY VINCENTINGE COLOR VINCENTINGE COLOR VINCENTINGE COLOR VENTURA RECTOR RECTOR RECTOR RECTOR RECTOR RECTOR RECTOR RECTOR RECTOR RECTOR RECTOR RECTOR RECTOR RECTOR RECTOR RECTOR VENTURA RECTOR VENTURA RECTOR VENTURA RECTOR VENTURA RECTOR VENTURA RECTOR VENTURA RECTOR VENTURA RECTOR VENTURA RECTOR VENTURA RECTOR VENTURA RECTOR VENTURA RECTOR VINCENTINA RECTOR VINCENTINA VINCENTINA RECTOR VINCENTIN	ALECTRIC A CANAD N FERNAN N FERNAN MONOLITH PAUBA NTA SUSA NTA SUSA ROYAL ROYAL ROYAL ROYAL A CANAD A	San Bernardino Los Angeles Los Angeles Kern Pilverside Ventura Kern Ventura Los Angeles Ventura Orange Orange Orange Cos Angeles San Bernardino Inyo, Mono Ventura Ventura Ventura Los Angeles San Bernardino Inyo, Mono Ventura Ventura Ventura Los Angeles														
VERDEMONT VERDUGO VETERANS VIENTO VIENTO VINERY YOSEMITE ZENDA ZONE ANACONDA APPLETON ARABIA ATENTO ATLANTA BARLEY FLATS BIANCO BIRCHIM BRAND BURLESON CAMP CANET CASSIDY COBRA CONDOR CODER COPPERHEAD COTTONMOUTH CUTHBERT DE MILLE DREYER DUKE EASTER ERRINGER	VISTA VALLEY VINCENTINGE COLOR VINCENTINGE COLOR VINCENTINGE COLOR VENTURA RECTOR RECTOR RECTOR RECTOR RECTOR RECTOR RECTOR RECTOR RECTOR RECTOR RECTOR RECTOR RECTOR RECTOR RECTOR RECTOR VENTURA RECTOR VENTURA RECTOR VENTURA RECTOR VENTURA RECTOR VENTURA RECTOR VENTURA RECTOR VENTURA RECTOR VENTURA RECTOR VENTURA RECTOR VENTURA RECTOR VENTURA RECTOR VINCENTINA RECTOR VINCENTINA VINCENTINA RECTOR VINCENTIN	CALECTRICA A CANAD N FERNAN MONOLITI PAUBA NTA SUSA LORAINE MODENA NTA SUSA LORAINE MODENA VIEJO AS LOMA AS LOMA AS LOMA AS LOMA AS LOMA AS LOMA AS LOMA AS LOMA AS LOMA AS LOMA AS LOMA BANDUCC CASTIAS NATA SUSA CHIQUITA DRITH OAA LATIGO E CANYO BRYAN ARASCHIN ARASCHIN ARASCHIN ROYAL ROYA	San Bernardino Los Angeles Los Angeles Kern Riverside Ventura Los Angeles Ventura Los Angeles Ventura Orange Orange, Riverside Orange Los Angeles San Bernardino Inyo, Mono Ventura Ventura Ventura Ventura Ventura Ventura Los Angeles Lo														

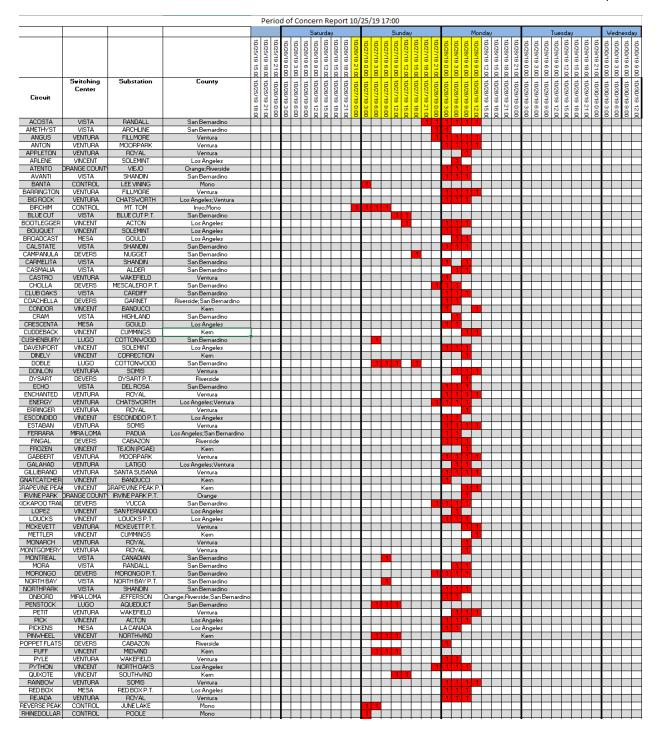
	I													
GALAHAD	VENTURA LATIGO L		\bot			1 1 1	\perp	$oldsymbol{\perp}$	\perp		\perp	1 1	1 1 1	+++
GILMAN	VALLEY DEVIEW F			1	1 1	1 1 1								
GLASSCOCK	VENTURANTA SUSA V	Ventura											1	
GNATCATCHER	VINCENT BANDUCC F	Kern										1	1 1 1 1	
GOWAN	VISTA GLENAVOI F	Riverside										1		
GREEN RIVER	INGE COL CANYON O		-				\neg					1	1 1	$\overline{}$
HANDY	NGE COL/ILLA PARI O			1 1								1 1	1 1 1	
IBAN		Drange	+	1 1		+		-				1 1	1 1 1	++-
IRVINE PARK	NGE COUINE PARK FO			1 1								1 1	1 1 1 1	
JANSS	VENTURA/IOORPARI		-				\rightarrow	-		-	-			+
KOREA							-	-						
	NGE COL MODENA (-		\vdash	-	\rightarrow	\perp	-	-				
KUEHNER	VENTURANTA SUSA V		+				-	\bot						
LAUDA	VALLEY NELSON F					1 1								-
LAWMAN	/IRA LOM/AMOND B/L		\perp											
LEMONADE		_os Angeles										1 1		
LOCKNER	VALLEY NELSON F			1	1 1	1 1 1								
MAGUIRE	VENTURA LATIGO L											1 1	1 1	
MALOY	VENTURA SATICOY V											1 1	1 1	
MEBANE	RECTOR EBANE P. 1	Kern										1 1	2 1	
MERLIN	VENTURA LATIGO L	os Angeles											1 1	
MODJESKA		Drange				1 1 1	\neg					1 1	1	
MONARCH		Ventura				1 1						1 1	1 1 1	
MONTGOMERY		Ventura				1 1							1 1 1	
MUNICH	NGE COLLAS LOMAS		+	1 1				+			- 	1 1	1 1	
NAPOLEON	VISTA ARASCHINE													
NEPAL	NGE COL MODENA			1 1		1		+			+	1 1	1 1	
OLYMPIAD		Drange	_			_						1 1	_	
ONBORD	VIRA LOM EFFERSON		loss andino				\rightarrow							
ORO VISTA	MESA BSTATION L		Permandino											-
OSLO							-				+		1 1 1	+++
PEARCE	NGE COLLAS LOMAS													
	VENTURAPIERPONT \				-		\rightarrow	-	\rightarrow	$\overline{}$	\rightarrow		1 1	+++
PICKENS	MESA LA CANADAL							+						+
POPPET FLATS	DEVERS CABAZON F		\bot	1 1 1		$oldsymbol{\sqcup}$	\rightarrow	\bot	$\overline{}$		$\overline{}$			++-
PURCHASE	DEVERS DUTLET P.1 P			1 1								1	1 1	\mathbf{H}
QATAR	NGE COL MODENA (\perp				1	1 1	
RACER	VINCENT ORTHOAK L													
RANKIN	RECTOR ALKER BASH											1		
READY	VENTURA AN MIGUE \	Ventura										1 1	1 1	
REED	VISTA MENTONE S	San Bernardino										_		
RICARDO	VENTURA AN MIGUE \	Ventura										1 1	1 1	
RMV 1243	NGE COLMSN VIEJO (Drange										1 1	1	
ROSEMONT	MESA LA CANADAL						\neg					1 1	1	
RUSTIC		Drange		1		1 1 1						1 1 1	1 1 1	
SANNICHOLAS		Ventura										1 1		
SANTORINI		San Bernardino	1 1	1 1								1 1 1		
SIAM		Drange		1 1								1 1	1 1	
SNOW VALLEY		San Bernardino											1	
SPANADA		os Angeles										1 1		
STAGHORN		Los angeles Riverside									-	-		
STARROCK														
		Drange		1 1 1			-						1 1 1	+++
TAIWAN	NGE COL MODENA (1 1 1		1 1 1	\rightarrow	+	\rightarrow	\vdash	+			+++
TENNECO	VINCENT AZIER PAI				\perp		\perp	\perp					-	+
TEXFI	VISTA GLENAVOI F												+	
THACHER		Ventura	\perp	$\sqcup \bot$	$\sqcup \bot$		\perp	$\perp \! \! \! \! \! \! \! \! \! \! \! \! \! \! \! \! \! \! \!$	\perp	$\sqcup \sqcup \sqcup$	\perp			+
TOWNSHIP	VENTURANTA SUSA V					1							1 1	
TWINLAKES	VENTURANTA SUSA V			1 1		1 1 1						1 1 1	1 1 1 1	
TYPHOON	INGE COUDRBALING												1	
WAHOO	IIRA LOM NOGALES L	os Angeles											1	





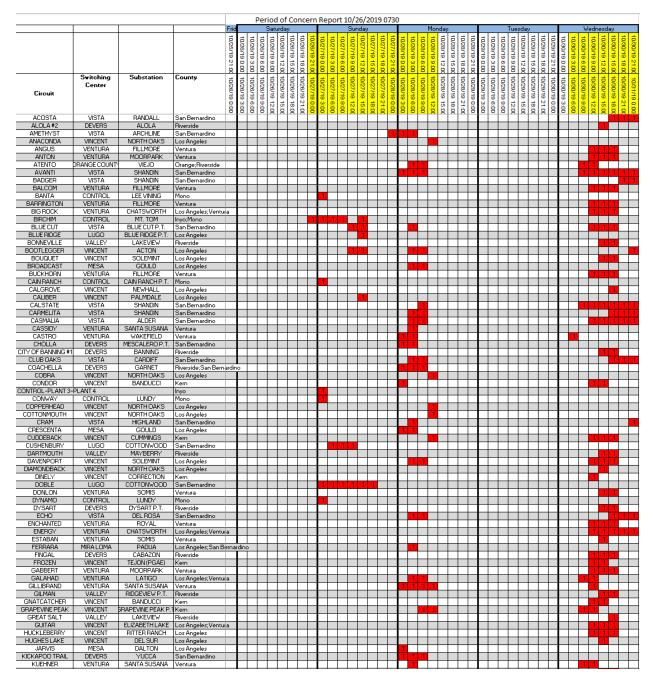
				P	erio	od (of C	one	err	n Re	epo	rt 1	0/2	5/2	019 (06:	00		Sund	av					P	Mono	lau						Tues	dau		
				10,	Т	\neg	·Τ	į	į	į	Ι.	Ι.			į į	į	į	10	Π.Ι.	Ĺ	1	į	10	Ď		Т	Ţ	5 5	9 6	į	10,		П	Ţ	į į	į
				10/25/19 6:00	10/25/19 9:00	10/25/19 12:00	10/25/19 15:00	0025/19 48:00	10/26/19 0:00	0/26/19	10/26/19 6:00	10/26/19 9:00	10/26/19 12:00	10/26/19 15:00	10/26/19 21:00	10/2//JB 0:00	10/27/19 3:00	10/27/19 6:00	10/27/19 9:00	077/10	10/2//19 18:00	10/27/19 21:00	10/28/19 0:00	10/28/19 3:00	10/28/19 6:00	10/28/19 9:00	10/28/19 12:00	0/20/19 16:00	10/28/19 21:00	10/29/19 0:00	10/29/19 3:00	10/29/19 6:00	10/29/19 9:00	10/29/19	10/29/19 15:00	10/29/19 21:00
				6:00	9:00	12:0	15:00	1 6		3:00	6:00	9:00	12:0	50	18:00		3:00	6:00	9:00	3 5	1 2	21:0	0:00	3:00	6:00	9:00	12 0	5 6	18.0	0:00	3:00	6:00	9:00	12:00	5 8	21:0
	Switching	Substation	County	_		寸	T	T	t	Ť.	t	t.		ヿ		T			11					1				_		T.	i.			\top	T	
_	Center			10/25	10/25/19 12:00	10/25/19 15:00	10/25/19	10/20/19 0.00	10/26	10/26	10/26	10/26/19 12:00	10/26/19 15:00	10/26/19 18:00	10/27/19 0:00		10/27/19 6:00	10/27	10/27/19 12:00	10/27/10 15:00	10/2//19 21:00	10/28	10/28	10/28	10/28/19 9:00	10/28/19	10/28/19 15:00	10/20/19 21:00	10/29	10/29	10/29	10/29	10/29/19 12:00	10/29/19	10/29/19 21:00	10/30/19 0:00
Circuit				10/25/19 9:00	19 1	19 1	19 18	200	10/26/19 3:00	10/26/19 6:00	10/26/19 9:00	19 1	/19 1:	19 18	0/26/19 21:00	0.27718 3:00	/196	10/27/19 9:00	19 13		192	10/28/19 0:00	10/28/19 3:00	10/28/19 6:00	/19 9	19 13	19 1	0 0	10/29/19 0:00	10/29/19 3:00	10/29/19 6:00	10/29/19 9:00	19 1	19 1	19 18 17	/190
				00	22	8	18:00	3 8	B	8 8	8	2:00	8	8	8	8	8	8	12:00			8	Ö	ë	8	12:00	8 8	8	i	ë	:00	:00	8	15:00	ä	8
ACOSTA ANGUS	VISTA VENTURA	RANDALL FILLMORE	San Bernardino Ventura	1	1				Ŧ	F						Ŧ			Н	Ŧ				1	1	1		Ŧ		E				Ŧ	Ŧ	
ARLENE	VINCENT	SOLEMINT	Los Angeles	1		7	1	Ţ	Ŧ	T	=			1	#	T	T	F	П	T	Ţ	ļ				7	#	1	T	F				#	#	丰
AVANTI BADGER	VISTA VISTA	SHANDIN SHANDIN	San Bernardino San Bernardino	1	1				t							t								1	_											
BIG ROCK BIRCHIM	VENTURA CONTROL	CHATSWORTH MT. TOM	Los Angeles; Ventura Inyo; Mono	1		-		+	+	+				-	-	+		1			+	+	Н	-	-	-	+	+	+	╀			-	+		+
BLUE CUT	VISTA	BLUE CUT P.T.	San Bernardino				#	I	T	T	=				#	I			1		I		1	1	1	#	#	T	I	Е				\pm	工	二
BLUE RIDGE BOOTLEGGER	LUGO VINCENT	BLUE RIDGE P.T. ACTON	Los Angeles Los Angeles	1	1	1		t	t	t						t					t			1	1	1	1	\pm								
BOUQUET	VINCENT MESA	SOLEMINT	Los Angeles Los Angeles	1	1	-	\perp	+	ł	+	+	Н				ł		\vdash	Н	+			Н		1	-	+	+		H				\pm	+	+
CALSTATE CARMELITA	VISTA VISTA	SHANDIN SHANDIN	San Bernardino San Bernardino	2	1		Ţ	Ţ	Ŧ	F	F				1	Ŧ	F	F	П	T	F	F	1	1	1	1		T	F	F				I	Ŧ	F
CASMALIA	VISTA	ALDER	San Bernardino	1	1	1	1	Ī	1	Ī						T	T	Г	П	Ī	T		П	1	1	1	1	1	T	Г				#	#	
CENTURION CHAWA	VINCENT VALLEY	HASKELL PECHANGA	Los Angeles Riverside;San Diego	1					+							+	t		H			H	Н							H						
CLUB OAKS CRAM	VISTA VISTA	CARDIFF HIGHLAND	San Bernardino San Bernardino	1	1	-	+	+	Ŧ	Ŧ	\blacksquare			-	-	╀	+		H	+	+	-	Н	1	1	-	+	+		F				\mp	Ŧ	\blacksquare
CROSBY	MESA	FAIR OAKS	Los Angeles	1					ŧ							ŧ												t							#	
CUSHENBURY DAVENPORT	LUGO VINCENT	COTTONWOOD SOLEMINT	San Bernardino Los Angeles	1	1	1	\pm	t	t	t	\pm					t	\pm			\pm	t	t		1	1		1	\pm		t				\pm	士	土
DE MILLE DEALER	VINCENT	AGLE CANYON P.1 PHELAN	Los Angeles Los Angeles; San Bernardino	1	-	-	+	+	╀	+				-	-	╀	+	+	1	ł	+	+	Н	-	-	+	+	+	+	₽			-	+	+	+
DOBLE ECHO	LUGO	COTTONWOOD DEL ROSA	San Bernardino						ŧ	ļ						Þ	1	1	1	4	1							ļ		F				#	#	
ENERGY	VISTA VENTURA	CHATSWORTH	San Bernardino Los Angeles; Ventura	1				I	t							t				#	I									Е					#	
ESCONDIDO FERRARA	VINCENT MIRA LOMA	ESCONDIDO P.T. PADUA	Los Angeles Los Angeles; San Bernardino	1	1	+	+	+	٠	+	+			+	+	٠	+	۰		+	+	۲	Н	1	+	+	+	+	+	٠			-	+	+	+
GUNSITE HUCKLEBERRY	DEVERS VINCENT	GUNSITE P.T. RITTER RANCH	Riverside; San Bernardino Los Angeles			4	-	Ŧ	Ŧ	F		E		4		Ŧ	F	F	П	Ŧ	Ŧ	F			1	1	1	Ŧ	Ŧ	F				\mp	\perp	Ξ
JARVIS	MESA VINCENT	DALTON	Los Angeles	1		#	#	I	t	t		Ε		#	#	t	t	I	п	I	I	I				#	#	t	I	t				\pm	丰	二
LOPEZ LOUCKS	VINCENT	SAN FERNANDO LOUCKS P.T.	Los Angeles Los Angeles	1	1	1	#	Τ	t						_	t				#	Ī			1	1		1	t		L				\pm	#	Ξ
MONTREAL MORA	VISTA VISTA	CANADIAN RANDALL	San Bernardino San Bernardino	1	1	+	+	+	٠	+	+			+	+	٠	+	+	1	+	+	٠	Н	1	1	1	+	+	+	۰			-	+	+	+
MORITZ NORTH BAY	VISTA VISTA	HUSTON NORTH BAY P. T.	San Bernardino San Bernardino		4	4	-	Ŧ	Ŧ	Ŧ	H			-	+	Ŧ	+	1		Ŧ	+	F	Н	-	-	4	7	Ŧ	+	F	H			7	+	\blacksquare
NORTHPARK	VISTA	SHANDIN	San Bernardino	1	1	7	#	I	1	I	F	Ε		4	#	1	T	F		Ŧ	I	I	1	1	1	#	#	Ŧ	Ŧ	L			_	#	#	二
ORION PENSTOCK	VINCENT LUGO	LOCKHEED AQUEDUCT	Los Angeles San Bernardino				#	I	t						_	Þ	1	1	1	#	Ī							+		L				\pm	\pm	Ξ
PICK PUFF	VINCENT VINCENT	ACTON MIDWIND	Los Angeles Kern	1	4	1	+	+	╀	+	+	\vdash		\dashv	+	╀	+	\vdash	H	+	+	+	Н	4	1	-	1	+	+	₽	\vdash	Н	\dashv	+	+	+
QUIXOTE RED BOX	VINCENT MESA	SOUTHWIND RED BOX P.T.	Kern Los Angeles	_		4	1	I	Ŧ	F				4	_	Ŧ	F			4	I	F					_	Ŧ	Ŧ	Е				#	Ŧ	\equiv
RESORT	VALLEY	NELSON	Riverside	1	1	1	#	I	t	t	Ħ			_	#	t		I	П	I	I	I				#	#	#	I	L				#	#	二
REVERSE PEAK ROMANUS	CONTROL VINCENT	JUNE LAKE HASKELL	Mono Los Angeles	1	+	+	+	+	+	+	+	Н		\dashv	+	f		+	H	+	+	+	Н	\dashv	\dashv	+	+	+	+	╁	\vdash	Н	\dashv	+	+	+
SAND CANYON SAWPIT	VINCENT VISTA	SOLEMINT ARROWHEAD	Los Angeles San Bernardino		1	1	Ŧ	Ŧ	F	F	F	F		7		F	F	1			F	F	П	1	1	1		Ŧ	F	F				+	Ŧ	F
SEABOARD SEAFORTH	VENTURA LUGO	TAPIA HESPERIA	Los Angeles	1					1						1	T		Г					П					1		L				#	#	F
SHOVEL	VINCENT	ACTON	San Bernardino Los Angeles	1	1	1	1		t	t						t							1	1	1	1	\pm	†		t						
SHOWDOWN SINKER	VINCENT	RITTER RANCH SINKER P.T.	Los Angeles Invo			-	+		٠	+						٠			1	+	+		Н			-	+	+		H				+	+	
SKY HI STUBBY	LUGO DEVERS	LUCERNE BANNING	San Bernardino Riverside					I	Ŧ	F						P	1		1	4	1	F			1			Ŧ		Е				\mp		
SUNVILLAGE	VINCENT	LITTLE ROCK	Los Angeles			_		I	I	I				_	#	t	I	Е		¢	I	Ι					#	#		Е				\pm	工	Ξ
SUTT SWEETWATER	VISTA VISTA	DEL ROSA SHANDIN	San Bernardino San Bernardino	1	1				t	t						t		t		t				+	t			t								
TAGGERT TAHQUITZ	VISTA VALLEY	RUNNING SPRINGS TAHQUITZ P.T.	San Bernardino Riverside	1	1	1		+	H	+						╀				+			Н		1			+		H				+	4	-
TETLEY TIMBER CANYON	VISTA VENTURA	HUSTON FILLMORE	San Bernardino Ventura						Ŧ	Ŧ						P	1	1	1	1			П	1				1		F				\mp	#	+
TITAN	VINCENT	LITTLE ROCK	Los Angeles						t							t				1		þ						t		L				\dagger	#	ŧ
TUBA TUFA	CONTROL	ELIZABETH LAKE LUNDY	Los Angeles Mono						+							-							Н							H				+	+	+
TUNA TWIN PEAKS	VENTURA VISTA	TAPIA BURNT MILL	Los Angeles San Bernardino	1	1	1		Ŧ	+	H						F		1	1	1		H	H		-	1		+		F				\mp	Ŧ	F
VARGAS	VISTA	SHANDIN	San Bernardino	1	1		1	T	T		Г	П				T	T				T	Г	1	1	1			Í	T	Г				#	Ī	I
VERDEMONT VERDUGO	VISTA MESA	CALECTRIC LA CANADA	San Bernardino Los Angeles	1					I							t					I							1						1	1	
VETERANS CONTROL-PLANT	VINCENT 3-PLANT 4	SANFERNANDO	Los Angeles Inyo		-	-	+	+	Ŧ	F	H	F				-		F	H	+	Ŧ	F	H		-	-	-	Ŧ	Ŧ	F	H		-	4	#	F
IDLE CALECTRIC-			San Bernardino						I							Γ				1															1	\perp

AMETHYST	l VISTA I	ARCHLINE	San Bernardino	1	1.1	1 1	1.1	- 1	1 1	1.1	1.1	1.1	1	1	1 -	11	1 1	1	1 1	1 1	1.1	1	1 1	1.1	1.1
ANACONDA	VINCENT	NORTHOAKS	Los Angeles															2 2							
ANTON	VENTURA	MOORPARK	Ventura	1	1		\top			+		1					1 1	1 1			11	\top			
ATENTO	DRANGE COUNTY	VIEJO	Orange; Riverside	1						\top							1 1	1			11			\top	\top
	DRANGE COUNTY	LASLOMAS	Orange															1				\top			\Box
BARRINGTON	VENTURA	FILLMORE	Ventura	1	1												1 1	1 1							
BEAR VALLEY	VISTA	ZANJA	San Bernardino															1 1							
CASTRO	VENTURA	WAKEFIELD	Ventura													1	1 1				\perp			\bot	
CHOLLA		MESCALERO P.T.	San Bernardino	\perp		ш	\bot		\perp	\perp	\perp	\bot			\perp		1 1	1	\perp	\perp	\bot	\perp	\perp	\bot	\perp
COACHELLA	DEVERS	GARNET	Riverside; San Bernardino	\perp					\perp	+	\perp	\blacksquare			\perp		1 1		\perp	\perp	\rightarrow	+	\perp	+	
COBRA	VINCENT	NORTHOAKS	Los Angeles	\vdash	_	\vdash	\rightarrow	_	\vdash	+	+	lacksquare	_	_	+	-		1 1	_	+	\bot	+	\vdash	+	-
CONDOR	VINCENT	BANDUCCI	Kern	\vdash		\vdash	+	_	-	+	+	_			+		1 1	1		-	-	+	\vdash	+	-
COPPERHEAD	VINCENT	NORTHOAKS	Los Angeles	\vdash	_	\vdash	\perp	_	\vdash	+	\rightarrow	-	_	_	+	\vdash	_	1 2	\perp	\perp	-	+	\vdash	+	-
COTTONMOUTH	VINCENT	NORTH OAKS CUMMINGS	Los Angeles	-	_		+	_	-	+	+	_	_		-	-	-	1 2		-	-	+	-	+	-
DIAMONDBACK	VINCENT	NORTH OAKS	Kern			\vdash	+	_	\vdash	+	+	-	_	_	+	\vdash	_	2 2		_	-	+	\vdash	+	+
DONLON	VENTURA	SOMIS	Los Angeles Ventura	-	_	-	_	_	-	+	+	_	_	_	-		1 1	4 4		-	_	+	-	+	-
	DRANGE COUNTY	BRYAN	Orange				+			_	_				_		++-	4 '			-	+	\vdash	+	+
DUKE	VISTA	MARASCHINO	Riverside	1		-	_	_	_	_		_		_		-	_		_	_	_	-		_	-
DYSART	DEVERS	DYSART P.T.	Riverside	1			+			_	+										_	+	\vdash	+	+
ENCHANTED	VENTURA	ROYAL	Ventura	4	_	\vdash	_	_	+	+	+	$\overline{}$	_	-	+		1 1	1 1		+	+	-	-	+	+
ESTABAN	VENTURA	SOMIS	Ventura	1	1												1 1	1 1							
FINGAL	DEVERS	CABAZON	Riverside	1													1 1	1 1							
FROZEN	VINCENT	TEJON (PGAE)	Kern				\Box				\top						1	1 1				\top			\neg
GABBERT	VENTURA	MOORPARK	Ventura	1	1												1 1	1 1							
GALAHAD	VENTURA	LATIGO	Los Angeles; Ventura	1			П			\top	\top	1					1 1	1 1			\top	\top	\vdash	\top	\neg
GNATCATCHER	VINCENT	BANDUCCI	Kern															1							
HILLFIELD	VINCENT	SOLEMINT	Los Angeles															1 1				\top			\Box
	PRANGE COUNTY		Orange														1 1	1							\Box
JUBILEE	VISTA	MARASCHINO	Riverside	1																					
KICKAPOO TRAIL	DEVERS	YUCCA	San Bernardino				\perp										1 1	1					\perp	\perp	
	DRANGE COUNTY	MODENA	Orange				\perp			\perp								1				4		44	
LA GRANDE	VISTA	ARCHLINE	San Bernardino	\perp		\perp	\perp	_	\perp	\bot	\perp	lacksquare			\perp		1			\perp	\bot	\bot	\perp	\bot	\perp
MAMBA	VINCENT	NORTHOAKS	Los Angeles					_		+		\blacksquare								\perp	\blacksquare	+	\vdash	+	
MCKEVETT	VENTURA	MCKEVETT P.T.	Ventura	\vdash	_	\vdash	\vdash	_	\vdash	+	\rightarrow	$oldsymbol{\perp}$	_	_	+		_	1 1	\perp	\perp	-	+	₩	\bot	-
METTLER	VINCENT	CUMMINGS	Kern	-		-		_		-	-	_			-	-	-	-		-	-	-	-	-	-
MOCCASIN MORELLO	VINCENT	NORTH OAKS MARASCHINO	Los Angeles Riverside		_	\vdash	+	_	\vdash	+	+	-	_	-	++	+	+	_	\vdash		+	+	+	+	+
MORONGO	DEVERS	MORONGO P.T.	San Bernardino	_	-	\vdash	+	_		_	_	\blacksquare	_	_	_		1 1	1		+	-	_	\vdash	+	+
	DRANGE COUNT	LASLOMAS	Orange	-	_	-	-	_		-	_	_		_	_		44	4		_	_	+	_	+	-
NAPOLEON	VISTA	MARASCHINO	Riverside	1	1	\vdash	+			_	+	\blacksquare				+	•	_			_	+	\vdash	+	+
	DRANGE COUNT	MODENA	Orange		_		-	_	_	_	_	-		_	_	_	_	1		_	_	-	-	-	$\overline{}$
ONBORD	MIRALOMA		range;Riverside;San Bernardir	00													1 1	4				+		+	+
	DRANGE COUNT	LASLOMAS	Orange	ř		-	\blacksquare	-	-	+	+	-		_	-		_	1	-		$\overline{}$	-	-	-	$\overline{}$
PETIT	VENTURA	WAKEFIELD	Ventura														1	1 1						+	
PHEASANT	DEVERS	PHEASANT P.T.	Riverside	1			\top			\top						\Box						\top			\Box
PYLE	VENTURA	WAKEFIELD	Ventura														1								
PYTHON	VINCENT	NORTH OAKS	Los Angeles														1 1	2 2				\perp			\Box
RACER	VINCENT	NORTH OAKS	Los Angeles															1 1							
RAINBOW	VENTURA	SOMIS	Ventura			ш	\perp I		\perp	\perp	\perp	\perp				\perp	1	1 1			\perp	\perp	\perp	\perp	ш
RANIER	VISTA	MARASCHINO	Riverside	1			\perp																		
REJADA	VENTURA	ROYAL	Ventura	1			\perp			+	\perp						1 1	1 1				4	_	_	
ROUNDEL	VISTA	MARASCHINO	Riverside		\perp	\vdash	\perp		\perp	\perp	\perp	\perp	\perp	\perp	\perp	\perp	_		\vdash	\perp	\perp	+	\vdash	+	
	DRANGE COUNTY	ONEILL	Orange	1			-	_		+	+	_	_		++	-	_1	1	-	+	-	+	-	+	_
SADDLEBACK	DEVERS	BANNING	Riverside	7		\vdash	\perp	_	\vdash	\perp	+	\perp				Н	_		\vdash	\perp	\perp	+	₩	+	+
SAGINAW SAUNDERS	RECTOR	BIG CREEK 4	Fresno;Madera								+									+		-	+	+	-
	VALLEY DRANGE COUNTY	IDYLLWILD MODENA	Riverside				+			+	+	\blacksquare			+	н		-		+		+	\vdash	+	+
STRATHERN	VENTURA	MOORPARK	Orange Ventura			\vdash	+	-			+	+			+		1 1	1 1		+	+	+	+	+	+
	DRANGE COUNTY	MODENA	Ventura Orange	4			+				+				_		1 1	1 1		_		-	-	+	-
TANAGER	VINCENT	BANDUCCI	Urange Kern				+			+							1 1	1 1		+		+	+	+	+
VASQUEZ	VINCENT	SOLEMINT	Los Angeles														111	1 1				-		+	\blacksquare
YOSEMITE	VENTURA	SANTA SUSANA	Ventura	1	+	\vdash	+	+	\vdash	+	+	+	+	+	++		11	1 1		++	+	+	+	+	+
ZENDA	RECTOR	LORAINE	Kern				+											1 1							
ZONE	VENTURA	MOORPARK	Ventura														1 1	1 1				-			\Box
												•				_					•				

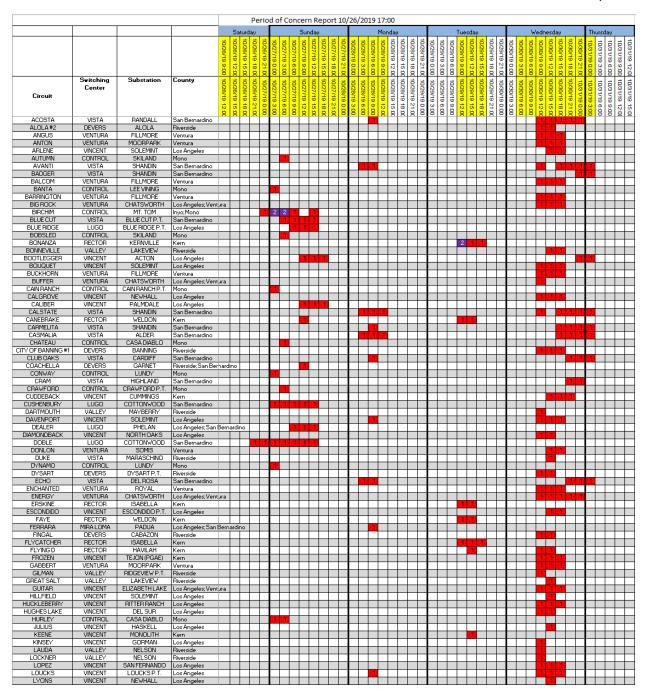


SCE PSPS Post Event Report October 21 to October 26, 2019

SABRINA	CONTROL	BISHOP CREEK NO.2	Inyo	\Box					1	П					П	П		П		\top
SAGINAW	RECTOR	BIG CREEK 4	Fresno;Madera								1	1								
SANCHO	VINCENT	SOUTHWIND	Kern	$\neg \neg$		П		П	1	1 1	1				$\neg \neg$	П	Т	П	П	\top
SAND CANYON	VINCENT	SOLEMINT	Los Angeles										1 1	1						
SAWPIT	VISTA	ARROWHEAD	San Bernardino	$\neg \neg$		\top		П		1	1				\Box	П		П	П	\top
SEAFORTH	LUGO	HESPERIA	San Bernardino							1	1									
SHOVEL	VINCENT	ACTON	Los Angeles					П				1	1 1	1	1	П		\Box		
SINKER	CONTROL	SINKER P.T.	Inyo					1	1											
SKI	CONTROL	CASA DIABLO	Mono		П			П	1						П	П		П		
SKYHI	LUGO	LUCERNE	San Bernardino						1	1	1									
SLOPE	CONTROL	MINARET	Mono	\Box				П	1	$\neg \neg$					П	П		П	П	
SNOWDRIFT	CONTROL	MINARET	Mono						1						\Box			\Box		
STEARNS	VENTURA	SANTA SUSANA	Ventura			\top		П		$\neg \neg$			1 1	1	1			\top		
STRATHERN	VENTURA	MOORPARK	Ventura					П		\neg			1 1	1	1			П		
STUBBY	DEVERS	BANNING	Riverside					П		\Box			1			П		\Box		
SUTT	VISTA	DEL ROSA	San Bernardino							\neg			1 1	1	\Box			П		
SWEETWATER	VISTA	SHANDIN	San Bernardino	\Box		\Box		П		$\neg \neg$				1	П	П		П	П	\Box
TAHQUITZ	VALLEY	TAHQUITZ P.T.	Riverside										1	1						
TAIWAN	DRANGE COUNT	MODENA	Orange			\Box		П		\neg			1	1	П	П		П	П	
TANAGER	VINCENT	BANDUCCI	Kern					П		\neg			1 1	1	1			П		
TAPO	VENTURA	SANTA SUSANA	Ventura					П		\Box			1 1	1				\Box		
TEMPEST	VINCENT	MIDWIND	Kern					П	1	1 1					\Box			П	П	
TETLEY	VISTA	HUSTON	San Bernardino						1	1 1	_									
TIMBER CANYON	VENTURA	FILLMORE	Ventura										1 1							
TOLL	DEVERS	WHITEWATER	Riverside								1 1									
TUFA	CONTROL	LUNDY	Mono						1 1											
TWINLAKES	VENTURA	SANTA SUSANA	Ventura										1 1	1	1					
TWINPEAKS	VISTA	BURNT MILL	San Bernardino							1 1										
VARGAS	VISTA	SHANDIN	San Bernardino										1	1				П		
VASQUEZ	VINCENT	SOLEMINT	Los Angeles							-		1	1 1	1				П		
VERDEMONT	VISTA	CALECTRIC	San Bernardino			\Box		П			1		1 1	1	П	П		П	П	
VERDUGO	MESA	LA CANADA	Los Angeles										1		\Box					
VETERANS	VINCENT	SAN FERNANDO	Los Angeles										1	1						
VIENTO	VINCENT	MONOLITH	Kern										1 1							
YOSEMITE	VENTURA	SANTA SUSANA	Ventura					Т		\Box			1 1	1	\top	П		\Box		
ZENDA	RECTOR	LORAINE	Kern										1 1	1						
ZONE	VENTURA	MOORPARK	Ventura					\Box		\Box			1 1	1						



LAUDA	VALLEY	NELSON	Piverside
LOCKNER	VALLEY	NELSON	Riverside
LOPEZ	VINCENT	SANFERNANDO	Los Angeles 1 1 1 1
LOUCKS	VINCENT	LOUCKS P.T.	Los Angeles 1 1 1
MAMBA	VINCENT	NORTH OAKS	Los Angeles
MCKEVETT METTLER	VENTURA VINCENT	MCKEVETT P.T. CUMMINGS	Ventura V
MIDDLE ROAD	VENTURA	SATICOY	Kern 1 2 2 2 2 2 2 2 2 2 2
MORA	VISTA	RANDALL	Ventura San Bernardino
MORONGO	DEVERS	MORONGO P.T.	San Bernardino
MUSTANG	RECTOR	ISABELLA	Kern
NAPOLEON	VISTA	MARASCHINO	Riverside 111
NORTHPARK	VISTA	SHANDIN	San Bernardino 1 1 1 1 1 1 1 1
OLIVER	VALLEY	ALESSANDRO	Riverside
ONBORD PENSTOCK	MIRA LOMA LUGO	JEFFERSON AQUEDUCT	Orange;Riverside;San Bernardino 1 1 San Bernardino 1 1 1 1 1 1 1 1 1 1 1 1 1 1 1 1 1 1 1
PETIT	VENTURA	WAKEFIELD	Jan bernardino Ventura
PHEASANT	DEVERS	PHEASANT P.T.	Riverside
PICK	VINCENT	ACTON	Los Angeles 11 1
PICKENS	MESA	LA CANADA	Los Angeles 1 1 1
PINWHEEL	VINCENT	NORTHWIND	Kern
POPPET FLATS	DEVERS	CABAZON	Riverside 1
PRONGHORN PUFF	VINCENT	DEL SUR MIDWIND	Los Angeles Kern
PURCHASE	DEVERS	OUTLET P.T.	Nein Riverside
PYLE	VENTURA	WAKEFIELD	Inversione Ventura
PYTHON	VINCENT	NORTHOAKS	Los Angeles
RAINBOW	VENTURA	SOMIS	Ventura 1 1 1 1
RANKIN	RECTOR	WALKER BASIN	Kern 1 1 1
RED BOX	MESA	RED BOX P.T.	Los Angeles 1 1 1
REJADA RESORT	VENTURA VALLEY	ROYAL NELSON	Ventura 1 1 1 1 Piwerside 1 1 1 1 1
REVERSE PEAK	CONTROL	JUNE LAKE	niverside Mono
RHINEDOLLAR	CONTROL	POOLE	Mono
ROBINSON CREEK	CONTROL	BRIDGEPORT	Mono 1
SADDLEBACK	DEVERS	BANNING	Riverside 1 1 1
SAGINAW	RECTOR	BIG CREEK 4	Fresno;Madera
SANCHO	VINCENT	SOUTHWIND	Kern 1 1 1
SAND CANYON	VINCENT	SOLEMINT NELSON	Los Angeles 11 1
SAVORY SAWPIT	VALLEY	ARROWHEAD	Riverside 1 1 1 1 1 1 1 1 1 1 1 1 1 1 1 1 1 1 1
SEAFORTH	LUGO	HESPERIA	San Bernardino
SEYMOUR	VISTA	SANTA ANA RIVER 1	San Bernardino
SHOVEL	VINCENT	ACTON	Los Angeles 1 1 1 1 1 1 1 1 1 1 1 1 1 1 1 1 1 1 1
SINKER	CONTROL	SINKER P.T.	Inyo Inyo
SKYHI	LUGO	LUCERNE	San Bernardino 1111 1 1 1
STEARNS STEEL	VENTURA VALLEY		Ventura 1 1 1 1 1 Piverside 1 1 1 1
STORES	DEVERS	OUTLET P.T.	niverside Riverside
STRATHERN	VENTURA	MOORPARK	Ventura
STUBBY	DEVERS	BANNING	Riverside Time In the Indian I
SUTT	VISTA	DEL ROSA	San Bernardino 1 1 1 1
SWEETWATER	VISTA	SHANDIN	San Bernardino 1 1 1 1 1 1
TAHQUITZ	VALLEY	TAHQUITZ P.T.	Riverside
TAIWAN TANAGER	DRANGE COUNTY VINCENT	MODENA BANDUCCI	Orange 1 1 1 1 1 1 1 1 1 1 1 1 1 1 1 1 1 1 1
TAPO	VENTURA	SANTA SUSANA	Nen Ventura
TEMPEST	VINCENT	MIDWIND	Kern
TETLEY	VISTA	HUSTON	San Bernardino 1 1 1 1 1 1 1 1 1 1 1 1 1 1 1 1 1 1 1
TIMBER CANYON	VENTURA	FILLMORE	Ventura 1 1 1 1 1 1 1 1 1 1 1 1 1 1 1 1 1 1 1
TOLL	DEVERS	WHITEWATER	Riverside 1 1 1
TUFA	CONTROL	LUNDY CANTA CLICANA	Mono III
TWINLAKES TWINPEAKS	VENTURA VISTA	SANTA SUSANA BURNT MILL	Ventura 1 1 1 1 1 1 1 San Bernardino 1 1 1 1 1 1 1 1 1
UTE	LUGO	GOLDHILL	Oar Demardino
VARGAS	VISTA	SHANDIN	San Bernardino
VASQUEZ	VINCENT	SOLEMINT	Los Angeles
VERDEMONT	VISTA	CALECTRIC	San Bernardino 1 1 1 1 1 1 1 1 1 1 1 1 1 1 1 1 1 1 1
VERDUGO	MESA	LA CANADA	Los Angeles
VETERANS	VINCENT	SAN FERNANDO	Los Angeles
VIENTO WINERY	VINCENT VALLEY	MONOLITH PAUBA	Kern 1 1 1 Piverside 1 1 1
YOSEMITE	VALLEY	SANTA SUSANA	riverside Ventura
ZENDA			
	RECTOR	LORAINE	
ZONE		LORAINE	Kern 1 1 1 1 Ventura 1 1 1 1



MAMBA I	VINCENT	I NORTHOAKS	Los Angeles	
MANIFOLD	RECTOR	BIG CREEK 3	Los Angeles Fresno	
MARCUS	VINCENT	HASKELL	Los Angeles	
METTLER	VINCENT	CUMMINGS	Kern	
MORA	VISTA	RANDALL	San Bernardino 1	1 1 1 1
MORGANSTEIN	VENTURA	MOORPARK	Ventura Ventura	1
MORITZ	VISTA	HUSTON	San Bernardino 1 1 1	
NAPOLEON	VISTA	MARASCHINO	Riverside 1 1 1	
NEARGATE	VINCENT	NEWHALL	Los Angeles	
NORTHPARK OLIVER	VISTA VALLEY	SHANDIN ALESSANDRO	San Bernardino 1 1 1	
PENSTOCK	LUGO	ACCOMINDED	Riverside	4 4
PETIT	VENTURA	WAKEFIELD	San Demandino	
PHEASANT	DEVERS	PHEASANT P.T.	Riverside	
PICK	VINCENT	ACTON	Los Angeles 1	
PICKLE MEADOWS	CONTROL	BRIDGEPORT	Mono	
PINWHEEL	VINCENT	NORTHWIND	Kern 1	
POPPET FLATS	DEVERS	CABAZON	Riverside 1 1	
PRONGHORN	VINCENT	DEL SUR	Los Angeles 1	
PUFF PYLE	VINCENT	MIDWIND WAKEFIELD	Kern 1	
PYTHON	VENTURA VINCENT	NORTH OAKS	Ventura 1 1 1	
RAINBOW	VENTURA	SOMS	Los Angeles 11 1 Ventura	
BANKIN	RECTOR	WALKER BASIN	ventua Kern	
RED BOX	MESA	RED BOX P. T.	Los Angeles	
REJADA	VENTURA	ROYAL	Ventura	
REVERSE PEAK	CONTROL	JUNE LAKE	Mono Mono	
RHINEDOLLAR	CONTROL	POOLE	Mono 1 1 1	
ROBINSON CREEK	CONTROL	BRIDGEPORT	Mono Mono	
SABRINA		BISHOP CREEK NO.:		
SADDLEBACK SAGEHEN	DEVERS CONTROL	BANNING ZACK	Riverside	4
SAGINAW	RECTOR	BIG CREEK 4	Mono	
SANCHO	VINCENT	SOUTHWIND	Kern 1	
SAND CANYON	VINCENT	SOLEMINT	Los Angeles 111	
SAVORY	VALLEY	NELSON	Riverside 1	
SAWPIT	VISTA	ARROWHEAD	San Bernardino 1111	
SEAFORTH	LUGO	HESPERIA	San Bernardino 1 1 1 1 1 1 1 1 1 1 1	
SHOVEL	VINCENT	ACTON	Los Angeles 1 1 1 1 1 1 1 1 1 1 1 1 1 1 1 1 1 1 1	1 1 1 1
SINKER	CONTROL	SINKER P.T.	Inyo Inyo	
SITZMARK SKI	CONTROL	SKILAND CASA DIABLO	Mono 1 1 1	
SKYHI	LUGO	LUCERNE	San Bernardino 1 1 1 1 1 1 1 1 1 1 1 1 1 1 1 1 1 1 1	
SLALOM	CONTROL	SKILAND	San Demision of the Control of the C	
SLOPE	CONTROL	MINARET	Mono 111	
SNOWDRIFT	CONTROL	MINARET	Mono 111	
STEEL	VALLEY	RIDGEVIEW P.T.	Riverside 1 1 1	1
STEVENSON	RECTOR	BIG CREEK 2	Fresno;Madera 1 1 1	
STORES	DEVERS	OUTLET P.T.	Riverside 1 1 1	
STRATHERN STUBBY	VENTURA DEVERS	MOORPARK BANNING	Ventura Piverside	
SUTT	VISTA	DEL ROSA	San Bernardino 111	
SWEETWATER	VISTA	SHANDIN	San Bernardino	1 1 1
TAHQUITZ	VALLEY	TAHQUITZ P.T.	Riverside 1	
TAPO	VENTURA	SANTA SUSANA	Ventura 1	
TEMPEST	VINCENT	MIDWIND	Kern 1	
TETLEY	VISTA	HUSTON	San Bernardino 1 1 1 1 1 1 1 1 1 1 1 1 1 1 1 1 1 1 1	
TIMBER CANYON	VENTURA	FILLMORE	Ventura	
TITAN TOLL	VINCENT DEVERS	LITTLE ROCK WHITEWATER	Los Angeles	
TROUT	CONTROL	CASA DIABLO	Mono	
TRUMPET	VINCENT	ELIZABETH LAKE	Los Angeles	
TUFA	CONTROL	LUNDY	Mono 1111	
TWINPEAKS	VISTA	BURNT MILL	San Bernardino 1 1 1 1 1 1 1 1 1 1 1 1 1 1 1 1 1 1 1	
VARGAS	VISTA	SHANDIN	San Bernardino 1	1 1 1 1
VASQUEZ	VINCENT	SOLEMINT	Los Angeles 1	
VERDEMONT	VISTA	CALECTRIC	San Bernardino 1 1 1 1	
VETERANS	VINCENT	SANFERNANDO	Los Angeles Los Angeles	
VIENTO YOSEMITE	VINCENT VENTURA	MONOLITH SANTA SUSANA	Kern Ventura	
ZENDA	RECTOR	LORAINE	ventura	
ZONE	VENTURA	MOORPARK	Nemi Ventura	
IDLE CALECTRIC-VICTO			San Bernardino	
CONTROL-PLANT 3-P	LANT 4		Inyo Inyo	

AMETHYST	VISTA	ARCHLINE	San Bernardino 1 1 1
ANACONDA	VINCENT	NORTH OAKS	Los Angeles 11 1
APPLETON	VENTURA	ROYAL	Ventura
ATENTO	DRANGE COUNT	VIEJO	Orange; Riverside 1 1 1 1 1 1 1 1 1 1 1 1 1 1 1 1 1 1 1
ATMORE	VENTURA	WAKEFIELD	Ventura
BEAR VALLEY	VISTA	ZANJA	San Bernardino San Bernardino
BERKSHIRE	MESA	ARROYO	Los Angeles
CAMP	RECTOR	KERN RIVER 1	Kern
CASTRO	VENTURA	WAKEFIELD	Ventura 111
CHOLLA	DEVERS	MESCALERO P.T.	Ventura San Bernardino
COBRA	VINCENT	NORTH OAKS	
			Los Angeles 11 1
CONDOR	VINCENT	BANDUCCI	Kern 1 2 1 1 1 1
COPPERHEAD	VINCENT	NORTHOAKS	Los Angeles 1 1 1
COTTONMOUTH	VINCENT	NORTH OAKS	Los Angeles 1 1 1 1 1 1 1 1 1 1 1 1 1 1 1 1 1 1 1
CRESCENTA	MESA	GOULD	Los Angeles 1 1 1 1
CROSBY	MESA	FAIR OAKS	Los Angeles 1
DEVILS GATE	MESA	ARROYO	Los Angeles 1
DINELY	VINCENT	CORRECTION	Kern 1 1 1 1 1
DOLORES	MESA	DOLORES P.T.	Los Angeles
ERRINGER	VENTURA	ROYAL	Ventura
ESTABAN	VENTURA	SOMIS	Ventura 1 1 1 1 1 1 1 1 1 1 1 1 1 1 1 1 1 1 1
GALAHAD	VENTURA	LATIGO	Los Angeles; Ventura
GALCIT	MESA	ARROYO	Los Angeles
GILLIBRAND	VENTURA	SANTA SUSANA	Los argeres Ventura
GNATCATCHER	VINCENT	BANDUCCI	venura Kern
GORGE	MESA	ARROYO	
			Los Angeles
GRAPEVINE PEAK		SRAPEVINE PEAK P.	
	DRANGE COUNT		Orange 1 1 1
JARVIS	MESA	DALTON	Los Angeles
KICKAPOO TRAIL	DEVERS	YUCCA	San Bernardino 111
KINNELOA	MESA	EATON	Los Angeles 1
KOREA	DRANGE COUNT	MODENA	Orange 1
LAMANDA	MESA	EATON	Los Angeles
MALOY	VENTURA	SATICOY	Ventura 1 1
MCKEVETT	VENTURA	MCKEVETT P.T.	Ventura
MEBANE	RECTOR	MEBANE P.T.	Kern
MOCCASIN	VINCENT	NORTHOAKS	Los Angeles
MONARCH	VENTURA	ROYAL	Ventura
MORONGO	DEVERS	MORONGO P.T.	San Bernardino 1111
	DRANGE COUNT	MODENA	January Corange 11 1
ONBORD	MIRALOMA	JEFFERSON	
			Orange; Riverside; San Bernardino
PEARCE	VENTURA	PIERPONT	Ventura 1 1
PICKENS	MESA	LA CANADA	Los Angeles
PURCHASE	DEVERS	OUTLET P.T.	Riverside
RACER	VINCENT	NORTHOAKS	Los Angeles
RAVINE	MESA	ARROYO	Los Angeles
READY	VENTURA	SANMIGUEL	Ventura
RICARDO	VENTURA	SANMIGUEL	Ventura
ROCKCREEK	CONTROL	SHERWIN	Mono Mono
ROCKWELL	VISTA	TENNESSEE	San Bernardino III
ROYCE	MESA	ARROYO	Los Angeles
	DRANGE COUNT		Orange
SECO	MESA	ARROYO	Los Angeles
SEXTON	VENTURA	SATICOY	Los nigeres
SIAM	DRANGE COUNT	MODENA	ventura Orange
STEARNS	VENTURA	SANTA SUSANA	
			Ventura 1 1 1 1 1 1 1 1 1 1 1 1 1 1 1 1 1 1 1
	DRANGE COUNT	MODENA	Orange 1 1 1
TANAGER	VINCENT	BANDUCCI	Kern 1 1 1 1 1 1 1 1 1 1 1 1 1 1 1 1 1 1 1
TEJON	VINCENT	NEENACH	Kern;Los Angeles
THACHER	VENTURA	OJAI	Ventura 1 1 1
TOLA	MESA	ARROYO	Los Angeles
TWINLAKES	VENTURA	SANTA SUSANA	Ventura 1 1 1 1 1 1 1 1 1 1 1 1 1 1 1 1 1 1 1
VERDUGO	MESA	LA CANADA	Los Angeles 1 1 1 1 1
WAPELLO	MESA	FAIR OAKS	Los Angeles

<END APPENDIX A>

Appendix B Public Safety Partner Notifications

Sample LNO Messaging

Initial PSPS Messaging

PLEASE REPLACE "TITLE" ABOVE WITH THE FOLLOWING PRIOR TO SENDING: Subject Line: Important Information from SCE – Possible Public Safety Power Shutoff (PSPS) in [COUNTY NAME] on [DATE]

This message is from the Southern California Edison Liaison Officer for official use by local government officials.

Due to projected weather conditions, SCE is exploring options for a potential Public Safety Power Shutoff (PSPS) of electrical circuits in High Fire Risk Areas (HFRA) serving portions of some cities and unincorporated areas in [COUNTY NAME] County as early as [DATE].

Please note that while these areas may already be experiencing weather-related outages, SCE has not proactively shut off power at this time.

PSPS LNO -- remember to attach the filtered chart for this specific county to this notification before sending.

Please refer to the attached file for the notification status for circuits in your county.

For your reference, PDF and GIS circuit maps may be found at www.sce.com/maps. Please look at the left-hand navigation links for a drop-down menu for this specific PSPS event to view maps for the circuits listed above. You may also find all HFRA maps, by County, and a list of circuits by jurisdiction to assist your planning efforts.

SCE has activated an Incident Management Team (IMT) to monitor conditions. The actual onset of weather conditions and other circumstances beyond our control may impact coordination and notification efforts. As such, there is a possibility that a PSPS event could be called sooner than anticipated, additional circuits could be impacted, or conditions could change, resulting in shutoffs no longer being considered for one or more circuits. We will attempt to notify you as conditions change.

SCE is also notifying customers on the impacted circuits to inform them about the potential shutoff to give them time to prepare.

For customers in these areas who are experiencing a weather-related or other unplanned repair outage not related to PSPS, SCE crews are working safely and as quickly as possible to restore service.

Please Note: Weather forecasts on radio and television may provide differing information. SCE is relying on forecast data provided by in-house meteorologists.

If you have any questions, please call 855-683-9067 to leave a message and we will return your call shortly. This number is for government agencies only. The Incident Management Team (IMT) Liaison Officer can be reached by email at SCELiaisonOfficer@sce.com. The public should call 800-611-1911 or visit www.sce.com if they have questions.

Again, no Public Safety Power Shutoffs have been initiated by SCE at this time.

Updated Conditions Messaging

PLEASE REPLACE THE "TITLE" ABOVE WITH THE FOLLOWING PRIOR TO SENDING: Subject Line: Important Information from SCE – Possible Public Safety Power Shutoff in [XX] hours in [COUNTY NAME].

This message is from the Southern California Edison Liaison Officer for official use by local government officials.

SCE is continuing to monitor weather conditions and continues exploring options for a potential Public Safety Power Shutoff (PSPS) of electrical circuits in High Fire Risk Areas (HFRA) for cities and unincorporated areas in [COUNTY NAME].

Please note that while these areas may already be experiencing weather-related outages, SCE has not proactively shut off power at this time.

[LNO-note that you may use the UPDATE template to add and remove as well as confirm ongoing status on the PSPS Monitor list. You may also use the Update Status feature within Everbridge you you don't have to enter Update info from scratch. Ask Cathy how to use the feature if you are not familiar -- saves lots of time.]

SCE has identified the following HFRA circuits in your County that remain on the PSPS Monitor list:

[CIRCUIT name] Circuit

- Cities
- Unincorporated areas including the communities of [if any]

[CIRCUIT name] Circuit

- Cities
- Unincorporated areas including the communities of [if any]

For your reference, PDF and GIS circuit maps may be found at www.sce.com/maps. Please look at the left-hand navigation links for a drop-down menu for this specific PSPS event to view maps for the circuits listed above. You may also find all HFRA maps, by County, and a list of circuits by jurisdiction to assist your planning efforts.

SCE's Incident Management Team (IMT) continues to monitor conditions. The actual onset of weather conditions and other circumstances beyond our control may impact coordination and notification efforts. As such, there is a possibility that a PSPS event could be called sooner than anticipated, additional circuits could be added, or conditions could change, resulting in shutoffs no longer being considered for one or more circuits. We will attempt to notify you as conditions change.

SCE is also notifying customers on the impacted circuits to inform them about the potential shutoff.

For customers in these areas who are experiencing a weather-related or other unplanned repair outage not related to PSPS, SCE crews are working safely and as quickly as possible to restore service.

Please Note: Weather forecasts on radio and television may provide differing information. SCE is relying on forecast data provided by in-house meteorologists.

If you have any questions, please call 855-683-9067 to leave a message and we will return your call shortly. This number is for government agencies only. The Incident Management Team (IMT) Liaison Officer can be reached by email at SCELiaisonOfficer@sce.com. The public should call 800-611-1911 or visit www.sce.com if they have questions.

Again, no Public Safety Power Shutoffs have been initiated by SCE at this time.

Imminent Shut-Down Messaging

PLEASE REPLACE "TITLE" ABOVE WITH THE FOLLOWING PRIOR TO SENDING: Subject Line: Important Information from SCE – IMMINENT SHUTDOWN in [COUNTY NAME].

This message is from the Southern California Edison Liaison Officer for official use by our local governments.

Due to forecasted fire weather conditions, **SCE may proactively turn off power within the next 1 to 4 hours** for a Public Safety Power Shutoff (PSPS) in your area though it may occur earlier or later depending on actual weather conditions.

- [CIRCUIT name] Circuit
 - City of xxx
 - Unincorporated communities including xxx

For your reference, PDF and GIS circuit maps may be found at www.sce.com/maps. Please look at the left-hand navigation links for a drop-down menu for this specific PSPS event to view maps for the circuits listed above. You may also find all High Risk Fire Area (HFRA) maps, by County, and a list of circuits by jurisdiction to assist your planning efforts.

SCE has an Incident Management Team (IMT) in place to monitor conditions, coordinate with government agencies, and oversee re-energization once conditions are safe. SCE will provide an update to your agency as conditions change. Please note the actual onset of weather conditions and other circumstances beyond our control may impact coordination and notification efforts.

Please Note: Weather forecasts on radio and television may provide differing information. SCE is relying on forecast data provided by in-house meteorologists.

If you have any questions, please call 855-683-9067 to leave a message and we will return your call shortly. This number is for government agencies only. The IMT Liaison Officer can be reached by email at SCELiaisonOfficer@sce.com. The public should call 800-611-1911 or visit www.sce.com if they have any questions.

De-Energization Messaging

PLEASE REPLACE "TITLE" ABOVE WITH THE FOLLOWING PRIOR TO SENDING: Subject Line: Important Information from SCE – Power shut off to the [COUNTY NAME] area at [xx] time due to weather conditions

This message is from the Southern California Edison Liaison Officer for official use by our local governments.

Due to weather conditions, SCE shut off power to circuits in the [COUNTY NAME] area at [xx] time. Impacted circuits and locations are:

[NAME] Circuit

- City Name
- Unincorporated communities including [list unincorporated community names, if any]

SCE is notifying customers on the affected circuits listed above to inform them about the shutoff event.

The following circuit(s) has/have not been de-energized, but remain on SCE's PSPS watch list:

[NAME] Circuit

- City Name
- Unincorporated communities including [list unincorporated community names, if any]

For your reference, PDF and GIS circuit maps may be found at www.sce.com/maps. Please look at the left-hand navigation links for a drop-down menu for this specific PSPS event to view maps for the circuits listed above. You may also find all High Risk Fire Area (HFRA) maps, by County, and a list of circuits by jurisdiction to assist your planning efforts.

SCE has an Incident Management Team (IMT) in place to monitor conditions, coordinate with government agencies, and oversee re-energization once conditions are safe. SCE will provide an update to your agency as conditions change. Please note the actual onset of weather conditions and other circumstances beyond our control may impact coordination and notification efforts.

SCE understands the inconvenience of shutting off electric service. This Public Safety Power Shutoff (PSPS) action was taken due to safety concerns for customers and the public in the region. The company's first priority is to protect public safety and the integrity of the electric system serving customers.

At this time, SCE cannot provide an estimate of restoration time. Power will be restored as conditions improve, crews conduct inspections, and determine it is safe to re-energize lines.

For customers in these areas who are experiencing a weather-related or other unplanned repair outage not related to PSPS, SCE crews are working safely and as quickly as possible to restore service.

Please Note: Weather forecasts on radio and television may provide differing information. SCE is relying on forecast data provided by in-house meteorologists.

If you have any questions, please call 855-683-9067 to leave a message and we will return your call shortly. This number is for government agencies only. The IMT Liaison Officer can be reached by email at SCELiaisonOfficer@sce.com. The public should call 800-611-1911 or visit www.sce.com if they have any questions.

Re-Energization Messaging

PLEASE REPLACE THE "TITLE" ABOVE WITH THE FOLLOWING PRIOR TO SENDING: Subject Line: Important SCE information – PSPS power Re-Energization in progress in [COUNTY NAME]

This message is from the Southern California Edison Liaison Officer for official use by local government officials.

On [DATE and TIME], SCE initiated a Public Safety Power Shutoff (PSPS) for a [portion] of the XXX and XXX circuit(s) in the xxxxx area in [COUNTY NAME] due to weather conditions in High Fire Risk Areas.

[Remember to group and send messages by County and list each Circuit still in play, separated into those being re-energized and those remaining out - delete this reminder before sending!]

SCE crews have inspected the lines and determined it was safe to **RE-ENERGIZE** the following circuit(s). SCE will notify customers that power has been turned back on.

[NAME] Circuit

- City Name
- Unincorporated communities including [list unincorporated community names, if any]

The following circuit(s) remain **DE-ENERGIZED**.

[NAME] Circuit

- City Name
- Unincorporated communities including [list unincorporated community names, if any]

The following circuit(s) **REMAIN** on SCE's PSPS watch list:

[NAME] Circuit

- City Name
- Unincorporated communities including [list unincorporated community names, if any]

For your reference, PDF and GIS circuit maps may be found at www.sce.com/maps. Please look at the left-hand navigation links for a drop-down menu for this specific PSPS event to view maps for the circuits listed above. You may also find all High Risk Fire Area (HFRA) maps, by County, and a list of circuits by jurisdiction to assist your planning efforts.

SCE's Incident Management Team (IMT) continues to monitor conditions and coordinate with government agencies. We will continue to update your agency as conditions change.

For customers in these areas who are experiencing a weather-related or other unplanned repair outage not related to PSPS, SCE crews are working safely and as quickly as possible to restore service.

Please Note: Weather forecasts on radio and television may provide differing information. SCE is relying on forecast data provided by in-house meteorologists.

If you have any questions, please call 855-683-9067 to leave a message and we will return your call shortly. This number is for government agencies only. The IMT Liaison Officer can be reached by email SCELiaisonOfficer@sce.com. The public should call 800-611-1911 or visit www.sce.com if they have questions.

Averted Messaging

PLEASE REPLACE "TITLE" ABOVE WITH THE FOLLOWING PRIOR TO SENDING: Subject Line: Important Information from SCE – Public Safety Power Shutoff (PSPS) AVERTED in [COUNTY NAME] County

This message is from the Southern California Edison Liaison Officer for official use by local government officials.

As you may be aware, Public Safety Power Shutoff (PSPS) was considered for circuit(s) in your county. Due to improved weather conditions, PSPS has been AVERTED.

Please refer to the attached file for a list of circuit status.

SCE has also begun notifying customers of the PSPS cancellation.

For your reference, PDF and GIS circuit maps may be found at www.sce.com/maps. Please look at the left-hand navigation links for a drop-down menu for this specific PSPS event to view maps for the circuits listed above. You may also find all HFRA maps, by county, and a list of circuits, by jurisdiction, to assist your planning efforts.

For customers in these areas who are experiencing a weather-related or other unplanned repair outage not related to PSPS, SCE crews are working safely and as quickly as possible to restore service.

Please note: Weather forecasts on radio and television may provide differing information. SCE is relying on forecast data provided by in-house meteorologists.

If you have any questions, please call 855-683-9067 to leave a message and we will return your call shortly. This number is for government agencies only. The Incident Management Team (IMT) Liaison Officer can be reached by email at SCELiaisonOfficer@sce.com. The public should call 800-611-1911 or visit www.sce.com if they have questions.

<END APPENDIX B>

Appendix C Customer Notifications

Notification Events, Number and Type of Customers

_ A		В	С	D	E	F	G	Н	1	J	K	L	М
				Communica	tions for Mo	onday 10/	21/19						
2			CL	STOMER MESSAG	SING						CRITICA	L CARE CUS	TOMERS
DAT		IME SEN T	Communication	Circuits	Residential Unassigned	Essential	Major	Medical Baseline	Critical	TOTALS	Delivered	Undelivered	Grand Total
10/21/	2019 1	12:25	10/12/19 _ALLCLEAR_10/21_15circuits	ATENTO	2,283	3	94	46	7	2,433	7		7
10/21/	2019 1	12:25	10/12/19 _ALLCLEAR_10/21_15circuits	CALSTATE	572		42	2	1	617	1		1
5 10/21/	2019 1	12:25	10/12/19 _ALLCLEAR_10/21_15circuits	CARMELITA	2,156		35	47	9	2,247	9		9
10/21/	2019 1	12:25	10/12/19_ALLCLEAR_10/21_15circuits	CLARINET	1642	2	88	24	6	1,762	6		6
3 10/21/	2019 1	12:25	10/12/19 _ALLCLEAR_10/21_15circuits	CONCEPCION	201	1	38			240			0
10/21/	2019 1	12:25	10/12/19 _ALLCLEAR_10/21_15circuits	COPY	14					14			0
0 10/21/	2019 1	12:25	10/12/19 _ALLCLEAR_10/21_15circuits	ELAINE	33					33			0
1 10/21/	2019 1	12:25	10/12/19_ALLCLEAR_10/21_15circuits	ENCHANTED	313		48	12	2	375	2		2
2 10/21/	2019 1	12:25	10/12/19 _ALLCLEAR_10/21_15circuits	RED MOUNTAIN	296	1	55			352			0
3 10/21/	2019 1	12:25	10/12/19_ALLCLEAR_10/21_15circuits	RINCON	62		1			63			0
4 10/21/	2019 1	12:25	10/12/19 _ALLCLEAR _10/21 _15circuits	SEACLIFF	1,099		87	3	1	1,190	1		1
5 10/21/	2019 1	12:25	10/12/19 _ALLCLEAR_10/21_15circuits	SHEFFIELD	1,668		43	13	1	1,725	1		1
6 10/21/	2019 1	12:25	10/12/19 _ALLCLEAR_10/21_15circuits	TAPO	1,280		49	24	5	1,358	5		5
7 10/21/	2019 1	12:25	10/12/19 _ALLCLEAR_10/21_15circuits	TICO	1,872		80	30	8	1,990	8		8
8 10/21/	2019 1	12:25	10/12/19 _ALLCLEAR_10/21_15circuits	VARGAS	1,560		35	37	12	1,644	12		12
9				Totals	15,051	7	695	238	52	16,043	52	-	52

A B C	υ				Н	- 1	J	K	L	M
		ations for Tu	esday 10	22/19						
	STOMER MESSA	GING						CRITICA	L CARE CUS	TOMERS
TIME DATE SEN Communication T	Circuits	Residential Unassigned	Essential	Major	Medical Baseline	Critical	TOTALS	Delivered	Undelivered	Grand Total
10/22/2019 12:50 10/21/19 Activation 48HR 67 Circuits [A-L] 10/22/19	ACOSTA	1139	1	63	36	4	1243	4		4
10/22/2019 12:50 10/21/19 Activation_48HR_67 Circuits [A-L]_10/22/19	ALEXANDER	586		9	10	3	608	3		3
10/22/2019 12:50 10/21/19 Activation_48HR_67 Circuits [A-L]_10/22/19	AMETHYST	1441		24	50	8	1523	8		8
L0/22/2019 12:50 10/21/19 Activation_48HR_67 Circuits [A-L]_10/22/19	ANGUS	1508	1	57	17	3	1586	3		3
10/22/2019 12:50 10/21/19 Activation_48HR_67 Circuits [A-L]_10/22/19	ANTON	237		46	1	1	285	1		1
10/22/2019 12:50 10/21/19 Activation_48HR_67 Circuits [A-L]_10/22/19	ARAPAH0	1035		17	17	5	1074	5		5
10/22/2019 12:50 10/21/19 Activation_48HR_67 Circuits [A-L]_10/22/19	AVANTI	1413	1	99	42	10	1565	10		10
10/22/2019 12:50 10/21/19 Activation_48HR_67 Circuits [A-L]_10/22/19	BADGER	1958		63	40	12	2073	12		12
10/22/2019 12:50 10/21/19 Activation_48HR_67 Circuits [A-L]_10/22/19	BALCOM	1476	1	45	12	2	1536	2		2
10/22/2019 12:50 10/21/19 Activation_48HR_67 Circuits [A-L]_10/22/19	BARRINGTON	573		48	8	2	631	2		2
10/22/2019 12:50 10/21/19 Activation_48HR_67 Circuits [A-L]_10/22/19	BAZOOKA	988		54	17	9	1068	9		9
10/22/2019 12:50 10/21/19 Activation_48HR_67 Circuits [A-L]_10/22/19	BENCH	1502		62	52	11	1627	11		11
10/22/2019 12:50 10/21/19 Activation_48HR_67 Circuits [A-L]_10/22/19	BERKLEY	757		10	15	2	784	2		2
10/22/2019 12:50 10/21/19 Activation_48HR_67 Circuits [A-L]_10/22/19	BLACKFOOT	1143		37	15	4	1199	4		4
10/22/2019 12:50 10/21/19 Activation_48HR_67 Circuits [A-L]_10/22/19	BLUE CUT	225		64	4		293			
10/22/2019 12:50 10/21/19 Activation_48HR_67 Circuits [A-L]_10/22/19	BONANZA	1142	12	63	21	5	1243	5		5
L0/22/2019 12:50 10/21/19 Activation_48HR_67 Circuits [A-L]_10/22/19	BONNEVILLE	314		25	3		342			
L0/22/2019 12:50 10/21/19 Activation_48HR_67 Circuits [A-L]_10/22/19	BOOTLEGGER	1398		61	28	10	1497	10		10
10/22/2019 12:50 10/21/19 Activation_48HR_67 Circuits [A-L]_10/22/19	BOUQUET	681	7	24	20	2	734	2		2
10/22/2019 12:50 10/21/19 Activation_48HR_67 Circuits [A-L]_10/22/19	CALIENTE	1627		18	45	9	1699	8	1	9
10/22/2019 12:50 10/21/19 Activation_48HR_67 Circuits [A-L]_10/22/19	CALSTATE	572		42		1	617	1		1
10/22/2019 12:50 10/21/19 Activation_48HR_67 Circuits [A-L]_10/22/19	CANEBRAKE	751		12	25	9	797	9		9
10/22/2019 12:50 10/21/19 Activation_48HR_67 Circuits [A-L]_10/22/19	CARMELITA	2155		35	47	9	2246	9		9
10/22/2019 12:50 10/21/19 Activation_48HR_67 Circuits [A-L]_10/22/19	CASMALIA	1846		126	42	7	2021	7		7
10/22/2019 12:50 10/21/19 Activation_48HR_67 Circuits [A-L]_10/22/19	CASTRO	2304	5	49	20	4	2382	4		4
10/22/2019 12:50 10/21/19 Activation_48HR_67 Circuits [A-L]_10/22/19	CHAWA	1895		56	60	17	2028	17		17
10/22/2019 12:50 10/21/19 Activation_48HR_67 Circuits [A-L]_10/22/19	CHILLON	551		6	8	1	566	1		1
10/22/2019 12:50 10/21/19 Activation_48HR_67 Circuits [A-L]_10/22/19	CLARINET	1643	2	88	23	6	1762	6		6
10/22/2019 12:50 10/21/19 Activation_48HR_67 Circuits [A-L]_10/22/19	CLUB OAKS			2			2			
10/22/2019 12:50 10/21/19 Activation_48HR_67 Circuits [A-L]_10/22/19	COACHELLA		1	2			3			
10/22/2019 12:50 10/21/19 Activation_48HR_67 Circuits [A-L]_10/22/19	COLA	702		7	12	4	725	4		4
10/22/2019 12:50 10/21/19 Activation_48HR_67 Circuits [A-L]_10/22/19	CONDOR	1374		48	34	8	1464	8		8
10/22/2019 12:50 10/21/19 Activation_48HR_67 Circuits [A-L]_10/22/19	CRESTLINE	725		10	7		742			
10/22/2019 12:50 10/21/19 Activation_48HR_67 Circuits [A-L]_10/22/19	CUDDEBACK	315		6	3		324			
10/22/2019 12:50 10/21/19 Activation_48HR_67 Circuits [A-L]_10/22/19	DAVENPORT	1384	1	37	23	13	1458	12	1	13
10/22/2019 12:50 10/21/19 Activation_48HR_67 Circuits [A-L]_10/22/19	DINELY		1	1			2			
10/22/2019 12:50 10/21/19 Activation_48HR_67 Circuits [A-L]_10/22/19	DYSART	72		2	2		76			
10/22/2019 12:50 10/21/19 Activation_48HR_67 Circuits [A-L]_10/22/19	EASTER	1516		71	42	12	1641	12		12
10/22/2019 12:50 10/21/19 Activation_48HR_67 Circuits [A-L]_10/22/19	ECHO	1688		13	59	10	1770	10		10
10/22/2019 12:50 10/21/19 Activation_48HR_67 Circuits [A-L]_10/22/19	ENCHANTED	313		48	12	2	375	2		2
L0/22/2019 12:50 10/21/19 Activation_48HR_67 Circuits [A-L]_10/22/19	ENERGY	1699	4	83	16	5	1807	5		5
L0/22/2019 12:50 10/21/19 Activation_48HR_67 Circuits [A-L]_10/22/19	ESTABAN	1978		89	53	9	2129	9		9

_ A	В С	D	E	F	G	Н	1	J	K	L	М
57 10/22/2019	12:50 10/21/19 Activation_48HR_67 Circuits [A-L]_10/22/19	FAYE	715		3	19	13	750	13		13
58 10/22/2019	12:50 10/21/19 Activation 48HR 67 Circuits [A-L] 10/22/19	FINGAL	774	1	20	25	8	828	8		8
59 10/22/2019		FROZEN			1			1			
70 10/22/2019		GABBERT	2242		79	23	2	2346	2		2
71 10/22/2019		GILMAN	5		10			15			
72 10/22/2019		GOODNER	845		24	6	2	877	2		2
73 10/22/2019		GREAT SALT	484		24	11	1	520	1		1
74 10/22/2019		GUNSITE	2		3			5			
75 10/22/2019		GUST	890		20	19	2	931	2		2
76 10/22/2019		HARRIER	1980	4	58	20	9	2071	9		9
77 10/22/2019		HELICOPTER	2586		31	47	12	2676	12		12
78 10/22/2019		HERO	1300		110	33	9	1452	9		9
76 10/22/2019	12.30 10/21/13 ACTIVATION_46HK_07 CITCUITS [A-L]_10/22/13	HORSE			1		-	1	-		
70 10/22/2010	12:50 10/21/19 Activation 48HR 67 Circuits [A-L] 10/22/19	MOUNTAIN						·			1
79 10/22/2019			157	2	7	4		170			
30 10/22/2019		HUCKLEBERRY	1118		53	19	4	1198	4		4
31 10/22/2019		HUGHES LAKE	824	4	46	15	2	887	2		2
32 10/22/2019		JARVIS	315		6	10		325			
33 10/22/2019		JOB	44		6	4		50			
34 10/22/2019		KIMBERLY		4	_						
35 10/22/2019		KINSEY	61	4	54 55	70		119			
36 10/22/2019		LA GRANDE	1495		55	70	9	1629	9		9
37 10/22/2019		LAUDA			1			1			
38 10/22/2019		LEBER	175		4	3	1	183	1		1
39 10/22/2019		LOCKNER	1448		23	42	9	1522	9		9
90 10/22/2019		LOPEZ	1395	2	56	13	1	1467	1		1
91 10/22/2019		LOUCKS	56					56			
92 10/22/2019	12:50 10/21/19 Activation_48HR_65 Circuits [M-Z]_10/22/19	MACY	665		6	4	2	677	2		2
93 10/22/2019	12:50 10/21/19 Activation_48HR_65 Circuits [M-Z]_10/22/19	MAMBA	2017	1	116	22	2	2158	2		2
94 10/22/2019	12:50 10/21/19 Activation_48HR_65 Circuits [M-Z]_10/22/19	MCKEVETT	282		4	1	2	289	2		2
95 10/22/2019	12:50 10/21/19 Activation_48HR_65 Circuits [M-Z]_10/22/19	METTLER	487		9	15	3	514	3		3
96 10/22/2019	12:50 10/21/19 Activation_48HR_65 Circuits [M-Z]_10/22/19	MIDDLE ROAD	377		33			410			
97 10/22/2019		MORA	2342	1	67	45	5	2460	5		5
98 10/22/2019	12:50 10/21/19 Activation 48HR 65 Circuits [M-Z] 10/22/19	MORITZ	1901		48	43	2	1994	2		2
99 10/22/2019	12:50 10/21/19 Activation 48HR 65 Circuits [M-Z] 10/22/19	MOUNTAIN	245		1	13	2	261	2		2
00 10/22/2019	12:50 10/21/19 Activation 48HR 65 Circuits [M-Z] 10/22/19	MUFFIN	1459		79	10	3	1551	3		3
01 10/22/2019	12:50 10/21/19 Activation 48HR 65 Circuits [M-Z] 10/22/19	NAPA	1078		40	34	5	1157	5		5
02 10/22/2019		NAPOLEON	978	3	29	48	14	1072	14		14
03 10/22/2019		NATIONS	489		10	10	5	514	5		5
04 10/22/2019		NORTHPARK	2066	3	58	46	6	2179	6		6
05 10/22/2019		OAK GLEN	1436	4	38	40	7	1525	7		7
06 10/22/2019		OLIVER	5	<u> </u>	2		-	7			1
07 10/22/2019		PAWNEE	2125	2	40	43	23	2233	23		23
08 10/22/2019		PERRIS	563		22	11	3	599	3		3
			619		8	20	2	650	2		3
09 10/22/2019		PERSHING	1002	4	64	6	3	1074	4		3
10 10/22/2019		PETIT	168	- 1	3	2	2	1074	1		1
11 10/22/2019		PHEASANT							2		2
12 10/22/2019	12:50 10/21/19 Activation_48HR_65 Circuits [M-Z]_10/22/19	PICK	921	2	34	27	3	987	3		3

_ A	В	D	E	F	G	н	1	J	K	L	М
13 10/22/2019	12:50 10/21/19 Activation_48HR_65 Circuits [M-Z]_10/22/19	POPPET FLATS	582		45	21	4	652	4		4
14 10/22/2019	12:50 10/21/19 Activation_48HR_65 Circuits [M-Z]_10/22/19	POTATO	1527		43	35	8	1613	8		8
15 10/22/2019	12:50 10/21/19 Activation_48HR_65 Circuits [M-Z]_10/22/19	POWER	783		14	11	5	813	4	1	5
16 10/22/2019	12:50 10/21/19 Activation_48HR_65 Circuits [M-Z]_10/22/19	PURCHASE	147		90	1		238			
17 10/22/2019	12:50 10/21/19 Activation_48HR_65 Circuits [M-Z]_10/22/19	PYLE	335		29	2		366			
18 10/22/2019	12:50 10/21/19 Activation 48HR 65 Circuits [M-Z] 10/22/19	PYTHON	1342	3	45	28	7	1425	7		7
19 10/22/2019	12:50 10/21/19 Activation_48HR_65 Circuits [M-Z]_10/22/19	RAINBOW	349		44	6		399			
20 10/22/2019		RANKIN	89		1			90			
21 10/22/2019	12:50 10/21/19 Activation 48HR 65 Circuits [M-Z] 10/22/19	RED BOX	21	1	7			29			
22 10/22/2019	12:50 10/21/19 Activation 48HR 65 Circuits [M-Z] 10/22/19	REJADA	970	1	54	7	3	1035	3		3
23 10/22/2019	12:50 10/21/19 Activation 48HR 65 Circuits [M-Z] 10/22/19	RESORT	1		6			7			
24 10/22/2019	12:50 10/21/19 Activation 48HR 65 Circuits [M-Z] 10/22/19	RYE	1003		41	26	5	1075	5		5
25 10/22/2019	12:50 10/21/19 Activation 48HR 65 Circuits [M-Z] 10/22/19	SADDLEBACK	7		2			9			
26 10/22/2019	12:50 10/21/19 Activation 48HR 65 Circuits [M-Z] 10/22/19	SAGE	400		8	5	1	414	1		1
27 10/22/2019	12:50 10/21/19 Activation 48HR 65 Circuits [M-Z] 10/22/19	SAND CANYON	2072	2	73	52	8	2207	8		8
28 10/22/2019		SANTORINI	1282		32	58	7	1379	7		7
29 10/22/2019		SAVORY	1536		55	50	7	1648	7		7
30 10/22/2019		SCALP	227		18	5	1	251	1		1
31 10/22/2019		SEELEY	710		8	14	3	735	3		3
32 10/22/2019		SESPE	18					18			
	12:50 10/21/19 Activation 48HR 65 Circuits [M-Z] 10/22/19	SEYMOUR			3			3			
	12:50 10/21/19 Activation 48HR 65 Circuits [M-Z] 10/22/19	SHOVEL	734	1	25	14	2	776	2		2
	12:50 10/21/19 Activation_48HR_65 Circuits [M-Z]_10/22/19	SKYLAND	826		6	12	3	847	3		3
	12:50 10/21/19 Activation 48HR 65 Circuits [M-Z] 10/22/19	SOGGY	898		21	26	7	952	7		7
	12:50 10/21/19 Activation_48HR_65 Circuits [M-Z]_10/22/19	SONOMA	1698	2	39	50	11	1800	11		11
	12:50 10/21/19 Activation 48HR 65 Circuits [M-Z] 10/22/19	STEEL	11	1	22			34			
	12:50 10/21/19 Activation 48HR 65 Circuits [M-Z] 10/22/19	STORES	467		69	4	1	541	1		1
	12:50 10/21/19 Activation 48HR 65 Circuits [M-Z] 10/22/19	STRATHERN	2539		82	34	3	2658	3		3
	12:50 10/21/19 Activation 48HR 65 Circuits [M-Z] 10/22/19	STUBBY	1		5			6			
	12:50 10/21/19 Activation 48HR 65 Circuits [M-Z] 10/22/19	SUTT	1705	1	45	51	5	1807	5		5
	12:50 10/21/19 Activation_48HR_65 Circuits [M-Z]_10/22/19	SWEETWATER	2148		85	41	11	2285	11		11
	12:50 10/21/19 Activation_48HR_65 Circuits [M-Z]_10/22/19	TAHQUITZ	121		9	2	1	133	1		1
	12:50 10/21/19 Activation 48HR 65 Circuits [M-Z] 10/22/19	TAIWAN	564	1	112	18		695			
16 10/22/2019		TANAGER	1469		10	46	13	1538	13		13
17 10/22/2019		TETLEY	788		54	16	3	861	3		3
18 10/22/2019		THACHER	2050	1	71	18	4	2144	4		4
19 10/22/2019		TIMBER CANYON	665		24	5	1	695	1		1
50 10/22/2019		TWIN PEAKS	1		1			2			
10,22,2013	12.30 10/21/13 Activation_401N_03 Circuits [W-2]_10/22/13	VALLEY OF THE	609		5	10		624			
51 10/22/2019	12:50 10/21/19 Activation 48HR 65 Circuits [M-Z] 10/22/19	MOON									
	12:50 10/21/19 Activation 48HR 65 Circuits [M-Z] 10/22/19	VARGAS	1560		35	37	12	1644	12		12
	12:50 10/21/19 Activation 48HR 65 Circuits [M-Z] 10/22/19	VERDEMONT			10			10			
54 10/22/2019		VETERANS	1923	2	24	18	5	1972	5		5
55 10/22/2019		VIENTO	2899		114	75	18	3106	18		18
56 10/22/2019		WILSON CREEK	1881		25	54	14	1974	13	1	14
57 10/22/2019		WOBEGONE	1097		18	29	8	1152	8	-	8
58 10/22/2019		ZENDA	309		5	8	-	322			
10/22/2019	12.30 10/21/13 ACTIVATION_40HK_03 CITCUITS [W-2]_10/22/19	ZEINDA						522			

i9 1	10/22/2019	15:30	10/21/19 Activation_48HR_SKYBORNE Circuits_10/22/19	SKYBORNE	209		10	1	1	221			
Ю				Totals	125,335	87	4,672	2,646	578	133,318	573	4	577

Communications for Tuesday 10/22/19 @ 1830

			TOMER MESSAG		ty TOTELTTO	<i>y</i> (6)				CDITIC	AL CARE CUS	TOMEDS
		COS	OWER WESSAG	ING						CKITICA	AL CARE CUS	TOWERS
DATE	TIME SENT	Communication	Circuits	Residential Unassigned	Essential	Major	Medical Baseline	Critical	TOTALS	Delivered	Undelivered	Grand Total
10/22/2019	18:30	10/21/19 Activation_48HR_ 19 Circuits_10/22/19	ARABIA	1874		38	51	6	1969	6		6
10/22/2019	18:30	10/21/19 Activation_48HR_ 19 Circuits_10/22/19	BUCKHORN	2274		99	22	3	2398	3		3
10/22/2019	18:30	10/21/19 Activation_48HR_ 19 Circuits_10/22/19	CAREY			8	15	7	871	7	1	6
10/22/2019	18:30	10/21/19 Activation_48HR_ 19 Circuits_10/22/19	CEDAR PINES	228		6	3		237	0		0
10/22/2019	18:30	10/21/19 Activation_48HR_ 19 Circuits_10/22/19	COWEN			13	18	1	675	1		1
10/22/2019	18:30	10/21/19 Activation_48HR_ 19 Circuits_10/22/19	DARTMOUTH	1220		62	40	12	1334	12		12
10/22/2019	18:30	10/21/19 Activation_48HR_ 19 Circuits_10/22/19	ELLIOT			15	6	1	485	1		1
10/22/2019	18:30	10/21/19 Activation_48HR_ 19 Circuits_10/22/19	GARNER			26	11	5	915	5		5
10/22/2019	18:30	10/21/19 Activation_48HR_ 19 Circuits_10/22/19	GREEN VALLEY	369	1	3	7	3	383	3		3
10/22/2019	18:30	10/21/19 Activation_48HR_ 19 Circuits_10/22/19	KIRBY	1653		67	27	16	1763	16	1	15
10/22/2019	18:30	10/21/19 Activation_48HR_ 19 Circuits_10/22/19	OBSERVATORY	•		1			5	0		0
10/22/2019	18:30	10/21/19 Activation_48HR_ 19 Circuits_10/22/19	PRONGHORN	817	9	22	19	2	869	2		2
10/22/2019	18:30	10/21/19 Activation_48HR_ 19 Circuits_10/22/19	RAISIN	1688		42	39	9	1778	9		9
10/22/2019	18:30	10/21/19 Activation_48HR_ 19 Circuits_10/22/19	RECYCLE			1			1	0		0
10/22/2019	18:30	10/21/19 Activation_48HR_ 19 Circuits_10/22/19	TEJON			29	10	3	487	3		3
10/22/2019	18:30	10/21/19 Activation_48HR_ 19 Circuits_10/22/19	TIVO		6	34			60	0		0
10/22/2019	18:30	10/21/19 Activation_48HR_ 19 Circuits_10/22/19	YOSEMITE		5	65	36	4	1318	4		4
10/22/2019	18:30	10/21/19 Activation_48HR_ 4 Circuits (Midnight Impact 10-25-1	BROADCAST	3	2	8			13	0		0
10/22/2019	18:30	10/21/19 Activation_48HR_ 4 Circuits (Midnight Impact 10-25-1	CRAM			42	43	7	1315	7		7
10/22/2019	18:30	10/21/19 Activation_48HR_ 4 Circuits (Midnight Impact 10-25-1	RUSTIC	2941	2	88	56	7	3094	7	1	6
10/22/2019	18:30	10/21/19 Activation_48HR_ 4 Circuits (Midnight Impact 10-25-1	SEYMOUR			3			3	0		0
			Totals	18,787	25	672	403	86	19,973	86	3	83

		Commun	ications for V	Vednesday '	10/23/19 (@ 1400						
		CUSTOME	R MESSAGING							CRITICA	L CARE CUS	TOMERS
	TIME SEN T	Communication	Circuits	Residential Unassigned	Essential	Major	Medical Baseline	Critical	TOTALS	Delivered	Undelivered	Grand Total
10/23/2019	13:00	10/21/19 Activation_48HR_43 Circuits [A-Z]_10/23/19	ABACUS	2285	1	47	56	14	2403	14		14
10/23/2019	13:00	10/21/19 Activation_48HR_43 Circuits [A-Z]_10/23/19	ATENTO	2284	3	94	46	7	2434	7		7
10/23/2019	13:00	10/21/19 Activation_48HR_43 Circuits [A-Z]_10/23/19	BEAR VALLEY	29			1		30			0
10/23/2019	13:00	10/21/19 Activation_48HR_43 Circuits [A-Z]_10/23/19	BIG FALLS	135		9	3		147			0
10/23/2019	13:00	10/21/19 Activation_48HR_43 Circuits [A-Z]_10/23/19	BIG ROCK	2826		47	48	9	2930	9		9
10/23/2019	13:00	10/21/19 Activation_48HR_43 Circuits [A-Z]_10/23/19	CAESAR	2307		47	47	7	2408	6	1	7
10/23/2019	13:00	10/21/19 Activation_48HR_43 Circuits [A-Z]_10/23/19	CAMP ANGELUS	289		8	7		304			0
10/23/2019	13:00	10/21/19 Activation_48HR_43 Circuits [A-Z]_10/23/19	CAMP BALDY	159		3	2		164			0
10/23/2019	13:00	10/21/19 Activation_48HR_43 Circuits [A-Z]_10/23/19	CARLET	1729	1	50	41	8	1829	8		8
10/23/2019	13:00	10/21/19 Activation_48HR_43 Circuits [A-Z]_10/23/19	CHARIOT	2188		90	32	7	2317	7		7
10/23/2019	13:00	10/21/19 Activation_48HR_43 Circuits [A-Z]_10/23/19	CONCEPCION	201	1	38			240			0
10/23/2019	13:00	10/21/19 Activation_48HR_43 Circuits [A-Z]_10/23/19	CONFERENCE	18		1	1		20			0
10/23/2019	13:00	10/21/19 Activation_48HR_43 Circuits [A-Z]_10/23/19	CRAM	1223		42	43	7	1315	7		7
10/23/2019	13:00	10/21/19 Activation_48HR_43 Circuits [A-Z]_10/23/19	CRESCENTA	2421		46	31	4	2502	4		4
10/23/2019	13:00	10/21/19 Activation_48HR_43 Circuits [A-Z]_10/23/19	CROSBY	540		7	9	1	557	1		1
10/23/2019	13:00	10/21/19 Activation_48HR_43 Circuits [A-Z]_10/23/19	CRUMP	417	1	11	11		440			0
10/23/2019	13:00	10/21/19 Activation_48HR_43 Circuits [A-Z]_10/23/19	DE MILLE	242		3	3	1	249	1		1
10/23/2019	13:00	10/21/19 Activation_48HR_43 Circuits [A-Z]_10/23/19	DOBLE	1		1			2			0
10/23/2019	13:00	10/21/19 Activation_48HR_43 Circuits [A-Z]_10/23/19	FERRARA	1625	1	78	53	10	1767	8	2	10
10/23/2019	13:00	10/21/19 Activation_48HR_43 Circuits [A-Z]_10/23/19	GALAHAD	1850	1	135	12	4	2002	4		4
10/23/2019	13:00	10/21/19 Activation_48HR_43 Circuits [A-Z]_10/23/19	GUITAR	134	2	119			255			0
10/23/2019	13:00	10/21/19 Activation_48HR_43 Circuits [A-Z]_10/23/19	HANDY	1204		35	46	5	1290	5		5
10/23/2019	13:00	10/21/19 Activation_48HR_43 Circuits [A-Z]_10/23/19	HOVATTER	1408		52	50	14	1524	14		14
10/23/2019	13:00	10/21/19 Activation_48HR_43 Circuits [A-Z]_10/23/19	ICE HOUSE	11					11			0
10/23/2019	13:00	10/21/19 Activation_48HR_43 Circuits [A-Z]_10/23/19	IRAN	1533		39	34	5	1611	5		5
10/23/2019	13:00	10/21/19 Activation_48HR_43 Circuits [A-Z]_10/23/19	JENKS LAKE	138		10			148			0
10/23/2019	13:00	10/21/19 Activation_48HR_43 Circuits [A-Z]_10/23/19	JULIUS	3021	1	37	39	9	3107	9		9
10/23/2019	13:00	10/21/19 Activation_48HR_43 Circuits [A-Z]_10/23/19	KOREA	1553		32	32	8	1625	8		8
10/23/2019	13:00	10/21/19 Activation_48HR_43 Circuits [A-Z]_10/23/19	LEMONADE	1485		37	50	5	1577	5		5
10/23/2019	13:00	10/21/19 Activation_48HR_43 Circuits [A-Z]_10/23/19	MARCUS	1416		31	34	3	1484	3		3
10/23/2019	13:00	10/21/19 Activation_48HR_43 Circuits [A-Z]_10/23/19	NEPAL	983		22	27	4	1036	4		4
10/23/2019	13:00	10/21/19 Activation_48HR_43 Circuits [A-Z]_10/23/19	NERO	1997	1	40	45	6	2089	6		6
10/23/2019	13:00	10/21/19 Activation_48HR_43 Circuits [A-Z]_10/23/19	PICKENS	1426		36	10	2	1474	2		2
10/23/2019	13:00	10/21/19 Activation_48HR_43 Circuits [A-Z]_10/23/19	SIAM	2049	1	31	30	9	2120	9		9
10/23/2019	13:00	10/21/19 Activation_48HR_43 Circuits [A-Z]_10/23/19	SPANADA	1070		25	25	7	1127	7		7
10/23/2019	13:00	10/21/19 Activation_48HR_43 Circuits [A-Z]_10/23/19	TENNECO	4586	1	75	71	14		14		14
10/23/2019	13:00	10/21/19 Activation_48HR_43 Circuits [A-Z]_10/23/19	TOGA	2030		33	38	6	2107	6		6
10/23/2019	13:00	10/21/19 Activation_48HR_43 Circuits [A-Z]_10/23/19	TWIN LAKES	2146		32	36	10		10		10
10/23/2019	13:00	10/21/19 Activation_48HR_43 Circuits [A-Z]_10/23/19	VASQUEZ	2152	1	22	52	8	2235	8		8
10/23/2019	13:00	10/21/19 Activation_48HR_43 Circuits [A-Z]_10/23/19	WEESHA	52					52			0

10022019 1300 13019 Authority _ 13019 20019	А	R	C	υ	E	F	G	Н	1	J	K	L	M
1922/1911 3345 102/1918 Antonion, 24/8F, 27 Cornicol SeAL, 102/2919 AUDITOR Antonion, 24/8F, 27 Cornicol SeAL, 102/2919 AUDITOR Antonion, 24/8F, 27 Cornicol SeAL, 102/2919 AUDITOR Antonion, 24/8F, 27 Cornicol SeAL, 102/2919 AUDITOR Antonion, 24/8F, 27 Cornicol SeAL, 102/2919 AUDITOR Antonion, 24/8F, 27 Cornicol SeAL, 102/2919 AUDITOR Antonion, 24/8F, 27 Cornicol SeAL, 102/2919 AUDITOR Antonion, 24/8F, 27 Cornicol SeAL, 102/2919 AUDITOR 27/8F, 24/8F, 27 Cornicol SeAL, 102/2919 AUDITOR 27/8F, 24/8F, 27 Cornicol SeAL, 102/2919 AUDITOR 27/8F, 24/8F, 27 Cornicol SeAL, 102/2919 AUDITOR 27/8F, 24/8F, 27 Cornicol SeAL, 102/2919 AUDITOR 27/8F, 24/8F, 2	10/23/2019	13:00	10/21/19 Activation_48HR_43 Circuits [A-Z]_10/23/19	YOSEMITE	1209	5	65	36	4	1319	4		4
1922/09/10 1346 102/19 A. Farbation, 244R, 72 Controls (AAL, 102/19 AACHONER) 597 9 10 3 609 3 13 102/2019 1346	10/23/2019	13:00	10/21/19 Activation_48HR_43 Circuits [A-Z]_10/23/19	ZONE	1149		56	23	3	1231	3		3
1902/2019 1345 1907/19 Achieller, 2948, 7.2 Cromits Part, 1902/19 ABURD 1599 1 7 7 17 7 3 1597 3 1597	10/23/2019	13:45	10/21/19 Activation_24HR_72 Circuits [A-K]_10/23/19	ACOSTA	1139	1	63	36	4	1243	4		4
1902/1901 1345 102/119 Achtellon, 244R, 7.2 Crounis [A-H., 102/19] MAGIS 1509 1 57	10/23/2019	13:45	10/21/19 Activation_24HR_72 Circuits [A-K]_10/23/19	ALEXANDER	587		9	10	3	609	3		3
1902/2019 1346 100/119 Activation 248PT, 2 COURD MAI, 100/2019 AMBUR 1972 38 51 6 1976 6 6 6 6 6 6 6 6 6	10/23/2019	13:45	10/21/19 Activation_24HR_72 Circuits [A-K]_10/23/19	AMETHYST	1441		24	51	8	1524	8		8
1902/2019 13.46 10/2119 Activation_24FF, 72 COMB FAT, 10/2219 AREBIN 1972 38 51 6 1907 5 5 5 5 5 5 5 5 5	10/23/2019	13:45	10/21/19 Activation_24HR_72 Circuits [A-K]_10/23/19	ANGUS	1509	1	57	17	3	1587	3		3
10022019 1346 1002119 Activation_2 JEMP_7 Z CHOMB PAT_1002319 ARE PER 1644 36 36 6 1652 5 1 1 1 1 1 1 1 1 1	10/23/2019	13:45	10/21/19 Activation_24HR_72 Circuits [A-K]_10/23/19	ANTON	237		46	1	1	285	1		1
10022007 1345 102119 Ashadon, 24HR, 27 Cortical EAR, 120219 ARLENE 1484 38 30 6 1502 5 1 6 10	10/23/2019	13:45	10/21/19 Activation_24HR_72 Circuits [A-K]_10/23/19	ARABIA	1872		38	51	6	1967	6		6
10022019 13.45 202119 Abstration, 24RR, 72 Contact [APL, 102219] BAPON 1413 1 99 42 10 1565 10 10 10022019 13.45 202119 Abstration, 24RR, 72 Contact [APL, 102219] BAPON 1476 1 45 12 2 1536 2 2 10022019 13.45 202119 Abstration, 24RR, 72 Contact [APL, 102219] BAPON 1476 1 45 12 2 1536 2 2 10022019 13.45 202119 Abstration, 24RR, 72 Contact [APL, 102219] BAPON 1476 1 45 12 2 1536 2 2 10022019 13.45 202119 Abstration, 24RR, 72 Contact [APL, 102219] BAPON 1750 1 46 1 2 2 1 538 2 2 10022019 13.45 202119 Abstration, 24RR, 72 Contact [APL, 102219] BAPON 1 1 1 1 1 1 1 1 1 1 1 1 1 1 1 1 1 1	10/23/2019	13:45	10/21/19 Activation_24HR_72 Circuits [A-K]_10/23/19	ARAPAHO	1034		17	18	5	1074	5		5
10022019 1348 102/179 Activation, 24HR, 72 Circuits [A-M_, 102219] SALCOM 1477 146 17 2 1536 2 12 10022019 1349 102/179 Activation, 24HR, 72 Circuits [A-M_, 102219] SALCOM 1477 146 17 2 1536 2 12 12 10022019 1349 102/179 Activation, 24HR, 72 Circuits [A-M_, 102219] SALCOM 1477 146 17 2 1536 2 12 12 10022019 1349 102/179 Activation, 24HR, 72 Circuits [A-M_, 102219] SALCOM 1477 146 17 2 1738 2 2 2 10022019 1349 102/179 Activation, 24HR, 72 Circuits [A-M_, 102219] SALCOM 1478 10022019 1349 102/179 Activation, 24HR, 72 Circuits [A-M_, 102219] SERVLEY 756 110 15 2 1738 2 2 2 10022019 1349 102/179 Activation, 24HR, 72 Circuits [A-M_, 1002319] SALCOM 1478 10022019 1349 102/179 Activation, 24HR, 72 Circuits [A-M_, 1002319] SALEDO 2297 35 44 10 2386 9 1 10 10022019 1349 102/179 Activation, 24HR, 72 Circuits [A-M_, 1002319] SALEDO 2297 35 44 10 2386 9 1 10 10022019 1349 102/179 Activation, 24HR, 72 Circuits [A-M_, 1002319] SONNEYILLE 314 225 3 3442 0 0 10022019 1349 102/179 Activation, 24HR, 72 Circuits [A-M_, 1002319] SONNEYILLE 314 225 3 3442 0 0 10022019 1349 102/179 Activation, 24HR, 72 Circuits [A-M_, 1002319] SOUNLESCER 1397 61 28 10 1406 10 10 10022019 1349 102/179 Activation, 24HR, 72 Circuits [A-M_, 1002319] SOUNLESCER 1397 61 28 10 1406 10 10 10 10 10 10 10	10/23/2019	13:45	10/21/19 Activation_24HR_72 Circuits [A-K]_10/23/19	ARLENE	1484		36	36	6	1562	5	1	6
100232019 1348 102119 Activation, 24HR, 72 Circiust [AHZ, 102319] DALCOM 1476 1 45 12 2 1536 2 2 2 2 2 2 2 2 2 2 2 2 2 2 2 2 2 2	10/23/2019	13:45	10/21/19 Activation_24HR_72 Circuits [A-K]_10/23/19	AVANTI	1413	1	99	42	10	1565	10		10
10232091 13-46 102119 Ashielon _24HR, 72 Circuits [AHL, 102319 BARRINGTON 573 48 9 2 631 2 2 2 2 2 2 2 2 2	10/23/2019	13:45	10/21/19 Activation_24HR_72 Circuits [A-K]_10/23/19	BADGER	1959		63	40	12	2074	12		12
10232019 1345 102119 Advalos 24HR, 72 Circuits AAC, 1023119 BERNEY 756 10 15 2 783 2 2 2 2 2 2 2 2 2	10/23/2019	13:45	10/21/19 Activation_24HR_72 Circuits [A-K]_10/23/19	BALCOM	1476	1	45	12	2	1536	2		2
1023/2019 13.45 1021191 Activation_24HR_7.2 Circuits [A-H102319] BLACKFOOT 1144 37 15 4 1200 4 4 10232019 13.45 1021191 Activation_24HR_7.2 Circuits [A-H102319] BLUE OUT 225 64 4 283 0 10232019 13.45 1021191 Activation_24HR_7.2 Circuits [A-H102319] BLUE OUT 225 64 4 283 0 0 10232019 13.45 1021191 Activation_24HR_7.2 Circuits [A-H102319] BONNEWILLE 314 25 3 342 0 0 10232019 13.45 1021191 Activation_24HR_7.2 Circuits [A-H102319] BONNEWILLE 314 25 3 342 0 0 10232019 13.45 1021191 Activation_24HR_7.2 Circuits [A-H102319] BONUEGEER 1397 51 28 10 1146 10 10 10 10 10 10 10 1	10/23/2019	13:45	10/21/19 Activation_24HR_72 Circuits [A-K]_10/23/19	BARRINGTON	573		48	8	2	631	2		2
1023/2019 13.45 102119 Activation_241R_72 Circuits [A-R_1023119 BLEND 2297 35 44 10 2386 9 1 10 10 10 10 10 10	10/23/2019	13:45	10/21/19 Activation_24HR_72 Circuits [A-K]_10/23/19	BERKLEY	756		10	15	2	783	2		2
1023/2019 1345 1021/19 Achvalton_24RR_72 Circuits [Art_1023/19] BLUE CUT 226 64 4 293 0 1023/2019 1345 1021/19 Achvalton_24RR_72 Circuits [Art_1023/19] BDNTEVILLE 314 255 3 342 0 0 1023/2019 1345 1021/19 Achvalton_24RR_72 Circuits [Art_1023/19] BDNTEVILLE 314 255 3 342 0 0 1023/2019 1345 1021/19 Achvalton_24RR_72 Circuits [Art_1023/19] BDNTEVILLE 314 225 3 342 0 0 1023/2019 1345 1021/19 Achvalton_24RR_72 Circuits [Art_1023/19] BROADCAST 3 2 8 13 0 0 1023/2019 1345 1021/19 Achvalton_24RR_72 Circuits [Art_1023/19] BROADCAST 3 2 8 13 0 0 1023/2019 1345 1021/19 Achvalton_24RR_72 Circuits [Art_1023/19] BUCHORN 2274 99 22 3 2398 3 3 3 3 3 3 3 3 3	10/23/2019	13:45	10/21/19 Activation_24HR_72 Circuits [A-K]_10/23/19	BLACKFOOT	1144		37	15	4	1200	4		4
1023/2019 13.45 10/21/19 Advation_24HR_T2 Circuits [A-R1023/19] BONNEVILLE 314 25 3 3 342 0 10 1023/2019 13.45 10/21/19 Advation_24HR_T2 Circuits [A-R1023/19] BONULET 681 7 24 20 2 734 2 2 2 70 2 2 70 2 2 70 2 2 70 2 2 70 2 2 70 2 2 70 2 2 70 2 2 70 2 2 70 2 2 70 2 2 70 2 2 70 2 2 70 2 2 70 2 2 70 2 2 70 2 2 70	10/23/2019	13:45	10/21/19 Activation_24HR_72 Circuits [A-K]_10/23/19	BLEND	2297		35	44	10	2386	9	1	10
1023/2019 13.45 10/2119 Advisition_24HR_72 Circuits [A-K]_10/2319 BOOTLEGGER 1397 61 28 10 1496 10 10 10 10 10 10 10 1	10/23/2019	13:45	10/21/19 Activation_24HR_72 Circuits [A-K]_10/23/19	BLUE CUT	225		64	4		293			0
1023/2019 13.45 102119 Activation 24HR, 72 Circuits [A-K], 1022119 BROADCAST 3 2 8 1 13 0 0 1023/2019 13.45 102119 Activation 24HR, 72 Circuits [A-K], 1022119 BROADCAST 3 2 8 1 13 0 0 1023/2019 13.45 102119 Activation 24HR, 72 Circuits [A-K], 1022119 BROADCAST 3 3 2 8 1 13 0 0 1023/2019 13.45 102119 Activation 24HR, 72 Circuits [A-K], 1022119 CARE 1996 22 3 2398 3 3 3 1023/2019 13.45 102119 Activation 24HR, 72 Circuits [A-K], 1022119 CARE 1996 22 4 4 14 1994 11 3 11 3 14 1023/2019 13.45 102119 Activation 24HR, 72 Circuits [A-K], 1022119 CALENTE 1529 118 45 9 1701 9 9 19 1023/2019 13.45 102119 Activation 24HR, 72 Circuits [A-K], 1022119 CALENTE 1529 118 45 9 1701 9 1 9 1023/2019 13.45 102119 Activation 24HR, 72 Circuits [A-K], 1022119 CARE 1996 24 2 1 6 617 1 1 1 1023/2019 13.45 102119 Activation 24HR, 72 Circuits [A-K], 1022119 CARE 1996 24 2 1 6 617 1 1 1 1023/2019 13.45 102119 Activation 24HR, 72 Circuits [A-K], 1022119 CARE 1996 24 2 1 6 617 1 1 1 1 1 1 1 1 1 1 1 1 1 1 1 1	10/23/2019	13:45	10/21/19 Activation_24HR_72 Circuits [A-K]_10/23/19	BONNEVILLE	314		25	3		342			0
1023/2019 13.45 102119 Activation _24HR_72 Circuits [A-K]_1022119 BROADCAST 3 2 8 13 3 3 3 3 3 3 3 3	10/23/2019	13:45	10/21/19 Activation_24HR_72 Circuits [A-K]_10/23/19	BOOTLEGGER	1397		61	28	10	1496	10		10
1023/2019 13.45 1021/19 Activation_24HR_72 Circuits [A-K]_1023/19 BUCKHORN 2274 99 22 3 2388 3 3 3 1023/2019 13.45 1021/19 Activation_24HR_72 Circuits [A-K]_1023/19 CAFE 1906 26 48 14 1994 11 3 14 1023/2019 13.45 1021/19 Activation_24HR_72 Circuits [A-K]_1023/19 CALIENTE 1629 18 45 9 1701 9 9 9 1023/2019 13.45 1021/19 Activation_24HR_72 Circuits [A-K]_1023/19 CALIENTE 1629 18 45 9 1701 9 9 9 1023/2019 13.45 1021/19 Activation_24HR_72 Circuits [A-K]_1023/19 CAREV 840 8 15 8 871 6 2 8 12023/2019 13.45 1021/19 Activation_24HR_72 Circuits [A-K]_1023/19 CAREV 840 8 15 8 871 6 2 8 12023/2019 13.45 1021/19 Activation_24HR_72 Circuits [A-K]_1023/19 CAREV 840 8 15 8 871 6 2 8 19 1023/2019 13.45 1021/19 Activation_24HR_72 Circuits [A-K]_1023/19 CASIMALIA 1847 126 42 7 2022 7 7 7 1023/2019 13.45 1021/19 Activation_24HR_72 Circuits [A-K]_1023/19 CASIRO 2304 5 49 20 4 2382 3 1 4 1023/2019 13.45 1021/19 Activation_24HR_72 Circuits [A-K]_1023/19 CEDAR PINES 228 6 3 237 0 1023/2019 13.45 1021/19 Activation_24HR_72 Circuits [A-K]_1023/19 CHAWA 1896 56 6 1 1023/2019 13.45 1021/19 Activation_24HR_72 Circuits [A-K]_1023/19 CHAWA 1896 56 6 1 1023/2019 13.45 1021/19 Activation_24HR_72 Circuits [A-K]_1023/19 CHAWA 1896 56 6 6 6 6 6 6 6 6	10/23/2019	13:45	10/21/19 Activation_24HR_72 Circuits [A-K]_10/23/19	BOUQUET	681	7	24	20	2	734	2		2
100232019 13.45 10021119 Activation_24HR_72 Circuits [A-H_1022119]	10/23/2019	13:45	10/21/19 Activation_24HR_72 Circuits [A-K]_10/23/19	BROADCAST	3	2	8			13			0
10/23/2019 13.45 10/2119 Adivation_24HR_72 Circuits [A-H_10/2319] CAFE 1906 26 48 14 1994 11 3 14 10/23109 13.45 10/2119 Adivation_24HR_72 Circuits [A-H_10/2319] CALIENTE 1629 18 45 9 1701 9 9 9 9 10/23/2019 13.45 10/2119 Adivation_24HR_72 Circuits [A-H_10/2319] CALIENTE 572 42 2 1 617 1 1 1 1 1 1 1 1 1	10/23/2019			BUCKHORN	2274		99	22	3	2398	3		3
10/23/2019 13:45 10/21/19 Activation_24HR_72 Circuits [A-K_1 10/23/19] CAREY 840 8 15 8 871 6 2 8	10/23/2019	13:45	10/21/19 Activation_24HR_72 Circuits [A-K]_10/23/19	CAFÉ	1906		26	48	14	1994	11	3	14
10/23/2019 13.45 10/21/19 Activation_24HR_72 Circuits [A-K]_10/23/19 CAREY 840 8 15 8 871 6 2 8 10/23/2019 13.45 10/21/19 Activation_24HR_72 Circuits [A-K]_10/23/19 CARMELITA 2156 35 47 9 2247 8 1 9 10/23/2019 13.45 10/21/19 Activation_24HR_72 Circuits [A-K]_10/23/19 CASMALIA 1847 126 42 7 2022 7 7 7 7 7 7 7 7 7	10/23/2019	13:45	10/21/19 Activation_24HR_72 Circuits [A-K]_10/23/19	CALIENTE	1629		18	45	9	1701	9		9
10/23/2019 13.45 10/21/19 Activation_24HR_72 Circuits [A-K_1 10/23/19 CAREY 840 8 15 8 871 6 2 8 10/23/2019 33.45 10/21/19 Activation_24HR_72 Circuits [A-K_1 10/23/19 CARMELITA 2156 35 47 9 2247 8 1 9 10/23/2019 33.45 10/21/19 Activation_24HR_72 Circuits [A-K_1 10/23/19 CASTRO 2304 5 49 20 4 2382 3 1 4 10/23/2019 33.45 10/21/19 Activation_24HR_72 Circuits [A-K_1 10/23/19 CEDAR PINES 228 6 3 227 0 0 10/23/2019 33.45 10/21/19 Activation_24HR_72 Circuits [A-K_1 10/23/19 CEDAR PINES 228 6 3 227 1 0 10/23/2019 33.45 10/21/19 Activation_24HR_72 Circuits [A-K_1 10/23/19 CHAWA 1896 556 60 17 2029 17 17 17 10/23/2019 33.45 10/21/19 Activation_24HR_72 Circuits [A-K_1 10/23/19 CHAWA 1896 556 60 17 2029 17 17 17 10/23/2019 33.45 10/21/19 Activation_24HR_72 Circuits [A-K_1 10/23/19 CHAWA 1896 556 60 17 2029 17 17 17 10/23/2019 33.45 10/21/19 Activation_24HR_72 Circuits [A-K_1 10/23/19 CLARINET 1643 2 88 23 6 1762 6 6 6 6 6 6 6 6 6	10/23/2019	13:45	10/21/19 Activation_24HR_72 Circuits [A-K]_10/23/19	CALSTATE	572		42	2	1	617	1		1
10/23/2019 13:45 10/21/19 Activation_24HR_72 Circuits [A-K]_10/23/19 CASIMALIA 1847 126 42 7 2022 7 7 7 10/23/2019 13:45 10/21/19 Activation_24HR_72 Circuits [A-K]_10/23/19 CASIRO CASIMALIA 1847 126 42 7 2022 7 7 7 7 7 7 7 7 7	10/23/2019			CAREY	840		8	15	8	871	6	2	8
10/23/2019 13.45 10/21/19 Activation_24HR_72 Circuits [A-K_] 10/23/19 CASTRO 10/23/2019			CARMELITA	2156		35	47	9	2247	8	1	9	
10/23/2019 13:45 10/21/19 Activation_24HR_72 Circuits [A-K]_10/23/19 CHAWA 1896 56 60 17 2029 17 17 17 17 10/23/2019 13:45 10/21/19 Activation_24HR_72 Circuits [A-K]_10/23/19 CHAWA 1896 56 60 17 2029 17 17 17 17 10/23/2019 13:45 10/21/19 Activation_24HR_72 Circuits [A-K]_10/23/19 CHILLON 551 6 8 1 566 1 1 1 1 1 10/23/2019 13:45 10/21/19 Activation_24HR_72 Circuits [A-K]_10/23/19 CLUB OAKS 2 88 23 6 1762 6 6 6 1 1 1 1 1 1 1 1 1 1 1 1 1 1 1 1	10/23/2019	13:45	10/21/19 Activation_24HR_72 Circuits [A-K]_10/23/19	CASMALIA	1847		126	42	7	2022	7		7
10/23/2019 13:45 10/21/19 Activation_24HR_72 Circuits [A-K]_10/23/19 CHAWA 1896 56 60 17 2029 17 17 17 10/23/2019 13:45 10/21/19 Activation_24HR_72 Circuits [A-K]_10/23/19 CHILLON 551 6 8 1 566 1 1 1 1 1 1 1 1 1 1 1 1 1 1 1 1 1	10/23/2019	13:45	10/21/19 Activation_24HR_72 Circuits [A-K]_10/23/19	CASTRO	2304	5	49	20	4	2382	3	1	4
10/23/2019 13:45 10/21/19 Activation_24HR_72 Circuits [A-K]_10/23/19 CLARINET 1643 2 88 23 6 1762 6 6 6 6 6 6 6 6 6	10/23/2019	13:45	10/21/19 Activation_24HR_72 Circuits [A-K]_10/23/19	CEDAR PINES	228		6	3		237			0
10/23/2019 13:45 10/21/19 Activation_24HR_72 Circuits [A-K]_10/23/19	10/23/2019	13:45	10/21/19 Activation_24HR_72 Circuits [A-K]_10/23/19	CHAWA	1896		56	60	17	2029	17		17
10/23/2019 13:45 10/21/19 Activation_24HR_72 Circuits [A-K10/23/19	10/23/2019	13:45	10/21/19 Activation_24HR_72 Circuits [A-K]_10/23/19	CHILLON	551		6	8	1	566	1		1
10/23/2019 13:45 10/21/19 Activation_24HR_72 Circuits [A-K]_10/23/19 CUB OAKS 2 2 2 3 3 0 0 0 0 0 0 0 0 0 0 0 0 0 0 0	10/23/2019	13:45	10/21/19 Activation_24HR_72 Circuits [A-K]_10/23/19	CLARINET	1643	2	88	23	6	1762	6		6
10/23/2019 13:45 10/21/19 Activation_24HR_72 Circuits [A-K]_10/23/19 COLA 702 7 12 4 725 4 4 10/23/2019 13:45 10/21/19 Activation_24HR_72 Circuits [A-K]_10/23/19 COMDOR 1374 48 34 8 1464 8 8 10/23/2019 13:45 10/21/19 Activation_24HR_72 Circuits [A-K]_10/23/19 COWEN 643 13 18 1 675 1 1 1 1 1 1 1 1 1	10/23/2019			CLUB OAKS			2			2			0
10/23/2019 13:45 10/21/19 Activation_24HR_72 Circuits [A-K]_10/23/19 CONDOR 1374 48 34 8 1464 8 8 8 1464 8 8 10/23/2019 13:45 10/21/19 Activation_24HR_72 Circuits [A-K]_10/23/19 COWEN 643 13 18 1 675 1 1 1 1 1 675 1 1 1 1 1 675 1 1 1 1 1 675 1 1 1 1 1 675 1 1 1 1 1 1 1 1 1 1 1 1 1 1 1 1 1 1 1	10/23/2019			COACHELLA		1	2			3			0
10/23/2019 13:45 10/21/19 Activation_24HR_72 Circuits [A-K]_10/23/19 CONDOR 1374 48 34 8 1464 8 8 8 10/23/2019 13:45 10/21/19 Activation_24HR_72 Circuits [A-K]_10/23/19 COWEN 643 13 18 1 675 1 1 1 1 1 1 1 1 1 1 1 1 1 1 1 1 1 1 1	10/23/2019	13:45	10/21/19 Activation 24HR 72 Circuits [A-K] 10/23/19	COLA	702		7	12	4	725	4		4
10/23/2019 13:45 10/21/19 Activation_24HR_72 Circuits [A-K]_10/23/19 COWEN 643 13 18 1 675 1 1 10/23/2019 13:45 10/21/19 Activation_24HR_72 Circuits [A-K]_10/23/19 CRESTLINE 725 10 7 742 0 10/23/2019 13:45 10/21/19 Activation_24HR_72 Circuits [A-K]_10/23/19 CUDDEBACK 315 6 3 324 0 10/23/2019 13:45 10/21/19 Activation_24HR_72 Circuits [A-K]_10/23/19 DARTMOUTH 1220 62 40 12 1334 12 12 10/23/2019 13:45 10/21/19 Activation_24HR_72 Circuits [A-K]_10/23/19 DAVENPORT 1385 1 37 23 13 1459 12 1 13 10/23/2019 13:45 10/21/19 Activation_24HR_72 Circuits [A-K]_10/23/19 DINELY 1 1 2 0 10/23/2019 13:45 10/21/19 Activation_24HR_72 Circuits [A-K]_10/23/19 DYSART 72 2 2 76 0 10/23/2019 13:45 10/21/19 Activation_24HR_72 Circuits [A-K]_10/23/19 DYSART 72 2	10/23/2019			CONDOR	1374		48	34	8	1464	8		8
10/23/2019 13:45 10/21/19 Activation_24HR_72 Circuits [A-K]_10/23/19 CRESTLINE 725 10 7 742 0 10/23/2019 13:45 10/21/19 Activation_24HR_72 Circuits [A-K]_10/23/19 CUDDEBACK 315 6 3 324 0 10/23/2019 13:45 10/21/19 Activation_24HR_72 Circuits [A-K]_10/23/19 DARTMOUTH 1220 62 40 12 1334 12 12 10/23/2019 13:45 10/21/19 Activation_24HR_72 Circuits [A-K]_10/23/19 DAVENPORT 1385 1 37 23 13 1459 12 1 13 10/23/2019 13:45 10/21/19 Activation_24HR_72 Circuits [A-K]_10/23/19 DINELY 1 1 2 0 10/23/2019 13:45 10/21/19 Activation_24HR_72 Circuits [A-K]_10/23/19 DYSART 72 2 2 76 0 10/23/2019 13:45 10/21/19 Activation_24HR_72 Circuits [A-K]_10/23/19 EASTER 1514 71 42 12 1639 12 12				COWEN	643		13	18	1	675	1		1
10/23/2019 13:45 10/21/19 Activation_24HR_72 Circuits [A-K]_10/23/19 CUDDEBACK 315 6 3 324 0 10/23/2019 13:45 10/21/19 Activation_24HR_72 Circuits [A-K]_10/23/19 DARTMOUTH 1220 62 40 12 1334 12 12 10/23/2019 13:45 10/21/19 Activation_24HR_72 Circuits [A-K]_10/23/19 DAVENPORT 1385 1 37 23 13 1459 12 1 13 10/23/2019 13:45 10/21/19 Activation_24HR_72 Circuits [A-K]_10/23/19 DINELY 1 1 2 0 10/23/2019 13:45 10/21/19 Activation_24HR_72 Circuits [A-K]_10/23/19 DYSART 72 2 2 76 0 10/23/2019 13:45 10/21/19 Activation_24HR_72 Circuits [A-K]_10/23/19 EASTER 1514 71 42 12 1639 12 12	10/23/2019	13:45	10/21/19 Activation 24HR 72 Circuits [A-K] 10/23/19	CRESTLINE	725		10	7		742			0
10/23/2019 13:45 10/21/19 Activation_24HR_72 Circuits [A-K]_10/23/19 DARTMOUTH 120 62 40 12 1334 12 12 10/23/2019 13:45 10/21/19 Activation_24HR_72 Circuits [A-K]_10/23/19 DAVENPORT 1385 1 37 23 13 1459 12 1 13 10/23/2019 13:45 10/21/19 Activation_24HR_72 Circuits [A-K]_10/23/19 DINELY 1 1 2 0 10/23/2019 13:45 10/21/19 Activation_24HR_72 Circuits [A-K]_10/23/19 DYSART 72 2 2 76 0 10/23/2019 13:45 10/21/19 Activation_24HR_72 Circuits [A-K]_10/23/19 EASTER 1514 71 42 12 1639 12 12	10/23/2019			CUDDEBACK	315		6	3		324			0
10/23/2019 13:45 10/21/19 Activation_24HR_72 Circuits [A-K]_10/23/19 DAVENPORT 1385 1 37 23 13 1459 12 1 13 10/23/2019 13:45 10/21/19 Activation_24HR_72 Circuits [A-K]_10/23/19 DINELY 1 1 2 0 10/23/2019 13:45 10/21/19 Activation_24HR_72 Circuits [A-K]_10/23/19 DYSART 72 2 2 76 0 10/23/2019 13:45 10/21/19 Activation_24HR_72 Circuits [A-K]_10/23/19 EASTER 1514 71 42 12 1639 12 12					1220		62	40	12	1334	12		12
10/23/2019 13:45 10/21/19 Activation_24HR_72 Circuits [A-K]_10/23/19 DINELY 1 1 2 0 10/23/2019 13:45 10/21/19 Activation_24HR_72 Circuits [A-K]_10/23/19 DYSART 72 2 2 76 0 10/23/2019 13:45 10/21/19 Activation_24HR_72 Circuits [A-K]_10/23/19 EASTER 1514 71 42 12 1639 12 12				DAVENPORT	1385	1	37	23	13	1459	12	1	13
10/23/2019 13:45 10/21/19 Activation_24HR_72 Circuits [A-K]_10/23/19 DYSART 72 2 2 76 0 10/23/2019 13:45 10/21/19 Activation_24HR_72 Circuits [A-K]_10/23/19 EASTER 1514 71 42 12 1639 12 12				DINELY		1	1			2			0
10/23/2019 13:45 10/21/19 Activation_24HR_72 Circuits [A-K]_10/23/19 EASTER 1514 71 42 12 1639 12 12					72		2	2		76			0
				EASTER	1514		71	42	12	1639	12		12
					1688		13	59	10	1770	10		10

A	В	C	D	E	F	G	Н	1	J	K	L	М
79 10/23/2019	13:45	10/21/19 Activation_24HR_72 Circuits [A-K]_10/23/19	ELLIOT	463		15	6	1	485	1		1
80 10/23/2019	13:45	10/21/19 Activation_24HR_72 Circuits [A-K]_10/23/19	ENCHANTED	313		48	12	2	375	2		2
81 10/23/2019			ENERGY	1700	4	83	16	5	1808	5		5
82 10/23/2019		10/21/19 Activation_24HR_72 Circuits [A-K]_10/23/19	ESCONDIDO	0	0	0	0	0	0	0		0
83 10/23/2019		10/21/19 Activation_24HR_72 Circuits [A-K]_10/23/19	ESPRESSO	518		14	15	2	549	2		2
84 10/23/2019	_		ESTABAN	1979		89	53	9	2130	9		9
85 10/23/2019			FINGAL	774	1	20	25	8	828	8		8
86 10/23/2019		10/21/19 Activation_24HR_72 Circuits [A-K]_10/23/19	FORTUNE	0	0	0	0	0	0	0		0
87 10/23/2019		10/21/19 Activation_24HR_72 Circuits [A-K]_10/23/19	FROZEN			1		_	1	_		0
88 10/23/2019		10/21/19 Activation_24HR_72 Circuits [A-K]_10/23/19	GARNER	872		26	11	5	914	5		5
89 10/23/2019		10/21/19 Activation_24HR_72 Circuits [A-K]_10/23/19	GILMAN	5		10			15			0
90 10/23/2019		10/21/19 Activation_24HR_72 Circuits [A-K]_10/23/19	GOODNER	845		24	6	2	877	1	1	2
91 10/23/2019		10/21/19 Activation_24HR_72 Circuits [A-K]_10/23/19	GRAPEVINE PEAK	0	0	0	0	0	0	0		0
92 10/23/2019		10/21/19 Activation_24HR_72 Circuits [A-K]_10/23/19	GREAT SALT	484	-	24		1	520	1		1
93 10/23/2019		10/21/19 Activation_24HR_72 Circuits [A-K]_10/23/19	GREEN VALLEY	369	1	3	7	3	383	3		3
94 10/23/2019			GUNSITE	2		3			5			0
95 10/23/2019			GUST	890		20	19	2	931	2		2
96 10/23/2019		10/21/19 Activation 24HR 72 Circuits [A-K] 10/23/19	HARRIER	1978	4	58		9	2069	9		9
97 10/23/2019		10/21/19 Activation_24HR_72 Circuits [A-K]_10/23/19	HILLS	0	0	0		0	0	0		0
98 10/23/2019			HUCKLEBERRY	157	2	7	4	•	170	•		0
99 10/23/2019			HUGHES LAKE	1118	4	53	19	4	1198	4		4
00 10/23/2019		10/21/19 Activation_24HR_72 Circuits [A-K]_10/23/19	IRVINE PARK	0	0	0		0	0	0		0
01 10/23/2019		10/21/19 Activation_24HR_72 Circuits [A-K]_10/23/19	JARVIS	824	0	46	_	2	887	2		2
02 10/23/2019		10/21/19 Activation_24HR_72 Circuits [A-K]_10/23/19	JOB	315		6		_	325			0
03 10/23/2019		10/21/19 Activation_24HR_72 Circuits [A-K]_10/23/19	KIMBERLY	44		6			50			0
04 10/23/2019			KIRBY	1655		67		16	1765	15	1	16
05 10/23/2019		10/21/19 Activation_24HR_72 Circuits [A-K]_10/23/19 10/21/19 Activation_24HR_72 Circuits [A-K]_10/23/19	Kona	1560		28	34	16	1638	16	'	16
06 10/23/2019			LA GRANDE	1495		55		9	1629	9		9
07 10/23/2019		10/21/19 Activation_24HR_79 Circuits [L-Z)_10/23/19 10/21/19 Activation_24HR_79 Circuits [L-Z)_10/23/19	Latte	0	0	0	0	0	0	0		0
08 10/23/2019			LAUDA	0	U	1	0	U	1	U		0
09 10/23/2019		10/21/19 Activation_24HR_79 Circuits [L-Z)_10/23/19	LEBER	175		4	3	1	183	1		1
		10/21/19 Activation_24HR_79 Circuits [L-Z)_10/23/19	LOCKNER	1448		23	42	9	1522	7	2	9
10 10/23/2019 11 10/23/2019		10/21/19 Activation_24HR_79 Circuits [L-Z)_10/23/19	LOPEZ	1395	2	56		1	1467	1		1
		10/21/19 Activation_24HR_79 Circuits [L-Z)_10/23/19	LOUCKS	56	-		15	'	56	'		
12 10/23/2019 13 10/23/2019		10/21/19 Activation_24HR_79 Circuits [L-Z)_10/23/19	MACY	665		6	4	2	677	2		2
	_	10/21/19 Activation_24HR_79 Circuits [L-Z)_10/23/19	MAMBA	2019	1	116	22	2	2160	2		2
			Maxim	1598	'	32		10	1679	8		10
15 10/23/2019		10/21/19 Activation_24HR_79 Circuits [L-Z)_10/23/19		282		4	1	2	289	2	2	2
16 10/23/2019 17 10/23/2019			MCKEVETT METTLER	487		9	15	3	514	2		2
		10/21/19 Activation_24HR_79 Circuits [L-Z)_10/23/19		377		33		3	410	-	1	0
18 10/23/2019		10/21/19 Activation_24HR_79 Circuits [L-Z)_10/23/19	MIDDLE ROAD	2341	1	67		5	2459	4		5
19 10/23/2019	_	10/21/19 Activation_24HR_79 Circuits [L-Z)_10/23/19	MORA	1901	'	48		2	1994	2	1	2
20 10/23/2019		10/21/19 Activation_24HR_79 Circuits [L-Z)_10/23/19	MORITZ	245		40	13	2	261	1		2
21 10/23/2019		10/21/19 Activation_24HR_79 Circuits [L-Z)_10/23/19	MOUNTAIN	1458		79		3	1550	3	1	2
22 10/23/2019	_	10/21/19 Activation_24HR_79 Circuits [L-Z)_10/23/19	MUFFIN	1458		40		5	1157	5		3
23 10/23/2019		10/21/19 Activation_24HR_79 Circuits [L-Z)_10/23/19	NAPA	977	2	29		14	1072	14		14
24 10/23/2019		10/21/19 Activation_24HR_79 Circuits [L-Z)_10/23/19	NAPOLEON	489	3	10		14	514	14		14
25 10/23/2019	13:15	10/21/19 Activation_24HR_79 Circuits [L-Z)_10/23/19	NATIONS	469		10	10	5	514	5		5

	Α	В	C	D	Е	F	G	Н	1	J	K	L	M
326	10/23/2019	13:15	10/21/19 Activation_24HR_79 Circuits [L-Z)_10/23/19	NORTHPARK	2067	3	58	46	6	2180	6		6
327	10/23/2019		10/21/19 Activation_24HR_79 Circuits [L-Z)_10/23/19	OBSERVATORY	4		1			5			0
328	10/23/2019	13:15	10/21/19 Activation_24HR_79 Circuits [L-Z)_10/23/19	OLIVER	5		2			7			0
329	10/23/2019		10/21/19 Activation 24HR 79 Circuits [L-Z) 10/23/19	PAWNEE	2127	2	40	43	23	2235	18	5	23
330	10/23/2019	13:15	10/21/19 Activation_24HR_79 Circuits [L-Z)_10/23/19	PERRIS	563		22	11	3	599	2	1	3
331	10/23/2019		10/21/19 Activation_24HR_79 Circuits [L-Z)_10/23/19	PERSHING	619		8	20	3	650	2	1	3
332	10/23/2019		10/21/19 Activation_24HR_79 Circuits [L-Z)_10/23/19	PETIT	1002	1	65	6	1	1075		1	1
333	10/23/2019		10/21/19 Activation 24HR 79 Circuits [L-Z) 10/23/19	PHEASANT	168		3	2	2	175	2		2
334	10/23/2019		10/21/19 Activation_24HR_79 Circuits [L-Z)_10/23/19	PICK	921	2	34	27	3	987	3		3
335	10/23/2019		10/21/19 Activation 24HR 79 Circuits [L-Z] 10/23/19	POTATO	1528		43	35	8	1614	7	1	8
336	10/23/2019		10/21/19 Activation_24HR_79 Circuits [L-Z)_10/23/19	POWER	783		14	11	5	813	5		5
337	10/23/2019		10/21/19 Activation_24HR_79 Circuits [L-Z)_10/23/19	PRONGHORN	818	9	22	19	2	870	2		2
338	10/23/2019		10/21/19 Activation_24HR_79 Circuits [L-Z)_10/23/19	PURCHASE	147		90	1		238			0
339	10/23/2019		10/21/19 Activation 24HR 79 Circuits [L-Z) 10/23/19	PYLE	335		29	2		366			0
340	10/23/2019		10/21/19 Activation_24HR_79 Circuits [L-Z)_10/23/19	PYTHON	1341	3	45	28	7	1424	5	2	7
341	10/23/2019		10/21/19 Activation_24HR_79 Circuits [L-Z)_10/23/19	RAINBOW	349		44	6		399		-	0
342	10/23/2019		10/21/19 Activation_24HR_79 Circuits [L-Z)_10/23/19	RAISIN	1688		42	39	9	1778	9		9
343	10/23/2019		10/21/19 Activation_24HR_79 Circuits [L-Z)_10/23/19	RANKIN	90		1			91	_		0
344	10/23/2019		10/21/19 Activation 24HR 79 Circuits [L-Z) 10/23/19	RECYCLE			1			1			0
345	10/23/2019		10/21/19 Activation_24HR_79 Circuits [L-Z)_10/23/19	RED BOX	21	1	7			29			0
346	10/23/2019		10/21/19 Activation_24FR_79 Circuits [L-Z)_10/23/19	REJADA	970	1	54	7	3	1035	2	1	3
347	10/23/2019		10/21/19 Activation_24FIR_79 Circuits [L-Z)_10/23/19	RESORT	1		6			7	_	'	0
348	10/23/2019			RUSTIC	2942	2	88	57	7	3096	5	0	7
349	10/23/2019		10/21/19 Activation_24HR_79 Circuits [L-Z)_10/23/19	RYE	1002		41	26	- 5	1074	5		- 5
_	10/23/2019		10/21/19 Activation_24HR_79 Circuits [L-Z)_10/23/19	SADDLEBACK	7		2	20		9			0
350			10/21/19 Activation_24HR_79 Circuits [L-Z)_10/23/19	SAGE	400		8	5	1	414	1		1
351	10/23/2019		10/21/19 Activation_24HR_79 Circuits [L-Z)_10/23/19	SAND CANYON	2070	2	73	52	, 0	2205	7		- 8
352	10/23/2019		10/21/19 Activation_24HR_79 Circuits [L-Z)_10/23/19		1282		32	57	7	1378	6	1	7
353	10/23/2019		10/21/19 Activation_24HR_79 Circuits [L-Z)_10/23/19	SANTORINI	1536		55	50	7	1648	7	1	7
354	10/23/2019		10/21/19 Activation_24HR_79 Circuits [L-Z)_10/23/19	SAVORY	227		18	5	1	251	1		1
355	10/23/2019		10/21/19 Activation_24HR_79 Circuits [L-Z)_10/23/19	SCALP	709		10	14	1	734	3		- '
356	10/23/2019		10/21/19 Activation_24HR_79 Circuits [L-Z)_10/23/19	SEELEY	18		0	14	3	18	3		0
357	10/23/2019		10/21/19 Activation_24HR_79 Circuits [L-Z)_10/23/19	SESPE	10		2			3			0
358	10/23/2019		10/21/19 Activation_24HR_79 Circuits [L-Z)_10/23/19	SEYMOUR	735	4	25	14	0	777	2		0
_	10/23/2019		10/21/19 Activation_24HR_79 Circuits [L-Z)_10/23/19	SHOVEL	209	'	10	14	- 4	221			
_	10/23/2019		10/21/19 Activation_24HR_79 Circuits [L-Z)_10/23/19	Skyborne			10	12	1		2	1	1
361	10/23/2019		10/21/19 Activation_24HR_79 Circuits [L-Z)_10/23/19	SKYLAND	827		0		3	848	5	1	3
362	10/23/2019		10/21/19 Activation_24HR_79 Circuits [L-Z)_10/23/19	SOGGY	898		21	26	- /	952	5	2	,
363	10/23/2019		10/21/19 Activation_24HR_79 Circuits [L-Z)_10/23/19	STEEL	11	1	22			34			0
364	10/23/2019		10/21/19 Activation_24HR_79 Circuits [L-Z)_10/23/19	STORES	466		69	4	1	540	1		1
365	10/23/2019		10/21/19 Activation_24HR_79 Circuits [L-Z)_10/23/19	STRATHERN	2540		82	34	3	2659	3		3
366	10/23/2019		10/21/19 Activation_24HR_79 Circuits [L-Z)_10/23/19	STUBBY	1		5			6	_		0
367	10/23/2019		10/21/19 Activation_24HR_79 Circuits [L-Z)_10/23/19	SUTT	1708	1	45	51	5	1810	5		5
368	10/23/2019		10/21/19 Activation_24HR_79 Circuits [L-Z)_10/23/19	SWEETWATER	2146		85	41	11	2283	9	2	11
369	10/23/2019	13:15	10/21/19 Activation_24HR_79 Circuits [L-Z)_10/23/19	TAHQUITZ	121		9	2	1	133	1		1
370	10/23/2019	13:15	10/21/19 Activation_24HR_79 Circuits [L-Z)_10/23/19	TAIWAN	564	1	112	18		695			0
371	10/23/2019	13:15	10/21/19 Activation_24HR_79 Circuits [L-Z)_10/23/19	TANAGER	1470		10	46	13	1539	12	1	13
372	10/23/2019	13:15	10/21/19 Activation_24HR_79 Circuits [L-Z)_10/23/19	TETLEY	788		54	16	3	861	3		3

А	R	C	U	Ł	F	G	Н		J	K	L	M
10/23/2019	13:15	10/21/19 Activation_24HR_79 Circuits [L-Z)_10/23/19	THACHER	2050	1	71	18	4	2144	3	1	4
10/23/2019	13:15	10/21/19 Activation_24HR_79 Circuits [L-Z)_10/23/19	TIMBER CANYON	665		24	5	1	695	1		1
10/23/2019	13:15	10/21/19 Activation_24HR_79 Circuits [L-Z)_10/23/19	TIVO	20	6	34			60			0
10/23/2019	13:15	10/21/19 Activation_24HR_79 Circuits [L-Z)_10/23/19	TWIN PEAKS	1		1			2			0
40/02/0040	42.45	40/04/40 4-66 04/10 70 0:6-11 7) 40/03/40	VALLEY OF THE	609		5	10		624			0
10/23/2019		10/21/19 Activation_24HR_79 Circuits [L-Z)_10/23/19	MOON VARGAS	1560		35	37	12	1644	11	4	12
10/23/2019		10/21/19 Activation_24HR_79 Circuits [L-Z)_10/23/19	VERDEMONT	1300		10	31	12	1044		1	0
		10/21/19 Activation_24HR_79 Circuits [L-Z)_10/23/19	VETERANS	1922	2	24	19	5	1972	5		5
10/23/2019		10/21/19 Activation_24HR_79 Circuits [L-Z)_10/23/19	VIENTO	2900		114	75	18	3107	14		18
10/23/2019		10/21/19 Activation_24HR_79 Circuits [L-Z)_10/23/19	WOBEGONE	1098		18	29	8	1153	8	4	8
10/23/2019		10/21/19 Activation_24HR_79 Circuits [L-Z)_10/23/19	Yuban	1982	-	29	33	11	2055	11		11
		10/21/19 Activation_24HR_79 Circuits [L-Z)_10/23/19	ZENDA	309		5	8	- ''	322			0
10/23/2019		10/21/19 Activation_24HR_79 Circuits [L-Z)_10/23/19	BAZOOKA	988		54	17	Q	1068	9		9
10/23/2019		10/21/19 Activation_ALL CLEAR_10 Circuits_10/23/19	BENCH	1502		62	52	11	1627	11		11
10/23/2019		10/21/19 Activation_ALL CLEAR_10 Circuits_10/23/19	BONANZA	1142	12	63	21	5	1243	5		5
10/23/2019		10/21/19 Activation_ALL CLEAR_10 Circuits_10/23/19	CANEBRAKE	751	12	12	25	9	797	8	4	9
		10/21/19 Activation_ALL CLEAR_10 Circuits_10/23/19	FAYE	715		3	19	13	750	11	2	13
10/23/2019		10/21/19 Activation_ALL CLEAR_10 Circuits_10/23/19	HELICOPTER	2586		31	47	12	2676	12	2	12
10/23/2019	14.30	10/21/19 Activation_ALL CLEAR_10 Circuits_10/23/19	HORSE	2300	-	1	71	12	1	12		0
10/23/2019	14:30	10/21/19 Activation_ALL CLEAR_10 Circuits_10/23/19	MOUNTAIN			- 1			'			Ĭ
10/23/2019	14:30	10/21/19 Activation_ALL CLEAR_10 Circuits_10/23/19	KINSEY	61	4	54			119			0
10/23/2019	14:30	10/21/19 Activation_ALL CLEAR_10 Circuits_10/23/19	OAK GLEN	1436	4	38	40	7	1525	7		7
10/23/2019	14:30	10/21/19 Activation_ALL CLEAR_10 Circuits_10/23/19	WILSON CREEK	1881		25	54	14	1974	14		14
10/23/2019	16:50	10/21/19 Activation_ALL CLEAR_Lake Circuit_10/23/19	LAKE	125	3	1			129			0
10/23/2019	20:56	10/21/19 Activation_24HR_3 Circuits _10/23/19	GABBERT	2242		79	23	2	2346	2		2
10/23/2019	20:56	10/21/19 Activation_24HR_3 Circuits _10/23/19	HERO	1302		110	32	9	1453	9		9
10/23/2019	20:56	10/21/19 Activation_24HR_3 Circuits _10/23/19	DE MILLE	242		3	3	1	249	1		1
10/23/2019	21:03	10_21_19 Activation_24HR_1 Circuits (Midnight Impact 10-25-19)_102319	POPPET FLATS	584		45	21	4	654	4		4
10/23/2019	21:13	10_21_19 Activation_48HR_10 Circuits (Midnight Impact 10-25-19)_102319	BING	2261		45	35	4	2345	2	1	3
10/23/2019	21:13	10_21_19 Activation_48HR_10 Circuits (Midnight Impact 10-25-19)_102319	CANAL	2		3		0	5			0
10/23/2019	21:13	10_21_19 Activation_48HR_10 Circuits (Midnight Impact 10-25-19)_102319	CORSAIR	1500		52	54	10	1616	10	0	10
10/23/2019	21:13	10_21_19 Activation_48HR_10 Circuits (Midnight Impact 10-25-19)_102319	DUKE	1012		54	29	11	1106	11	0	11
10/23/2019	21:13	10_21_19 Activation_48HR_10 Circuits (Midnight Impact 10-25-19)_102319	GILLIBRAND	2242		79	23	2	2346	7	0	7
10/23/2019	21:13	10_21_19 Activation_48HR_10 Circuits (Midnight Impact 10-25-19)_102319	IDA	2112	1	62	48	5	2228	5		5
10/23/2019	21:13	10_21_19 Activation_48HR_10 Circuits (Midnight Impact 10-25-19)_102319	MODJESKA	1722		26	32	6	1786	6		6
10/23/2019	21:13	10_21_19 Activation_48HR_10 Circuits (Midnight Impact 10-25-19)_102319	SCHMIDT	1294		46	52	10	1402	8	0	8
10/23/2019	21:13	10_21_19 Activation_48HR_10 Circuits (Midnight Impact 10-25-19)_102319	STEARNS	2239		91	46	4	2380	4		4
10/23/2019	21:13	10_21_19 Activation_48HR_10 Circuits (Midnight Impact 10-25-19)_102319	WINERY	796	3	23	24	1	847	1		1
10/23/2019	21:15	10/21/19 Activation_48HR_58 Circuits _10/23/19	ATMORE	2802		138	13	6	2959	4	0	4
10/23/2019	21:15	10/21/19 Activation_48HR_58 Circuits _10/23/19	BIANCO	1540		36	55	13	1644	12	0	12
10/23/2019	21:15	10/21/19 Activation_48HR_58 Circuits _10/23/19	BRENNAN	2417		52	33	9	2511	8	1	9
10/23/2019	21:15	10/21/19 Activation_48HR_58 Circuits _10/23/19	BUFFER	991		18	19	6	1034	6		6
10/23/2019	21:15	10/21/19 Activation_48HR_58 Circuits _10/23/19	BUTTERFIELD	1351		46	23	2	1422	3	0	3
10/23/2019	21:15	10/21/19 Activation_48HR_58 Circuits _10/23/19	CADWAY	3405		81	34	6	3526	6		6
10/23/2019		10/21/19 Activation_48HR_58 Circuits _10/23/19	CALGROVE	1762	1	82	36	4	1885	3	1	4
10/23/2019	21:15	10/21/19 Activation_48HR_58 Circuits _10/23/19	CANET	3664		82	27	4	3777	4		4
10/23/2019	21:15	10/21/19 Activation_48HR_58 Circuits _10/23/19	CHOLLA	293		3	8	3	307	2	0	2

1 A	В		С	D	E	F	G	Н	1	J	K	L	M
9 10/23/2019	21:15 10/21/19 Activation_48I	HR_58 Circuits	_10/23/19	CODE	881		10	10		901			0
0 10/23/2019	21:15 10/21/19 Activation_48I	HR_58 Circuits	_10/23/19	COLLINS	1465		63	19	4	1551	4		4
1 10/23/2019				COOLER	1566		42	30	2	1640	2		2
2 10/23/2019	21:15 10/21/19 Activation_48I	HR 58 Circuits	10/23/19	DILL	1152	1	10	37	7	1207	6	0	6
3 10/23/2019			_	DONLON	470		51	4	1	526	1		1
4 10/23/2019	21:15 10/21/19 Activation_48I	HR 58 Circuits	10/23/19	DREYER	1391		19	34	5	1449	4	0	4
5 10/23/2019				ELAINE	33					33			0
6 10/23/2019			_	EVERETT	1987		49	16	4	2056	4		4
7 10/23/2019	21:15 10/21/19 Activation 48I			EVITA	2539		60	79	12	2690	11	1	12
8 10/23/2019	21:15 10/21/19 Activation_48I	_	_	FLAKE	2012	31	58	9		2110			0
9 10/23/2019	21:15 10/21/19 Activation 48I		_	FLYING D	396	3	12	5		416			0
0 10/23/2019	21:15 10/21/19 Activation_48I		_	GRANDAD	12		11	1		24			0
1 10/23/2019	21:15 10/21/19 Activation_48		_	HARTMAN	674		8	2	3	687	3		3
2 10/23/2019	21:15 10/21/19 Activation_48			HOSPITAL	624		10	3		637			0
3 10/23/2019	21:15 10/21/19 Activation_48			LEXINGTON	546		4	7	2	559	2		2
4 10/23/2019			_	LOMA VISTA	33		·			33			0
5 10/23/2019			_	LYONS	3473	1	95	26	2	3597	2		2
6 10/23/2019			_	MALOY	959	1	30	12	1	1003	1		1
7 10/23/2019			_	MONARCH	1593		38	11	1	1643	1		1
8 10/23/2019	_			MORGANSTEIN	1911		91	33	3	2038	3		3
9 10/23/2019				MORONGO	869		22	17	8	916	8		8
0 10/23/2019			_	MUNICH	2354		51	7	1	2413	1		1
	21:15 10/21/19 Activation_48			NEARGATE	1523		63	28	- 5	1619	4	0	
1 10/23/2019					1234		81	27	7	1349	7	U	7
2 10/23/2019	21:15 10/21/19 Activation_48I		_	ONBORD	1254	1	01	21	,	1545	,		,
3 10/23/2019	21:15 10/21/19 Activation_48			PANCHITO	566	'	7	9	1	583	1		1
4 10/23/2019	21:15 10/21/19 Activation_48			PEARCE	1807		60	63	15		15		15
5 10/23/2019	21:15 10/21/19 Activation_48I			PENSTOCK	1295	4	48	11	5	1360	4		10
6 10/23/2019	21:15 10/21/19 Activation_48		_	PINE COVE	766	'	99	11	- 1	870	4	1	3
7 10/23/2019				RAMAC	296	4	55	4	- '		'		1
8 10/23/2019			_	RED MOUNTAIN	3055	1	58	41	4	352 3158	3	_	0
9 10/23/2019				RIVA	1478		37	59	4		15	0	15
0 10/23/2019				ROCKWELL					15				10
1 10/23/2019				ROEBUCK	950		11	5	7	967	1	_	10
2 10/23/2019	21:15 10/21/19 Activation_48			ROSA	3662	1	68	87	21	3839 3566	19	0	19
3 10/23/2019	21:15 10/21/19 Activation_48I		_	SAN NICHOLAS	3442	1	102	16	5		4	1	5
4 10/23/2019			_	SAUNDERS	2440		27	19	5	2493	- /		- /
5 10/23/2019	21:15 10/21/19 Activation_48I	_	_	SEXTON	3182		78	34		3299	5		5
6 10/23/2019	21:15 10/21/19 Activation_48I			STEWART	462		10	8	4	484	4		4
7 10/23/2019	21:15 10/21/19 Activation_48		_	TAPO	1280		50	24	5	1359	4	0	4
8 10/23/2019	21:15 10/21/19 Activation_48		_	TELOMA	578		5	6		589	_		0
9 10/23/2019			_	TICO	1873	_	80	30	8	1991	6	0	6
0 10/23/2019			_	TITAN	1385	5	55	46	8	1499	7	0	7
1 10/23/2019			_	TOLL	26		29			55			0
2 10/23/2019		_	_	TRUMPET	2329		78	46	11	2464	10	0	10
3 10/23/2019				VERDUGO	2687	1	71	15	4	2778	4		4
4 10/23/2019	21:23 10/21/19 Activation_All	Clear_1 Circuits	s_10/23/19	GUST	890		20	19	2	931	1	0	1
5				Totals	304,345	182	9,902	5,839	1,207	321,475	1,134	60	1,194

A	В			E			Н	1	J	K	L	М
			munications for	Thursday 1	0/24/19 @	930						
		CUSTO	MER MESSAGING							CRITICA	L CARE CUS	TOMERS
DATE	TIME SE ▼	Communication	Circuits	Residential Unassigned	Essentia	Majq∵	Medical Baselin ■	Critic	TOTAL	Deliver	Undeliver	Grand Toto!
10/24/2019		10_21_19 Activation_SHUTDOWN_1 Circuit_102419	CASTRO	2304	5	49		4	2382	4	0	4
10/24/2019		10_21_19 Activation_SHUTDOWN_1 Circuit_102419	MCKEVETT	282		4	1	2	289	2		2
10/24/2019	3:45	10_21_19 Activation_SHUTDOWN_5 Circuits_102419	CONDOR	1374	0	48	34	8	1464	8	0	8
10/24/2019	3:45	10_21_19 Activation_SHUTDOWN_5 Circuits _102419	CUDDEBACK	314	0	6	3	0	323	0	0	0
10/24/2019	3:45	10_21_19 Activation_SHUTDOWN_5 Circuits _102419	GNATCATCHER	1344	0	46	47	10	1447	10	0	10
10/24/2019	3:45	10_21_19 Activation_SHUTDOWN_5 Circuits _102419	TANAGER	1470	0	10	46	13	1539	12	1	13
10/24/2019	3:45	10_21_19 Activation_SHUTDOWN_5 Circuits _102419	METTLER	487	0	9	15	3	514	3	0	3
10/24/2019	4:35	10_21_19 Activation_SHUTDOWN_4 Circuits _102418	TAHQUITZ	121	0	9	2	1	133	1	0	1
10/24/2019	4:35	10_21_19 Activation_SHUTDOWN_4 Circuits _102419	MORA	2341	1	67	45	5	2459	5	0	5
10/24/2019	4:35	10_21_19 Activation_SHUTDOWN_4 Circuits _102419	HUCKLEBERRY	158	2	8	4	0	172	0	0	0
10/24/2019	4:35	10_21_19 Activation_SHUTDOWN_4 Circuits _102419	CASMALIA	1847	0	127	42	7	2023	7	0	7
10/24/2019	5:25	10_21_19 Activation_SHUTDOWN_2 Circuits _102419	ACOSTA	1139	1	63	36	4	1243	4	0	4
10/24/2019	5:25	10_21_19 Activation_SHUTDOWN_2 Circuits _102419	AMETHYST	1442	0	24	51	8	1525	8	0	8
10/24/2019	8:15	10/21/19 Activation_SHUTDOWN_3 Circuits_10/24/19	ANTON	237	0	46	1	1	285	1	0	1
10/24/2019	8:15	10/21/19 Activation_SHUTDOWN_3 Circuits_10/24/19	BALCOM	237	0	8	1	0	246	0	0	0
10/24/2019	8:15	10/21/19 Activation_SHUTDOWN_3 Circuits_10/24/19	ESTABAN	310		44	2		356	0	0	0
10/24/2019	8:40	10/21/19 Activation_48HR_Anaconda Circuit_10/24/19	ANACONDA	1597	0	34	45	15	1691	15	0	15
10/24/2019	9:00	10/21/19 Activation_SHUTDOWN_2 Circuits_10/24/19	RAINBOW	17		2			19	0	0	0
10/24/2019	9:00	10/21/19 Activation_SHUTDOWN_2 Circuits_10/24/19	PETIT	8		14			22	0	0	0
10/24/2019	9:00	10/21/19 Activation_48HR_Atlanta Circuit_10/24/19	ATLANTA	877	0	58	9	2	946	2	0	2
10/24/2019	9:25	10/21/19 Activation_SHUTDOWN_Davenport Circuit_10/24/19	DAVENPORT	1384	1	37	23	13	1458	13	0	13
10/24/2019	9:30	10/21/19 Activation_SHUTDOWN_Arlene Circuit_10/24/19	ARLENE	1483	0	36	36	6	1561	6	2	8
10/24/2019	9:45	10/21/19 Activation_Shutdown_Shovel-RAR0419_10/24/19	SHOVEL	394	0	9	8	2	413	2	0	2
10/24/2019	9:45	10/21/19 Activation_SHUTDOWN_Loucks_10/24/19	LOUCKS	56					56	0	0	0
10/24/2019	10:00	10/21/19 Activation_Imminent_15 Circuits_10/24/19	ARABIA	1873	0	38	51	6	1968	6	0	6
10/24/2019	10:00	10/21/19 Activation_Imminent_15 Circuits_10/24/19	BIG ROCK	2826	0	47	48	9	2930	9	0	9
10/24/2019	10:00	10/21/19 Activation_Imminent_15 Circuits_10/24/19	BOOTLEGGER	1398	0	61	28	10	1497	10	0	10
10/24/2019	10:00	10/21/19 Activation_Imminent_15 Circuits_10/24/19	BOUQUET	681	7	24	20	2	734	2	0	2
10/24/2019	10:00	10/21/19 Activation_Imminent_15 Circuits_10/24/19	DREYER	1391	0	19	34	5	1449	5	0	5
10/24/2019	10:00	10/21/19 Activation_Imminent_15 Circuits_10/24/19	FINGAL	773	1	20	25	8	827	8	0	8
10/24/2019	10:00	10/21/19 Activation_Imminent_15 Circuits_10/24/19	GUITAR	134	2	119	0	0	255	0	0	0
10/24/2019	10:00	10/21/19 Activation_Imminent_15 Circuits_10/24/19	KOREA	1551	0	32	32	8	1623	8	0	8
10/24/2019	10:00	10/21/19 Activation_Imminent_15 Circuits_10/24/19	MIDDLE ROAD	377	0	33	0	0	410	0	0	0
10/24/2019	10:00	10/21/19 Activation_Imminent_15 Circuits_10/24/19	MODJESKA	1723	0	26	32	6	1787	6	0	6
10/24/2019	10:00	10/21/19 Activation_Imminent_15 Circuits_10/24/19	PICK	920	2	34	27	3	986	3	0	3
10/24/2019	10:00	10/21/19 Activation_Imminent_15 Circuits_10/24/19	PURCHASE	147	0	90	1	0	238	0	0	0
10/24/2019	10:00	10/21/19 Activation Imminent_15 Circuits_10/24/19	SAND CANYON	2070	2	73	52	8	2205	8	1	9
10/24/2019	10:00	10/21/19 Activation_Imminent_15 Circuits_10/24/19	STUBBY	1	0	5	0	0	6	0	0	0
10/24/2019	10:00	10/21/19 Activation_Imminent_15 Circuits_10/24/19	VERTERNS	1921	2	24	19	5	1971	5	0	5
10/24/2019	10:15	10/21/19 Activation_Shutdown_Maciel_RAR6072_10/24/19	MACIEL	10		4			14	0	0	0
10/24/2019	10:20	10/21/19 Activation_SHUTDOWN_Energy_10/24/19	ENERGY	1700	4	83	16	5	1808	5	0	5
10/24/2019	10:30	10/21/19 Activation_SHUTDOWN_CalState_RAR0868_10/24/19	CALSTATE	6		4			10	0	0	0
10/24/2019	11:00	10/21/19 Activation SHUTDOWN Python 10/24/19	PYTHON	1340	3	45	28	7	1423	6	1	7
10/24/2019		10/21/19 Activation_SHUTDOWN_Bouquet_10/24/19	BOUQUET	681	7	24	20	2	734	2	0	2

_ A	В	C	D	E	F	G	Н	1	J	K	L	М
98 10/24/2019	10:00	10/21/19 Activation_Imminent_15 Circuits_10/24/19	DREYER	1391	0	19	34	5	1449	5	0	5
99 10/24/2019		10/21/19 Activation_Imminent_15 Circuits_10/24/19	FINGAL	773	1	20	25	8	827	8	0	8
00 10/24/2019	10:00	10/21/19 Activation_Imminent_15 Circuits_10/24/19	GUITAR	134	2	119	0	0	255	0	0	0
)1 10/24/2019		10/21/19 Activation_Imminent_15 Circuits_10/24/19	KOREA	1551	0	32	32	8	1623	8	0	8
02 10/24/2019		10/21/19 Activation_Imminent_15 Circuits_10/24/19	MIDDLE ROAD	377	0	33	0	0	410	0	0	0
03 10/24/2019		10/21/19 Activation_Imminent_15 Circuits_10/24/19	MODJESKA	1723	0	26	32	6	1787	6	0	6
04 10/24/2019		10/21/19 Activation_Imminent_15 Circuits_10/24/19	PICK	920	2	34	27	3	986	3	0	3
)5 10/24/2019		10/21/19 Activation_Imminent_15 Circuits_10/24/19	PURCHASE	147	0	90	1	0	238	0	0	0
06 10/24/2019		10/21/19 Activation_Imminent_15 Circuits_10/24/19	SAND CANYON	2070	2	73	52	8	2205	8	1	9
07 10/24/2019		10/21/19 Activation_Imminent_15 Circuits_10/24/19	STUBBY	1	0	5	0	0	6	0	0	0
08 10/24/2019		10/21/19 Activation_Imminent_15 Circuits_10/24/19	VERTERNS	1921	2	24	19	5	1971	5	0	5
)9 10/24/2019		10/21/19 Activation Shutdown Maciel RAR6072 10/24/19	MACIEL	10		4			14	0	0	0
10 10/24/2019		10/21/19 Activation_SHUTDOWN_Energy_10/24/19	ENERGY	1700	4	83	16	5	1808	5	0	5
11 10/24/2019		10/21/19 Activation_SHUTDOWN_CalState_RAR0868_10/24/19	CALSTATE	6		4			10	0	0	0
12 10/24/2019		10/21/19 Activation_SHUTDOWN_Python_10/24/19	PYTHON	1340	3	45	28	7	1423	6	1	7
13 10/24/2019		10/21/19 Activation SHUTDOWN Bouquet 10/24/19	BOUQUET	681	7	24	20	2	734	2	0	2
14 10/24/2019		10/21/19 Activation_SHUTDOWN_Guitar_RAR0402_10/24/19	GUITAR	9		29			38	0	0	0
15 10/24/2019		10/21/19 Activation_SHUTDOWN_Estaban_10/24/19 wo2RARs	ESTABAN	1668		54	51		1773	0	0	0
16 10/24/2019		10/21/19 Activation_SHUTDOWN_Sand Canyon_10/24/19	SAND CANYON	2070	2	73	52	8	2205	7	1	8
17 10/24/2019		10/21/19 Activation_SHUTDOWN_3 Circuits_10/24/19	GUNSITE	2		3			5	0	0	0
18 10/24/2019		10/21/19 Activation_SHUTDOWN_3 Circuits_10/24/19	PHEASANT	168		3	2	2	175	2	0	2
19 10/24/2019		10/21/19 Activation_SHUTDOWN_3 Circuits_10/24/19	ZONE	1149		56	23	3	1231	3	0	3
20 10/24/2019		10/21/19 Activation_SHUTDOWN_Balcom_10/24/19	BALCOM	1239	1	39	11		1290	0	0	0
21 10/24/2019		Activation_SHUTDOWN_Stubby_RAR0670_10/24/19	STUBBY	169		12	2		183	0	0	0
22 10/24/2019		10/21/19 Activation SHUTDOWN Tuba RAR0225 10/24/19	TUBA	2	2	21			25	0	0	0
23 10/24/2019		10/21/19 Activation_SHUTDOWN_Lopez_PS0048_10/24/19	LOPEZ	389	2	22			417	0	1	1
24 10/24/2019		10/21/19 Activation_SHUTDOWN_Steel_RAR1637_10/24/19	STEEL	11	1	22			34	0	0	0
25 10/24/2019		10/21/19 Activation_SHUTDOWN_De Mille_10/24/19	DE MILLE	242		3	3	1	249	1		1
26 10/24/2019		10/21/19 Activation_SHUTDOWN_Dartmouth_10/24/19	DARTMOUTH	1221		62	40	12	1335	12	0	12
27 10/24/2019		10/21/19 Activation ALL CLEAR Concepcion 10/23/19	CONCEPCION	201	1	38			240	0		0
28 10/24/2019		10/21/19 Activation_SHUTDOWN_RED BOX_RAR9578_10/24/19	RED BOX	21	1	7			29	0		0
29 10/24/2019		102119 Activation_24HR_88 Circuits [A-L]_102419	ABACUS	2320	1	52	56	15	2444	15		15
30 10/24/2019		102119 Activation_24HR_88 Circuits [A-L]_102419	ANGUS	1509	1	57		3	1587	3		3
31 10/24/2019		102119 Activation_24HR_88 Circuits [A-L]_102419	ARABIA	1873		38	51	6	1968	6		6
32 10/24/2019		102119 Activation_24HR_88 Circuits [A-L]_102419	ATENTO	2284	3	94	46	7	2434	7		7
33 10/24/2019		102119 Activation_24HR_88 Circuits [A-L]_102419	ATMORE	2802		138	13	6	2959	6	1	5
34 10/24/2019		102119 Activation_24HR_88 Circuits [A-L]_102419	AVANTI	1413	1	99		10	1565	10	2	8
35 10/24/2019		102119 Activation_24HR_88 Circuits [A-L]_102419	BADGER	1958		63		12	2073	12	2	10
36 10/24/2019		102119 Activation_24HR_88 Circuits [A-L]_102419	BARRINGTON	573		48		2	631	2		2
37 10/24/2019		102119 Activation_24HR_88 Circuits [A-L]_102419	BEAR VALLEY	29			1		30	0		0
38 10/24/2019		102119 Activation_24HR_88 Circuits [A-L]_102419	BIANCO	1541		36	55	13	1645	13	2	11
39 10/24/2019		102119 Activation_24HR_88 Circuits [A-L]_102419	BIG FALLS	135		9			147	0		0
10 10/24/2019		102119 Activation_24HR_88 Circuits [A-L]_102419	BIG ROCK	2826		47	48	9	2930	9	4	8
10/24/2019		102119 Activation_24HR_88 Circuits [A-L]_102419	BING	2259		45		4	2343	4	1	3
12 10/24/2019		102119 Activation_24HR_88 Circuits [A-L]_102419	BLUE CUT	220		71			295	0	- '	0
13 10/24/2019		102119 Activation_24HR_88 Circuits [A-L]_102419	BONNEVILLE	314		25		+	342	0		0
14 10/24/2019		102119 Activation_24HR_88 Circuits [A-L]_102419	BOOTLEGGER	1398		61	28	10	1497	10	4	9
10/24/2019	22.00	102 1 10 /100/400011_241 IIX_00 Officials [A*L]_1024 19	DOUTEGOER	.500							- '	

А	R	C	U	E	F	G	Н	I	J	K	L	M
10/24/2019	22:50	102119 Activation_24HR_88 Circuits [A-L]_102419	BRENNAN	2418		53	33	9	2513	9	1	8
10/24/2019	22:50	102119 Activation_24HR_88 Circuits [A-L]_102419	BROADCAST	3	2	8			13	0		0
10/24/2019	22:50	102119 Activation_24HR_88 Circuits [A-L]_102419	BUCKHORN	2276		99	22	3	2400	3		3
10/24/2019	22:50	102119 Activation_24HR_88 Circuits [A-L]_102419	BUFFER	991		18	19	6	1034	6		6
10/24/2019	22:50	102119 Activation_24HR_88 Circuits [A-L]_102419	BUTTERFIELD	1351		46	23	2	1422	2		2
10/24/2019	22:50	102119 Activation_24HR_88 Circuits [A-L]_102419	CADWAY	3406		81	34	6	3527	6		6
10/24/2019	22:50	102119 Activation_24HR_88 Circuits [A-L]_102419	CAESAR	2307		47	47	7	2408	7	2	5
10/24/2019	22:50	102119 Activation_24HR_88 Circuits [A-L]_102419	CAFÉ	1907		26	48	14	1995	14		14
10/24/2019	22:50	102119 Activation_24HR_88 Circuits [A-L]_102419	CALGROVE	1762	1	82	36	4	1885	4	2	2
10/24/2019	22:50	102119 Activation_24HR_88 Circuits [A-L]_102419	CALIENTE	1628		18	45	9	1700	9		9
10/24/2019	22:50	102119 Activation_24HR_88 Circuits [A-L]_102419	CANAL	2		3			5	0		0
10/24/2019	22:50	102119 Activation_24HR_88 Circuits [A-L]_102419	CANET	3670		82	27	4	3783	4	1	3
10/24/2019	22:50	102119 Activation_24HR_88 Circuits [A-L]_102419	CARLET	1729	1	50	41	8	1829	8	1	7
10/24/2019	22:50	102119 Activation_24HR_88 Circuits [A-L]_102419	CARMELITA	2155		35	47	9	2246	9		9
10/24/2019	22:50	102119 Activation_24HR_88 Circuits [A-L]_102419	CHARIOT	2188		90	32	7	2317	7		7
10/24/2019	22:50	102119 Activation_24HR_88 Circuits [A-L]_102419	CHAWA	1895		56	60	17	2028	17	2	15
10/24/2019	22:50	102119 Activation_24HR_88 Circuits [A-L]_102419	CHOLLA	293		3	8	3	307	3		3
10/24/2019	22:50	102119 Activation_24HR_88 Circuits [A-L]_102419	CLARINET	1641	2	88	24	6	1761	6		6
10/24/2019	22:50	102119 Activation_24HR_88 Circuits [A-L]_102419	COACHELLA		1	2			3	0		0
10/24/2019	22:50	102119 Activation_24HR_88 Circuits [A-L]_102419	COLLINS	1465		64	19	4	1552	4	1	3
10/24/2019	22:50	102119 Activation_24HR_88 Circuits [A-L]_102419	CONFERENCE	18		1	1		20	0		0
10/24/2019	22:50	102119 Activation_24HR_88 Circuits [A-L]_102419	COOLER	1566		42	30	2	1640	2		2
10/24/2019	22:50	102119 Activation_24HR_88 Circuits [A-L]_102419	CORSAIR	1673		56	56	10	1795	10		10
10/24/2019	22:50	102119 Activation_24HR_88 Circuits [A-L]_102419	CRAM	1221		42	44	7	1314	7		7
10/24/2019	22:50	102119 Activation_24HR_88 Circuits [A-L]_102419	CRESCENTA	2420		46	32	4	2502	4		4
10/24/2019		102119 Activation_24HR_88 Circuits [A-L]_102419	CROSBY	540		7	9	1	557	1		1
10/24/2019	22:50	102119 Activation_24HR_88 Circuits [A-L]_102419	CRUMP	417	1	11	11		440	0		0
10/24/2019	22:50	102119 Activation_24HR_88 Circuits [A-L]_102419	DE MILLE	242		3	3	1	249	1		1
10/24/2019	22:50	102119 Activation_24HR_88 Circuits [A-L]_102419	DILL	1152	1	10	37	7	1207	7	1	6
10/24/2019	22:50	102119 Activation_24HR_88 Circuits [A-L]_102419	DINELY		1	1			2	0		0
10/24/2019	22:50	102119 Activation_24HR_88 Circuits [A-L]_102419	DOBLE	1		1			2	0		0
10/24/2019	22:50	102119 Activation_24HR_88 Circuits [A-L]_102419	DONLON	470		51	4	1	526	1		1
10/24/2019	22:50	102119 Activation_24HR_88 Circuits [A-L]_102419	DREYER	1391		19	34	5	1449	5	1	4
10/24/2019	22:50	102119 Activation_24HR_88 Circuits [A-L]_102419	DUKE	1012		54	29	11	1106	11	2	9
10/24/2019	22:50	102119 Activation_24HR_88 Circuits [A-L]_102419	DYSART						0	0		0
10/24/2019	22:50	102119 Activation_24HR_88 Circuits [A-L]_102419	EASTER	1514		71	42	12	1639	12	1	11
10/24/2019	22:50	102119 Activation_24HR_88 Circuits [A-L]_102419	ENCHANTED	313		48	12	2	375	2		2
10/24/2019	22:50	102119 Activation_24HR_88 Circuits [A-L]_102419	ESCONDIDO						0	0		0
10/24/2019	22:50	102119 Activation_24HR_88 Circuits [A-L]_102419	EVERETT	1987		49	16	4	2056	4		4
10/24/2019		102119 Activation_24HR_88 Circuits [A-L]_102419	EVITA	2543		64	80	12	2699	12	2	10
10/24/2019		102119 Activation_24HR_88 Circuits [A-L]_102419	FERRARA	1624	1	78	55	9	1767	9	2	7
10/24/2019	22:50	102119 Activation_24HR_88 Circuits [A-L]_102419	FINGAL	773	1	20	25	8	827	8		8
10/24/2019		102119 Activation_24HR_88 Circuits [A-L]_102419	FLAKE	2013		31	58	9	2111	9	1	8
10/24/2019		102119 Activation_24HR_88 Circuits [A-L]_102419	FLYING D	396		3	12	5	416	5		5
10/24/2019		102119 Activation_24HR_88 Circuits [A-L]_102419	FROZEN			1			1	0		0
10/24/2019		102119 Activation_24HR_88 Circuits [A-L]_102419	GABBERT	2241		79	23	2	2345	2		2
10/24/2019	22:50	102119 Activation_24HR_88 Circuits [A-L]_102419	GALAHAD	1851	1	135	12	4	2003	4		4

A B	C	D	E	F	G	Н		J	K	L	М
	0 102119 Activation 24HR 88 Circuits [A-L] 102419	GILLIBRAND	2145		37	58	7	2247	7	_	7
	0 102119 Activation 24HR 88 Circuits [A-L] 102419	GILMAN	5		10			15	0		0
	0 102119 Activation_24HR_88 Circuits [A-L]_102419	GRANDAD	12		11	1		24	0		0
	0 102119 Activation_24HR_88 Circuits [A-L]_102419	GRAPEVINE PEAK						0	0		0
	0 102119 Activation_24HR_88 Circuits [A-L]_102419	GREAT SALT	484		24	11	1	520	1		1
	0 102119 Activation_24HR_88 Circuits [A-L]_102419	GUNSITE	2		3			5	0		0
	0 102119 Activation 24HR 88 Circuits [A-L] 102419	HANDY	1205		35	46	5	1291	5	1	4
	0 102119 Activation_24HR_88 Circuits [A-L]_102419	HARRIER	1979	4	58	20	9	2070	9	1	8
	0 102119 Activation_24HR_88 Circuits [A-L]_102419	HERO	1302		110	32	9	1453	9	<u>'</u>	9
	0 102119 Activation_24HR_88 Circuits [A-L]_102419	HOVATTER	1407		52	50	15	1524	15	1	14
	0 102119 Activation_24HR_88 Circuits [A-L]_102419	HUGHES LAKE	1118	4	53	19	4	1198	4	'	4
		IDA	2111	1	62	48	5	2227	5	2	3
	0 102119 Activation_24HR_88 Circuits [A-L]_102419	IRAN	1533	<u> </u>	39	34	5	1611	5	2	4
	0 102119 Activation_24HR_88 Circuits [A-L]_102419	IRVINE PARK	1000			34		0	0	1	- 0
	0 102119 Activation_24HR_88 Circuits [A-L]_102419	JARVIS	824		46	15	2	887	2		2
	0 102119 Activation_24HR_88 Circuits [A-L]_102419		3023	1	37	39	9	3109	9	4	- 2
	0 102119 Activation_24HR_88 Circuits [A-L]_102419	JULIUS	1654	'	67	27	16	1764	16	1	12
	0 102119 Activation_24HR_88 Circuits [A-L]_102419	KIRBY	1553		32	32	8	1625	0	3	13
	0 102119 Activation_24HR_88 Circuits [A-L]_102419	KOREA	1493		55	70	0		0		- 0
	0 102119 Activation_24HR_88 Circuits [A-L]_102419	LA GRANDE	1493		33	70	9	1627	9		9
	0 102119 Activation_24HR_88 Circuits [A-L]_102419	LAUDA	4405		27	50	-	4577	0		- 0
	0 102119 Activation_24HR_88 Circuits [A-L]_102419	LEMONADE	1485		37	50	5	1577	5		
	0 102119 Activation_24HR_88 Circuits [A-L]_102419	LOCKNER	1448		23	42	9	1522	9	2	- /
	0 102119 Activation_24HR_88 Circuits [A-L]_102419	LOUCKS	56					56	0		0
	0 102119 Activation_24HR_88 Circuits [A-L]_102419	LYONS	3474	1	95	26	2	3598	2		2
	0 10/21/19 Activation_24HR_90 Circuits [M-Z]_10/24/19	MALOY	960	1	30	12	1	1004	1		1
	0 10/21/19 Activation_24HR_90 Circuits [M-Z]_10/24/19	MAMBA	2019	1	115	22	2	2159	2		2
	0 10/21/19 Activation_24HR_90 Circuits [M-Z]_10/24/19	MARCUS	1420 377		31	34	3	1488	3		3
	0 10/21/19 Activation_24HR_90 Circuits [M-Z]_10/24/19	MIDDLE ROAD	1723			20	e	410	0		0
520 10/24/2019 23:0	0 10/21/19 Activation_24HR_90 Circuits [M-Z]_10/24/19	MODJESKA	1593		26 38	32 11	0	1787	0		0
	0 10/21/19 Activation_24HR_90 Circuits [M-Z]_10/24/19	MONARCH					1	1643	1		1
522 10/24/2019 23:0	0 10/21/19 Activation_24HR_90 Circuits [M-Z]_10/24/19	MORGANSTEIN	1911		91	33	3	2038	3	1	2
523 10/24/2019 23:0	0 10/21/19 Activation_24HR_90 Circuits [M-Z]_10/24/19	MORITZ	1901		48	43	2	1994	2		2
	0 10/21/19 Activation_24HR_90 Circuits [M-Z]_10/24/19	MORONGO	869		22	17	8	916	8		8
	0 10/21/19 Activation_24HR_90 Circuits [M-Z]_10/24/19	MUNICH	2353		51	7	1	2412	1		1
	0 10/21/19 Activation_24HR_90 Circuits [M-Z]_10/24/19	NAPA	1078		40	34	5	1157	5		5
	0 10/21/19 Activation_24HR_90 Circuits [M-Z]_10/24/19	NAPOLEON	977	3	29	49	14	1072	14		14
	0 10/21/19 Activation_24HR_90 Circuits [M-Z]_10/24/19	NATIONS	490		10	10 28	5	515	5		5
	0 10/21/19 Activation_24HR_90 Circuits [M-Z]_10/24/19	NEARGATE	1524 988		63 22		5	1620 1040	5	1	4
	0 10/21/19 Activation_24HR_90 Circuits [M-Z]_10/24/19	NEPAL	1997	4	40	26 45	4	2089	4		4
	0 10/21/19 Activation_24HR_90 Circuits [M-Z]_10/24/19	NERO	2068	2	58	45	6	2181	6		- 6
	0 10/21/19 Activation_24HR_90 Circuits [M-Z]_10/24/19	NORTHPARK	2008	3	2	40	0	2187	0		0
	0 10/21/19 Activation_24HR_90 Circuits [M-Z]_10/24/19	OLIVER	965		19	15	4	1003	0		- 0
	0 10/21/19 Activation_24HR_90 Circuits [M-Z]_10/24/19	OLYMPIAD	1235		81	27	4		4		4
	0 10/21/19 Activation_24HR_90 Circuits [M-Z]_10/24/19	ONBORD					/	1350	/		
	0 10/21/19 Activation_24HR_90 Circuits [M-Z]_10/24/19	PASCAL	1647		38	50	4	1739	4		4
	0 10/21/19 Activation_24HR_90 Circuits [M-Z]_10/24/19	PEARCE	566		/	9	1	583	1		1
	0 10/21/19 Activation_24HR_90 Circuits [M-Z]_10/24/19	PENSTOCK	1806		60	63	15	1944	15		15
539 10/24/2019 23:0	0 10/21/19 Activation_24HR_90 Circuits [M-Z]_10/24/19	PHEASANT	169		3	2	2	176	2		2

_ A	В	C	D	Е	F	G	Н	1	J	K	L	M
40 10/24/2019	23:00	10/21/19 Activation_24HR_90 Circuits [M-Z]_10/24/19	PICK	921	2	34	27	3	987	3		3
41 10/24/2019	23:00	10/21/19 Activation_24HR_90 Circuits [M-Z]_10/24/19	PICKENS	1426		36	10	2	1474	2		2
42 10/24/2019	23:00	10/21/19 Activation_24HR_90 Circuits [M-Z]_10/24/19	POPPET FLATS	583		45	21	4	653	4		4
43 10/24/2019	23:00	10/21/19 Activation_24HR_90 Circuits [M-Z]_10/24/19	PRONGHORN	818	9	22	19	2	870	2		2
10/24/2019	23:00	10/21/19 Activation_24HR_90 Circuits [M-Z]_10/24/19	PURCHASE	147		90	1		238	0		0
45 10/24/2019	23:00	10/21/19 Activation_24HR_90 Circuits [M-Z]_10/24/19	PYLE	335		29	2		366	0		0
46 10/24/2019	23:00	10/21/19 Activation_24HR_90 Circuits [M-Z]_10/24/19	RAMAC	766		99	4	1	870	1		1
47 10/24/2019	23:00	10/21/19 Activation_24HR_90 Circuits [M-Z]_10/24/19	RANKIN	90		1			91	0		0
48 10/24/2019	23:00	10/21/19 Activation_24HR_90 Circuits [M-Z]_10/24/19	RED MOUNTAIN	296	1	55			352	0		0
49 10/24/2019	23:00	10/21/19 Activation_24HR_90 Circuits [M-Z]_10/24/19	REJADA	972	1	54	7	3	1037	3		3
50 10/24/2019	23:00	10/21/19 Activation_24HR_90 Circuits [M-Z]_10/24/19	RESORT	1		6			7	0		0
51 10/24/2019	23:00	10/21/19 Activation_24HR_90 Circuits [M-Z]_10/24/19	REVERSE PEAK	498		47	3		548	0		0
52 10/24/2019	23:00	10/21/19 Activation_24HR_90 Circuits [M-Z]_10/24/19	RIVA	3055		58	41	4	3158	4		4
10/24/2019	23:00	10/21/19 Activation_24HR_90 Circuits [M-Z]_10/24/19	ROCKWELL	1478		37	59	15	1589	15		15
10/24/2019	23:00	10/21/19 Activation_24HR_90 Circuits [M-Z]_10/24/19	ROSA	3661	1	68	87	21	3838	21		21
55 10/24/2019	23:00	10/21/19 Activation_24HR_90 Circuits [M-Z]_10/24/19	RUSTIC	2941	2	87	57	7	3094	7	1	6
56 10/24/2019	23:00	10/21/19 Activation_24HR_90 Circuits [M-Z]_10/24/19	RYE	1002		41	26	5	1074	5		5
57 10/24/2019	23:00	10/21/19 Activation_24HR_90 Circuits [M-Z]_10/24/19	SADDLEBACK	7		2			9	0		0
58 10/24/2019	23:00	10/21/19 Activation_24HR_90 Circuits [M-Z]_10/24/19	SAGE	400		8	5	1	414	1		1
59 10/24/2019	23:00	10/21/19 Activation_24HR_90 Circuits [M-Z]_10/24/19	SAN NICHOLAS	3440	1	102	16	5	3564	5	1	4
60 10/24/2019	23:00	10/21/19 Activation_24HR_90 Circuits [M-Z]_10/24/19	SAND CANYON	2070	2	73	52	8	2205	8	2	6
61 10/24/2019	23:00	10/21/19 Activation_24HR_90 Circuits [M-Z]_10/24/19	SANTORINI	1281		32	57	7	1377	7		7
62 10/24/2019	23:00	10/21/19 Activation_24HR_90 Circuits [M-Z]_10/24/19	SAUNDERS	2439		27	19	7	2492	7		7
63 10/24/2019	23:00	10/21/19 Activation_24HR_90 Circuits [M-Z]_10/24/19	SAVORY	1535		55	50	7	1647	7		7
64 10/24/2019	23:00	10/21/19 Activation_24HR_90 Circuits [M-Z]_10/24/19	SCHMIDT	1294		46	52	10	1402	10		10
65 10/24/2019		10/21/19 Activation_24HR_90 Circuits [M-Z]_10/24/19	SEABOARD	545		81	4		630	0		0
66 10/24/2019	23:00	10/21/19 Activation_24HR_90 Circuits [M-Z]_10/24/19	SEAFORTH	2205		41	75	32	2353	32		32
67 10/24/2019		10/21/19 Activation_24HR_90 Circuits [M-Z]_10/24/19	SESPE	18					18	0		0
68 10/24/2019		10/21/19 Activation_24HR_90 Circuits [M-Z]_10/24/19	SEXTON	3182		78	34	5	3299	5		5
69 10/24/2019	_	10/21/19 Activation_24HR_90 Circuits [M-Z]_10/24/19	SEYMOUR			3			3	0		0
70 10/24/2019	+	10/21/19 Activation_24HR_90 Circuits [M-Z]_10/24/19	SIAM	2051	1	31	29	9	2121	9		9
71 10/24/2019		10/21/19 Activation_24HR_90 Circuits [M-Z]_10/24/19	SKY HI	1472		29	54	29	1584	29		29
72 10/24/2019		10/21/19 Activation_24HR_90 Circuits [M-Z]_10/24/19	SOGGY	898		21	26	7	952	7	1	6
73 10/24/2019		10/21/19 Activation_24HR_90 Circuits [M-Z]_10/24/19	SONOMA	1702	2	39	50	11	1804	11		11
74 10/24/2019		10/21/19 Activation_24HR_90 Circuits [M-Z]_10/24/19	SPANADA	1070		25	25	7	1127	7		7
75 10/24/2019		10/21/19 Activation_24HR_90 Circuits [M-Z]_10/24/19	STEARNS	2239		91	46	4	2380	4		4
76 10/24/2019		10/21/19 Activation_24HR_90 Circuits [M-Z]_10/24/19	STEVENSON	32		3			35	0		0
77 10/24/2019		10/21/19 Activation_24HR_90 Circuits [M-Z]_10/24/19	STORES	467		69	4	1	541	1		1
78 10/24/2019		10/21/19 Activation_24HR_90 Circuits [M-Z]_10/24/19	STRATHERN	2538		82	34	3	2657	3		3
79 10/24/2019		10/21/19 Activation_24HR_90 Circuits [M-Z]_10/24/19	SWEETWATER	2147		85	42	11	2285	11		11
80 10/24/2019		10/21/19 Activation_24HR_90 Circuits [M-Z]_10/24/19	TAPO	1280		50	24	5	1359	5		- 5
81 10/24/2019		10/21/19 Activation 24HR 90 Circuits [M-Z] 10/24/19	TEJON	445		29	10	3	487	3		3
i82 10/24/2019		10/21/19 Activation_24HR_90 Circuits [M-Z]_10/24/19	TENNECO	4586	1	75	70	14	4746	14		14
i83 10/24/2019		10/21/19 Activation 24HR 90 Circuits [M-Z] 10/24/19	TETLEY	789	+	54	16	3	862	3		3
i84 10/24/2019			THACHER	2050	1	71	18	4	2144	4		
		10/21/19 Activation_24HR_90 Circuits [M-Z]_10/24/19	TICO	1873	'	80	30	8	1991	8		- β
		10/21/19 Activation_24HR_90 Circuits [M-Z]_10/24/19	TIMBER CANYON	665		24	50	1	695	1		- 1
86 10/24/2019	23:00	10/21/19 Activation_24HR_90 Circuits [M-Z]_10/24/19	TIMBER CANTON	000		27	3	'	093	'		

	Α	В	C	D	Е	F	G	Н	1	J	K	L	М
683	10/24/2019	23:00	10/21/19 Activation_24HR_90 Circuits [M-Z]_10/24/19	TETLEY	789		54	16	3	862	3		3
684	10/24/2019	23:00	10/21/19 Activation_24HR_90 Circuits [M-Z]_10/24/19	THACHER	2050	1	71	18	4	2144	4		4
685	10/24/2019	23:00	10/21/19 Activation_24HR_90 Circuits [M-Z]_10/24/19	TICO	1873		80	30	8	1991	8		8
686	10/24/2019	23:00	10/21/19 Activation_24HR_90 Circuits [M-Z]_10/24/19	TIMBER CANYON	665		24	5	1	695	1		1
687	10/24/2019	23:00	10/21/19 Activation_24HR_90 Circuits [M-Z]_10/24/19	TITAN	1386	5	55	46	8	1500	8		8
688	10/24/2019	23:00	10/21/19 Activation_24HR_90 Circuits [M-Z]_10/24/19	TIVO	20	6	34			60	0		0
689	10/24/2019	23:00	10/21/19 Activation_24HR_90 Circuits [M-Z]_10/24/19	TOGA	2031		33	38	6	2108	6		6
690	10/24/2019	23:00	10/21/19 Activation_24HR_90 Circuits [M-Z]_10/24/19	TOLL	26		29			55	0		0
691	10/24/2019	23:00	10/21/19 Activation_24HR_90 Circuits [M-Z]_10/24/19	TRUMPET	2328		78	47	11	2464	11		11
692	10/24/2019	23:00	10/21/19 Activation_24HR_90 Circuits [M-Z]_10/24/19	TUNA	566	1	51	1		619	0		0
693	10/24/2019	23:00	10/21/19 Activation_24HR_90 Circuits [M-Z]_10/24/19	TWIN LAKES	2147		32	36	10	2225	10		10
694	10/24/2019	23:00	10/21/19 Activation_24HR_90 Circuits [M-Z]_10/24/19	TWIN PEAKS	1		1			2	0		0
695	10/24/2019	23:00	10/21/19 Activation_24HR_90 Circuits [M-Z]_10/24/19	VARGAS	1559		35	37	12	1643	12		12
696	10/24/2019	23:00	10/21/19 Activation_24HR_90 Circuits [M-Z]_10/24/19	VASQUEZ	2152	1	22	52	8	2235	8		8
697	10/24/2019	23:00	10/21/19 Activation_24HR_90 Circuits [M-Z]_10/24/19	VERDEMONT			10			10	0		0
698	10/24/2019	23:00	10/21/19 Activation_24HR_90 Circuits [M-Z]_10/24/19	VERDUGO	2686	1	71	15	4	2777	4		4
699	10/24/2019	23:00	10/21/19 Activation_24HR_90 Circuits [M-Z]_10/24/19	VETERANS	1923	2	24	19	5	1973	5		5
700	10/24/2019	23:00	10/21/19 Activation_24HR_90 Circuits [M-Z]_10/24/19	VIENTO	2899		114	75	18	3106	18	2	16
701	10/24/2019	23:00	10/21/19 Activation_24HR_90 Circuits [M-Z]_10/24/19	WINERY	796	3	23	25	1	848	1		1
702	10/24/2019	23:00	10/21/19 Activation_24HR_90 Circuits [M-Z]_10/24/19	WOBEGONE	1098		19	29	8	1154	8		8
703	10/24/2019	23:00	10/21/19 Activation_24HR_90 Circuits [M-Z]_10/24/19	YOSEMITE	1209	5	65	36	4	1319	4		4
704	10/24/2019	23:00	10/21/19 Activation_24HR_90 Circuits [M-Z]_10/24/19	ZENDA	307		5	8		320	0		0
705	10/24/2019	23:30	10/21/19 Activation_RESTORATION_(CUDDEBACK, METTLER CIRCUITS)_10/2-	CUDDEBACK	315		6	3	1	325	1		1
706	10/24/2019	23:30	10/21/19 Activation_RESTORATION_(CUDDEBACK, METTLER CIRCUITS)_10/2-	METTLER	487		9	15	3	514	3		3
707				Totals	281,826	137	9,539	5,660	1,138	298,300	1,135	58	1,091

Communications for Friday 10/25/19 @ 0500												
CUSTOMER MESSAGING								CRITICAL CARE CUSTOMERS				
DATE	TIME SEN T	Communication	Circuits	Residential Unassigned	Essential	Major	Medical Baseline	Critical	TOTALS	Delivered	Undelivered	Grand Total
10/25/2019	23:30	102119 Activation_Restoration_(Cuddeback, Metttler Circuits)_10/24/19	CUDDEBACK	314	0	6	3	0	323	0	0	0
10/25/2019	23:30	102119 Activation_Restoration_(Cuddeback, Metttler Circuits)_10/24/19	METTLER	487	0	9	15	3	514	2	0	2
10/25/2019	23:58	102119 Activation_Restoration_(Condor RAR 1539)_10/24/19	CONDOR	1374	0	48	34	8	1464	8	0	8
10/25/2019	2:30	102119 Activation_Restoration_(Condor 74)_10/24/19	CONDOR	61	0	13	0	0	74	0	0	0
10/25/2019	2:30	102119 Activation_RESTORATION_2 Circuits_10/25/19	GNATCATCHER	1344	0	46	47	10	1447	9	0	9
10/25/2019	2:30	102119 Activation_RESTORATION_2 Circuits_10/25/19	ZONE	1149	0	56	23	3	1231	2	0	2
10/25/2019	2:30	102119 Activation_RESTORATION_Dartmouth Circuit_10/25/19	DARTMOUTH	1221	0	62	40	12	1335	8	0	8
10/25/2019	2:30	102119 Activation_RESTORATION_Rainbow Circuit_10/25/19	RAINBOW	17	0	2	0	0	19	0	0	0
10/25/2019	2:30	102119 Activation_RESTORATION_Balcom Circuit_(PS1066)_10/25/19	BALCOM	237	0	8	1	0	246	2	0	2
10/25/2019	4:44	102119 Activation_RESTORATION_Tanager Circuit_10/25/19	TANAGER	1470	0	10	46	13	1539	13	0	13
10/25/2019	4:54	102119 Activation_RESTORATION_Tuba (RAR0225) Circuit_10/25/19	TUBA	2	2	21	0	0	25	0	0	0
									0	0		0
			Totals	7,676	2	281	209	49	8,217	44	-	44
			Grand Totals	753,020	440	#####	14,995	3,110	797,326	3,024	125	3,041

Communications	for Friday 10/25/19

CUSTOMER MESSAGING								CRITICAL CARE CUSTOMERS		
DATE TIME Communication	Circuits	Residential	Essential	Major	Medical	Critical	TOTALS	Delivered	Undelivered	
SENT		Unassigned	Zooontial	major	Baseline			Donivorou	-	Grana rotar
10/25/2019 23:30 102119 Activation_Restoration_(Cuddeback, Metttler Circuits)_10/24/19	CUDDEBACK	314 487	0	9	3	3		3	0	0
10/25/2019 23:30 102119 Activation_Restoration_(Cuddeback, Metttler Circuits)_10/24/19	METTLER	1374	0	_	15 34				0	
10/25/2019 23:58 102119 Activation_Restoration_(Condor RAR 1539)_10/24/19	CONDOR	1374	0	48 13		8		8	0	-
10/25/2019 2:30 102119 Activation_Restoration_(Condor 74)_10/24/19	CONDOR	1344	0	46	0 47	10		10	0	
10/25/2019 2:30 102119 Activation_RESTORATION_2 Circuits_10/25/19	GNATCATCHER		0						0	-
10/25/2019 2:30 102119 Activation_RESTORATION_2 Circuits_10/25/19	ZONE	1149	U	56	23	3		3	0	3
10/25/2019 2:30 102119 Activation_RESTORATION_Dartmouth (PS0109)_Circuit_10/25/19	DARTMOUTH	574		15	22	9		9	0	9
10/25/2019 2:30 102119 Activation_RESTORATION_Rainbow Circuit_10/25/19	RAINBOW	17	U	2	U	U	19	0	0	
10/25/2019 2:30 102119 Activation_RESTORATION_Balcom Circuit_(PS1086)_10/25/19	BALCOM	4470		40	40	40	4500	40	0	
10/25/2019 4:44 102119 Activation_RESTORATION_Tanager Circuit_10/25/19	TANAGER	1470	0	10	46	13		13	0	
10/25/2019 4:54 102119 Activation_RESTORATION_Tuba (RAR0225) Circuit_10/25/19	TUBA	2	2	21	0	0		0	0	
10/25/2019 13:10 10/21/19 Activation_RESTORED_Dartmouth_10/25/19	DARTMOUTH	1221		62	40	12		12	0	
10/25/2019 13:10 102119 Activation_RESTORATION_RAINBOW_(RAR1941 TO EOL)_Circuit_10/25/19		17		2		0			0	
10/25/2019 13:10 102119 Activation_RESTORATION_STEEL_(RAR1637)_Circuit_10/25/19	STEEL	11	1	22		0	34	0	0	
10/25/2019 13:30 102119 Activation_RESTORATION_Castro_(not including McKevett PT)_Circuit_10/25		2510	1	53	20	6		6	0	_
10/25/2019 15:35 102119 Activation_RESTORATION_4 Circuit_10/25/19	AMETHYST	1441		24	51	8	1524	8	0	
10/25/2019 15:35 102119 Activation_RESTORATION_4 Circuit_10/25/19	MORA	2341	1	67	45	5	2459	5	0	
10/25/2019 15:35 102119 Activation_RESTORATION_4 Circuit_10/25/19	PYTHON	1341	3	45	28	- /	1424	/	0	
10/25/2019 15:35 102119 Activation_RESTORATION_4 Circuit_10/25/19	TAHQUITZ	121		9	2	- 1	133	1	0	
10/25/2019 16:30 102119 Activation_RESTORATION_Estaban-RAR7446_10/25/19	ESTABAN	111		26	1		138		0	
10/25/2019 18:30 102119 Activation_RESTORATION_Huckleberry_10/25/19	HUCKLEBERRY						0		0	
10/25/2019 16:40 102119 Activation_RESTORATION_Condor RAR1539_0/25/20	CONDOR	1313		35	34	8		8	0	
10/25/2019 16:40 102119 Activation_RESTORATION_Estaban RAR0569_10/25/20	ESTABAN	199		18			217		0	
10/25/2019 102119 Activation_RESTORATION_BALCOM_(PS1066)_Circuit_102519	BALCOM						0	0		0
10/25/2019 18:00 10/21/19 Activation_48HR_29 Circuits_10/25/19	BIRCHIM	511	4	11	9	2	537	2		2
10/25/2019 18:00 10/21/19 Activation_48HR_29 Circuits_10/25/19	BLUE RIDGE	29		2			31			
10/25/2019 18:00 10/21/19 Activation_48HR_29 Circuits_10/25/19	CHILLON	551		6	8	1	566	1		1
10/25/2019 18:00 10/21/19 Activation_48HR_29 Circuits_10/25/19	COBRA	1668		31	11	5	1715	5		5
10/25/2019 18:00 10/21/19 Activation_48HR_29 Circuits_10/25/19	CRESTLINE	725		10	7		742			
10/25/2019 18:00 10/21/19 Activation_48HR_29 Circuits_10/25/19	CUSHENBURY	1		2			3			
10/25/2019 18:00 10/21/19 Activation_48HR_29 Circuits_10/25/19	DEALER	1525	2	53	46	19	1645	17	2	19
10/25/2019 18:00 10/21/19 Activation_48HR_29 Circuits_10/25/19	DOBLE	1		1			2			
10/25/2019 18:00 10/21/19 Activation_48HR_29 Circuits_10/25/19	FINGAL	773	1	20	25	8	827	8		8
10/25/2019 18:00 10/21/19 Activation_48HR_29 Circuits_10/25/19	MONTREAL	1023	1	41	8	1	1074	1		1
10/25/2019 18:00 10/21/19 Activation_48HR_29 Circuits_10/25/19	MORITZ	1901		48	43	2	1994	2		2
10/25/2019 18:00 10/21/19 Activation_48HR_29 Circuits_10/25/19	NORTH BAY	203		2	2		207			
10/25/2019 18:00 10/21/19 Activation_48HR_29 Circuits_10/25/19	PENSTOCK	1807		60	63	15		15		15
10/25/2019 18:00 10/21/19 Activation_48HR_29 Circuits_10/25/19	PUFF	20	1	4			25			
10/25/2019 18:00 10/21/19 Activation_48HR_29 Circuits_10/25/19	QUIXOTE			1			1			
10/25/2019 18:00 10/21/19 Activation_48HR_29 Circuits_10/25/19	SCOUT	4					4			
10/25/2019 18:00 10/21/19 Activation_48HR_29 Circuits_10/25/19	SEAFORTH	2205		41	75	32		32		32
10/25/2019 18:00 10/21/19 Activation_48HR_29 Circuits_10/25/19	SEELEY	711		8	14	3	736	3		3
10/25/2019 18:00 10/21/19 Activation_48HR_29 Circuits_10/25/19	SINKER	13					13			
10/25/2019 18:00 10/21/19 Activation_48HR_29 Circuits_10/25/19	SKYLAND	827		6	12	3	848	3		3
10/25/2019 18:00 10/21/19 Activation_48HR_29 Circuits_10/25/19	SUN VILLAGE	1394		56	40	17	1507	17		17
10/25/2019 18:00 10/21/19 Activation_48HR_29 Circuits_10/25/19	TITAN	1386	5	55	46	8	1500	8		8
10/25/2019 18:00 10/21/19 Activation_48HR_29 Circuits_10/25/19	TUFA	107		4			111			
10/25/2019 18:00 10/21/19 Activation_48HR_29 Circuits_10/25/19	TWIN PEAKS	1		1			2			
10/25/2019 18:00 10/21/19 Activation_48HR_29 Circuits_10/25/19	VALLEY OF THE MOON	609		5	10		624			
10/25/2019 18:00 10/21/19 Activation_ALL CLEAR_72 Circuits [A-E]_10/25/19	ABACUS	2320	1	52	56	15		15		15
10/25/2019 18:00 10/21/19 Activation_ALL CLEAR_72 Circuits [A-E]_10/25/19	ALEXANDER	587		9	10	3	609	3		3

1900/2009 1809 00/119 Anthone, ALL CEAR, 72 Commis (AE), 190719 ARRAND 1904 17 3 1897 2 1 3 1907/2009 1909 00/119 Anthone, ALL CEAR, 72 Commis (AE), 190719 ATRIVITO 2281 3 8 44 7 240 7 7 7 7 7 7 7 7 7	10/25/2019 18:00 10/21/19 Activation ALL CLEAR 72 Circuits [A-E] 10/25/19	ANACONDA	1598		34	45	15	1692	15		15
1902/09/19 1800 1901 24 1907 24 1907 25 27 26 27 27 28 28 28 28 28 28				1						1	3
1902/2019 1809 18			1034		17	18	5	1074	5		5
1800/0299 1800 20119 Astronov, ALL CERAT 7 Combin (ACE) (20109 ATMORE 2021 380 2 380 2 380 2 380 3 6 3 6 3 3			2281	3	94	46	7	2431	7		7
100000091 1800 1921/19 Answer, ALL CLEAR 72 Crossis p. AEL (1907/19 ANSWER 7802 7802 7802 7805 79 1 7			877		58	9	2	946	2		2
1909/2019 1800 1921/19 Amstern, ALL CLEAR 72 crows 1641 1920/19 BADOER 1990 64 66 12 2677 12 17 19 19 19 19 19 19 19			2802		138	13	6	2959	6		6
1902/0919 1800 192/119 Answine, ALL CLEAR, 72 Crowsis, PCE, 192/19 BARKEY FATS 1964 4.5 11 1 2686 1 1 1 1 1 1 1 1 1			1413	1	99	42	10	1565	10		10
1902/0019 18:09 10:1119 10:1			1959				12	2075	12		12
1900/2019 18:00 10:1119 Facilitation 14:10 15:10 15:10 16:10 1			1994		42	11	1	2048	1		1
1902/0019 18:00 10:1119 Answer, ALL CLEAR 7, Chrowle (Fel., 1902/19) BERNAULEY 75 10 15 7 M 2 7 2 1 1 1 1 1 1 1 1 1			573		48	8	2	631	2		2
1902/2019 15:00 102/119 Activation, ALL CLEAR, 72 Crossins (AEL, 1002/119 BBNNCO 1541 38 55 13 1465 17 19 19 19 19 19 19 19			29			1		30			
1902/2019 18:00 102/119 Advation, ALL CLEAR, 72 Crossins [AE], 102/119 80 PALLS 13 13 14 13 13 10 13 10 13 14 15 13 10 10 10 10 10 10 10			756		10	16	2	784	2		2
1905/2019 18:00 102110 Astronomy ALL CLEAR, 72 Commis AE, 1002019 SID ROCK 227 47 44 9 2931 9 9 9 1002009 18:00 002110 Astronomy ALL CLEAR, 72 Commis AE, 1002019 SID ROCK 227 47 44 9 2931 9 9 9 1002009 18:00 002110 Astronomy ALL CLEAR, 72 Commis AE, 1002019 SID ROCK 227 47 44 9 2341 4 4 4 4 4 4 4 4 4		BIANCO	1541		36	55	13	1645	13		13
1905/2019 1500 102/119 Antwister, ALL CLEAR, 72 Combis 64, 1100019 100 1		BIG FALLS	135		9	3		147			
10052019 1800 102/110 Antonion ALL CLEAR, 72 Combs K-E_10050710 1800 1800 102/110 Antonion ALL CLEAR, 72 Combs K-E_10050710 1800 1800 102/110 Antonion ALL CLEAR, 72 Combs K-E_10050710 1800 102/110 Antonion ALL CLEAR, 72 Combs K-E_10050710 180		1	2827		47	48	9	2931	9		9
10052019 1380 002119 Antwaton, ALL CLEAR, 72 Controls (AE, 102519) 0.1269		BING	2260		45	35	4	2344	4		4
10052019 1800 002/110 Antwaten, ALL CLEAR, 72 Crows IA-EL 102519 SILEND 2300 35 44 10 2389 10		BLACKFOOT	1143		37	15	4	1199	4		4
1005/2019 1800 00/21178 Activation, ALL CLEAR 7.2 Circusts A=1, 10/25/19 8 DONEWILE 314 26 3 3.42 2 2.2 2.2 10/25/2019 1800 00/21178 Activation, ALL CLEAR 7.2 Circusts A=1, 10/25/19 8 BREINNN 2418 5 3 3 9 2310 8 1 9 10/25/2019 1800 00/21178 Activation, ALL CLEAR 7.2 Circusts A=1, 10/25/19 8 BREINNN 2418 5 3 3 9 2310 8 1 1 9 10/25/2019 1800 00/21178 Activation, ALL CLEAR 7.2 Circusts A=1, 10/25/19 8 BREINNN 2418 5 8 1 1 1 1 1 1 1 1 1		1	2300		35	44	10	2389	10		10
10050019 1800 1002119 Activation, ALL CLEAR, 72 Circuits Act, 1002119 800400ET 681 7 24 20 2 734 2 2 2 10025019 1800 1002119 Activation, ALL CLEAR, 72 Circuits Act, 1002119 800400AST 3 2 8 1 1 1 1 1 1 1 1 1		BONNEVILLE	314		25	3		342			
100260019 1800 1002119 Activation, ALL CLEAR, 72 Creatils, AEE, 1002919 10026019 1800 1002119 Activation, ALL CLEAR, 72 Creatils, AEE, 1002919 10026019 1800 1002119 Activation, ALL CLEAR, 72 Creatils, AEE, 1002919 10026019 1800 1002119 Activation, ALL CLEAR, 72 Creatils, AEE, 1002919 10026019 1800 1002119 Activation, ALL CLEAR, 72 Creatils, AEE, 1002919 10026019 1800 1002119 Activation, ALL CLEAR, 72 Creatils, AEE, 1002919 10026019 1800 1002119 Activation, ALL CLEAR, 72 Creatils, AEE, 1002919 10026019 1800 1002119 Activation, ALL CLEAR, 72 Creatils, AEE, 1002919 10026019 1800 1002119 Activation, ALL CLEAR, 72 Creatils, AEE, 1002919 10026019 1800 1002119 Activation, ALL CLEAR, 72 Creatils, AEE, 1002919 10026019		BOUQUET	681	7	24	20	2	734	2		2
100550011 1800 1002119 Activation, ALL CLEAR 7.2 Cimute, PAE, 100519 20 1801 1801 1002119 Activation, ALL CLEAR 7.2 Cimute, PAE, 100519 20 20 20 20 20 20 20 2		BRENNAN	2418		53	33	9	2513	8	1	9
10050019 1800 1002110 Actuation ALL CLEAR 72 Cironts AE, 1005119 BUFFER 901 18 19 0 1034 0 2 2 1422 2 2 2 10050019 1800 1002110 Actuation ALL CLEAR 72 Cironts AE, 1005119 CASSAR 2307 47 47 7 2460 0 1 7 7 10050019 1800 1002110 Actuation ALL CLEAR 72 Cironts AE, 1005119 CASSAR 2307 47 47 7 2460 0 1 7 7 10050019 1800 1002110 Actuation ALL CLEAR 72 Cironts AE, 1005119 CASSAR 2307 47 47 7 2460 0 1 7 7 10050019 1800 1002110 Actuation ALL CLEAR 72 Cironts AE, 1005119 CASSAR 2307 47 47 7 2460 0 1 7 7 10050019 1800 1002110 Actuation ALL CLEAR 72 Cironts AE, 1005119 CALGROVE 1762 1 82 36 4 1990 13 1 14 10050019 1800 1002110 Actuation ALL CLEAR 72 Cironts AE, 1005119 CALGROVE 1762 1 82 36 4 1890 4 4 4 10050019 1800 1002110 Actuation ALL CLEAR 72 Cironts AE, 1005119 CALGROVE 1762 1 82 1 8 7 364 1 8 1 8 1 1 1 1 1 1		BROADCAST	3	2	8			13			
1902/20019 1800 1002/110 Activation ALL CLEAR 7.2 Crowsis A.E. . 1002/110 CADWAY 3406 81 34 6 327 6 6 1002/20019 1800 1002/110 Activation ALL CLEAR 7.2 Crowsis A.E. . 1002/110 CADWAY 3406 81 34 6 327 6 6 6 7 7 2488 6 1 7 7 7 2488 6 7 7 7 2488 6 7 7 7 2488 6 7 7 7 2488 6 7 7 7 2488 7 7 7 7 7 7 7 7 7		BUFFER	991		18	19	6	1034	6		6
10/25/2019 18:00 10/21/19 Activation, ALL CLEAR, 72 Circusts [A-E], 10/25/19 CAESAR 2007 47 47 7 2468 0 1 77 10/25/2019 18:00 10/21/19 Activation, ALL CLEAR, 72 Circusts [A-E], 10/25/19 CALGROVE 1762 1 22 36 4 1885 4 4 10/25/2019 18:00 10/21/19 Activation, ALL CLEAR, 72 Circusts [A-E], 10/25/19 CALGROVE 1762 1 22 36 4 1885 4 4 10/25/2019 18:00 10/21/19 Activation, ALL CLEAR, 72 Circusts [A-E], 10/25/19 CALGROVE 1762 1 22 36 4 1885 4 4 4 10/25/2019 18:00 10/21/19 Activation, ALL CLEAR, 72 Circusts [A-E], 10/25/19 CALGROVE 1762 1 22 36 4 1885 4 4 4 10/25/2019 18:00 10/21/19 Activation, ALL CLEAR, 72 Circusts [A-E], 10/25/19 CALGROVE 1762 1 2 2 3 3 5 5 1 1 1 1 1 1 1 1		BUTTERFIELD	1351		46	23	2	1422	2		2
18:00 1021/19 Activation ALL CLEAR, 72 Circuits [A-E] 1025/19 CAFE 1907 26 48 14 1995 13 1 14 1025/2019 18:00 1021/19 Activation ALL CLEAR, 72 Circuits [A-E] 1025/19 CALIENTE 16:28 18 4 18 9 1700 9 0 0 1025/2019 18:00 1021/19 Activation ALL CLEAR, 72 Circuits [A-E] 1025/19 CALIENTE 16:28 18 4 9 1700 9 0 0 1025/2019 18:00 1021/19 Activation ALL CLEAR, 72 Circuits [A-E] 1025/19 CAMP ANOELUS 269 8 7 304 1025/2019 18:00 1021/19 Activation ALL CLEAR, 72 Circuits [A-E] 1025/19 CAMP ANOELUS 269 8 7 304 1025/2019 18:00 1021/19 Activation ALL CLEAR, 72 Circuits [A-E] 1025/19 CAMP ANOELUS 269 8 7 304 1025/2019 18:00 1021/19 Activation ALL CLEAR, 72 Circuits [A-E] 1025/19 CAMP ANOELUS 269 8 7 304 1025/2019 18:00 1021/19 Activation ALL CLEAR, 72 Circuits [A-E] 1025/19 CAMPA ANOELUS 27 4 37:38 4 4 4 1025/2019 18:00 1021/19 Activation ALL CLEAR, 72 Circuits [A-E] 1025/19 CAMPA ANOELUS 27 4 37:38 4 4 4 1025/2019 18:00 1021/19 Activation ALL CLEAR, 72 Circuits [A-E] 1025/19 CAMPA ANOELUS 270 1 1 4 276 1 4 2	10/25/2019 18:00 10/21/19 Activation_ALL CLEAR_72 Circuits [A-E]_10/25/19	CADWAY	3406		81	34	6	3527	6		6
10252019 18:00 102119 Activation ALL CLEAR 72 Circuits [A-E] 102519 CALGROVE 1702 1 82 39 4 1885 4 4 4 10252019 18:00 102119 Activation ALL CLEAR 72 Circuits [A-E] 102519 CALGROVE 1702 1 82 39 4 1885 4 4 4 10252019 18:00 102119 Activation ALL CLEAR 72 Circuits [A-E] 102519 CALGROVE 1702 1 82 39 4 18:00 1700 9 9 9 9 9 10252019 18:00 102119 Activation ALL CLEAR 72 Circuits [A-E] 102519 CAMP ANOELUS 289 8 7 7 304 1 10252019 18:00 102119 Activation ALL CLEAR 72 Circuits [A-E] 102519 CAMP ANOELUS 289 3 2 164 1 10252019 18:00 102119 Activation ALL CLEAR 72 Circuits [A-E] 102519 CAMP ANOELUS 29 3 2 164 1 10252019 18:00 102119 Activation ALL CLEAR 72 Circuits [A-E] 102519 CAMP ANOELUS 29 3 2 1 10252019 18:00 102119 Activation ALL CLEAR 72 Circuits [A-E] 102519 CAMP ANOELUS 2 3 3 5 3 1 10252019 18:00 102119 Activation ALL CLEAR 72 Circuits [A-E] 102519 CAMP ANOELUS 2 3 3 5 3 1 10252019 18:00 102119 Activation ALL CLEAR 72 Circuits [A-E] 102519 CAMP ANOELUS 2 3 3 3 3 4 1 4 10252019 18:00 102119 Activation ALL CLEAR 72 Circuits [A-E] 102519 CAMP ANOELUS			2307		47	47	7	2408	6	1	7
10/25/2019 18:00 10/21/19 Activation, ALL CLEAR, 72 Circuits [A-E] 10/25/19 CAMP ANGELUS 29 8 7 384 10/25/2019 18:00 10/21/19 Activation, ALL CLEAR, 72 Circuits [A-E] 10/25/19 CAMP ANGELUS 29 8 7 384 10/25/2019 18:00 10/21/19 Activation, ALL CLEAR, 72 Circuits [A-E] 10/25/19 CAMP ANGELUS 29 3 2 184 10/25/2019 18:00 10/21/19 Activation, ALL CLEAR, 72 Circuits [A-E] 10/25/19 CAMAL 2 3 5 10/25/2019 18:00 10/21/19 Activation, ALL CLEAR, 72 Circuits [A-E] 10/25/19 CAMAL 2 3 5 10/25/2019 18:00 10/21/19 Activation, ALL CLEAR, 72 Circuits [A-E] 10/25/19 CAMAL 2 3 5 10/25/2019 18:00 10/21/19 Activation, ALL CLEAR, 72 Circuits [A-E] 10/25/19 CAMAL 7 7 7 7 7 7 7 7 7		CAFE	1907		26	48	14	1995	13	1	14
10025/2019 18:00 1002119 Activation, ALL CLEAR, 72 Circuits [A-E], 1002519 CAMP ANSELUS 299 8 7 304 10025/2019 18:00 1002119 Activation, ALL CLEAR, 72 Circuits [A-E], 1002519 CAMP BALDY 159 3 2 164 10025/2019 18:00 1002119 Activation, ALL CLEAR, 72 Circuits [A-E], 1002519 CAMP BALDY 159 3 2 164 10025/2019 18:00 1002119 Activation, ALL CLEAR, 72 Circuits [A-E], 1002519 CAMP BALDY 159 3 2 164 10025/2019 18:00 1002119 Activation, ALL CLEAR, 72 Circuits [A-E], 1002519 CANAL 2 3 3 5 10025/2019 18:00 1002119 Activation, ALL CLEAR, 72 Circuits [A-E], 1002519 CANAL 2 3 3 5 10025/2019 18:00 1002119 Activation, ALL CLEAR, 72 Circuits [A-E], 1002519 CAPANERO 270 1 1 4 276 10025/2019 18:00 1002119 Activation, ALL CLEAR, 72 Circuits [A-E], 1002519 CARNET 1729 1 50 41 8 1822 8 8 8 10025/2019 18:00 1002119 Activation, ALL CLEAR, 72 Circuits [A-E], 1002519 CARNELITA 21:05 32 47 9 2243 9 9 10025/2019 18:00 1002119 Activation, ALL CLEAR, 72 Circuits [A-E], 1002519 CARNELITA 21:05 32 47 9 2243 9 9 10025/2019 18:00 1002119 Activation, ALL CLEAR, 72 Circuits [A-E], 1002519 CARNELITA 21:05 32 47 9 2243 9 9 10025/2019 18:00 1002119 Activation, ALL CLEAR, 72 Circuits [A-E], 1002519 CARNELITA 21:05 32 47 9 2243 9 9 10025/2019 18:00 1002119 Activation, ALL CLEAR, 72 Circuits [A-E], 1002519 CARNELITA 21:05 32 47 9 2243 9 9 10025/2019 18:00 1002119 Activation, ALL CLEAR, 72 Circuits [A-E], 1002519 CARNELITA 21:05 3 3 3 3 3 3 3 3 3	10/25/2019 18:00 10/21/19 Activation ALL CLEAR 72 Circuits [A-E] 10/25/19	CALGROVE	1762	1	82	36	4	1885	4		4
1025/2019 18:00 10/21/19 Activation_ALL CLEAR_72 Circuits [A=I] 10/25/19 CAMP BALDY 19:9 3 2 164 10/25/2019 18:00 10/21/19 Activation_ALL CLEAR_72 Circuits [A=I] 10/25/19 CAMP BALDY 19:9 3 2 164 10/25/2019 18:00 10/21/19 Activation_ALL CLEAR_72 Circuits [A=I] 10/25/19 CAMP BALDY 19:00 10/21/19 Activation_ALL CLEAR_72 Circuits [A=I] 10/25/19 CAMP BALDY 19:00 10/21/19 Activation_ALL CLEAR_72 Circuits [A=I] 10/25/19 CAMP BALDY 19:00 10/21/19 Activation_ALL CLEAR_72 Circuits [A=I] 10/25/19 CAMP BALDY 19:00 10/21/19 Activation_ALL CLEAR_72 Circuits [A=I] 10/25/19 CARP BALDY 19:00 10/21/19 Activation_ALL CLEAR_72 Circuits [A=I] 10/25/19 CARP BALDY 19:00 10/21/19 Activation_ALL CLEAR_72 Circuits [A=I] 10/25/19 CARP BALDY 19:00 10/21/19 Activation_ALL CLEAR_72 Circuits [A=I] 10/25/19 CARP BALDY 19:00 10/21/19 Activation_ALL CLEAR_72 Circuits [A=I] 10/25/19 CARP BALDY 19:00 10/21/19 Activation_ALL CLEAR_72 Circuits [A=I] 10/25/19 CHAPRID 19:00 10/21/19 Activation_ALL CLEAR_72 Circuits [A=I] 10/25/19 CLUB CARS 19:00 10/21/19 Activation_ALL CLEAR_72 Circuits [A=I] 10/25/19 CLUB CARS 19:00 10/21/19 Activation_ALL CLEAR_72 Circuits [A=I] 10/25/19 COAP BALDY 19:00 10/21/19 Activation_ALL CLEAR_72 Circuits [A=I] 10/25/19 COAP BALDY 19:00 10/21/19 Activation_ALL CLEAR_72 Circuits [A=I] 10/25/19 COAP BALDY 19:00 10/21/19 Activation_ALL CLEAR_72 Circuits [A=I] 10/25/19 COAP BALDY 19:00 10/21/19 Activation_ALL CLEAR_72 Circuits [A=I] 10/25/19			1628		18	45	9	1700	9		9
10252019 18:00 1021/19 Activation, ALL CLEAR, 72 Circuits [A-E] 1025/19 CANAL 2 3 5 1025/2019 18:00 1021/19 Activation, ALL CLEAR, 72 Circuits [A-E] 1025/19 CANET 3070 6 2 27 4 3783 4 4 4 4 1025/2019 18:00 1021/19 Activation, ALL CLEAR, 72 Circuits [A-E] 1025/19 CARABERO 270 1 1 4 276 1 4 276 1025/2019 18:00 1021/19 Activation, ALL CLEAR, 72 Circuits [A-E] 1025/19 CARABERO 270 1 1 4 276 1 2 2 2 2 2 2 2 2 2	10/25/2019 18:00 10/21/19 Activation_ALL CLEAR_72 Circuits [A-E]_10/25/19	CAMP ANGELUS	289		8	7		304			
1025/2019 18:00 1021/19 Activation, ALL CLEAR, 72 Circuits [A-E] 1025/19 CANET 3670 62 27 4 3783 4 4 4 1025/2019 18:00 1021/19 Activation, ALL CLEAR, 72 Circuits [A-E] 1025/19 CAPARERO 270 1 1 1 4 276 CAPARERO 270 1 1 1 4 276 CAPARERO 270 1 1 1 4 4 276 CAPARERO 270 1 1 1 4 4 276 CAPARERO 270 1 1 1 4 4 276 CAPARERO 270 1 1 1 4 4 276 CAPARERO 270 1 1 1 1 4 4 276 CAPARERO 270 1 1 1 1 4 4 276 CAPARERO 270 1 1 1 1 4 4 276 CAPARERO 270 1 1 1 1 4 4 276 CAPARERO 270 1 1 1 1 4 4 276 CAPARERO 270 1 1 1 1 4 4 276 CAPARERO 270 1 1 1 1 4 4 276 CAPARERO 270 1 1 1 1 4 4 276 CAPARERO 270 1 1 1 1 4 4 276 CAPARERO 270 1 1 1 1 2 2 2243 CAPARERO 270 1 1 2 2 2 2 2 2 2 2 2 2 2 2 2 2 2 2 2	10/25/2019 18:00 10/21/19 Activation_ALL CLEAR_72 Circuits [A-E]_10/25/19	CAMP BALDY	159		3	2		164			
1025/2019 18:00 10/21/19 Activation_ALL CLEAR_72 Circuits [A-E] 10/25/19 CAPNERO 270 1 1 4 276 8 8 8 8 8 8 8 8 8	10/25/2019 18:00 10/21/19 Activation_ALL CLEAR_72 Circuits [A-E]_10/25/19	CANAL	2		3			5			
1028/2019 18:00 10/21/19 Activation_ALL CLEAR_72 Circuits [A-E]_10/25/19 CARLET 1720 1 50 41 8 1828 8 8 8 10/25/2019 18:00 10/21/19 Activation_ALL CLEAR_72 Circuits [A-E]_10/25/19 CARMELITA 2155 32 47 9 2243 9 9 9 9 9 9 9 10/25/2019 18:00 10/21/19 Activation_ALL CLEAR_72 Circuits [A-E]_10/25/19 CARMELITA 2155 32 47 9 2243 9 9 9 9 9 9 9 10/25/2019 18:00 10/21/19 Activation_ALL CLEAR_72 Circuits [A-E]_10/25/19 CARMELITA 2155 32 47 9 2243 9 9 9 9 9 9 9 10/25/2019 18:00 10/21/19 Activation_ALL CLEAR_72 Circuits [A-E]_10/25/19 CHARIOT 2188 9 90 32 7 2317 7 7 7 7 10/25/2019 18:00 10/21/19 Activation_ALL CLEAR_72 Circuits [A-E]_10/25/19 CHARIOT 2188 9 90 32 7 2317 7 7 7 7 10/25/2019 18:00 10/21/19 Activation_ALL CLEAR_72 Circuits [A-E]_10/25/19 CHARWA 1896 66 80 17 2029 17 9 17 17 17 17 17 17 17 17 17 17 17 17 17	10/25/2019 18:00 10/21/19 Activation_ALL CLEAR_72 Circuits [A-E]_10/25/19	CANET	3670		82	27	4	3783	4		4
10/25/2019 18:00 10/21/19 Activation ALL CLEAR_72 Circuits [A-E]_10/25/19 CRYURION CRYURION CRYURION 2078 35 38 5 2156 4 1 5 5 10/25/2019 18:00 10/21/19 Activation ALL CLEAR_72 Circuits [A-E]_10/25/19 CHARIOT 2188 90 32 7 2317 7 7 7 7 7 7 7 7 7	10/25/2019 18:00 10/21/19 Activation_ALL CLEAR_72 Circuits [A-E]_10/25/19	CAPANERO	270	1	1	4		276			
10/25/2019 18:00 10/21/19 Activation ALL CLEAR_72 Circuits [A-E] 10/25/19 CENTURION 2078 35 38 5 2156 4 1 5 10/25/2019 18:00 10/21/19 Activation ALL CLEAR_72 Circuits [A-E] 10/25/19 CHARIOT 2188 90 32 7 2317 7 7 7 7 7 7 7 7 7	10/25/2019 18:00 10/21/19 Activation_ALL CLEAR_72 Circuits [A-E]_10/25/19	CARLET	1729	1	50	41	8	1829	8		8
10/25/2019 18:00 10/21/19 Activation_ALL CLEAR_72 Circuits [A-E]_10/25/19 CHARIOT 2188 90 32 7 2317 7 7 7 10/25/2019 18:00 10/21/19 Activation_ALL CLEAR_72 Circuits [A-E]_10/25/19 CHAWA 1806 56 00 17 2029 17 17 17 17 10/25/2019 18:00 10/21/19 Activation_ALL CLEAR_72 Circuits [A-E]_10/25/19 CHAWA 1806 56 00 17 2029 17 17 17 17 17 17 17 17 17 18:00 10/21/19 Activation_ALL CLEAR_72 Circuits [A-E]_10/25/19 CHAWA 1806 56 00 17 2029 17 17 17 17 17 17 17 18:00 10/21/19 Activation_ALL CLEAR_72 Circuits [A-E]_10/25/19 CHAWA 1806 56 00 17 2029 17 18:00 10/21/19 Activation_ALL CLEAR_72 Circuits [A-E]_10/25/19 CHAWA 1806 56 00 17 2029 17 18:00 10/21/19 Activation_ALL CLEAR_72 Circuits [A-E]_10/25/19 CLUB OAKS 2 2 2 2 2 2 2 2 2 2 2 2 2 2 2 2 2 2 2	10/25/2019 18:00 10/21/19 Activation_ALL CLEAR_72 Circuits [A-E]_10/25/19	CARMELITA	2155		32	47	9	2243	9		9
1025/2019 18:00 10/21/19 Activation_ALL CLEAR_72 Circuits [A-E_] 10/25/19 CHAWA 1896 50 60 17 2029 17 17 17 10/25/2019 18:00 10/21/19 Activation_ALL CLEAR_72 Circuits [A-E_] 10/25/19 CLARINET 1841 2 88 24 0 1761 6 6 6 6 17 2029 17 17 17 17 17 17 17 1	10/25/2019 18:00 10/21/19 Activation_ALL CLEAR_72 Circuits [A-E]_10/25/19	CENTURION	2078		35	38	5	2156	4	1	5
10/25/2019 18:00 10/21/19 Activation_ALL CLEAR_72 Circuits [A-E10/25/19	10/25/2019 18:00 10/21/19 Activation_ALL CLEAR_72 Circuits [A-E]_10/25/19	CHARIOT	2188		90	32	7	2317	7		7
10/25/2019 18:00 10/21/19 Activation_ALL CLEAR_72 Circuits [A-E10/25/19] CLUB OAKS 2 2 2 2 2 2 2 2 2 2 2 2 2 2 2 2 2 2 2	10/25/2019 18:00 10/21/19 Activation_ALL CLEAR_72 Circuits [A-E]_10/25/19	CHAWA	1896		56	60	17	2029	17		17
10/25/2019 18:00 10/21/19 Activation_ALL CLEAR_72 Circuits [A-E]_10/25/19 COACHELLA 1 2 3 3 1 1 10/25/2019 18:00 10/21/19 Activation_ALL CLEAR_72 Circuits [A-E]_10/25/19 COACHELLA 1 2 3 3 1 1 10/25/2019 18:00 10/21/19 Activation_ALL CLEAR_72 Circuits [A-E]_10/25/19 CODE 882 10 10 902 1 10/25/2019 18:00 10/21/19 Activation_ALL CLEAR_72 Circuits [A-E]_10/25/19 COLA 703 7 12 4 726 4 4 4 10/25/2019 18:00 10/21/19 Activation_ALL CLEAR_72 Circuits [A-E]_10/25/19 COLL 703 7 12 4 726 4 4 10/25/2019 18:00 10/21/19 Activation_ALL CLEAR_72 Circuits [A-E]_10/25/19 CONFERENCE 18 1 1 1 1 20 10/25/2019 18:00 10/21/19 Activation_ALL CLEAR_72 Circuits [A-E]_10/25/19 CONFERENCE 18 1 1 1 1 20 10/25/2019 18:00 10/21/19 Activation_ALL CLEAR_72 Circuits [A-E]_10/25/19 CONFERENCE 18 1 1 1 1 20 10/25/2019 18:00 10/21/19 Activation_ALL CLEAR_72 Circuits [A-E]_10/25/19 CORSAIR 1673 56 56 10 1795 10 10/25/2019 18:00 10/21/19 Activation_ALL CLEAR_72 Circuits [A-E]_10/25/19 CORSAIR 1673 56 56 10 1795 10 10/25/2019 18:00 10/21/19 Activation_ALL CLEAR_72 Circuits [A-E]_10/25/19 COTTONMOUTH 3279 44 52 7 3382 7 7 7 10/25/2019 18:00 10/21/19 Activation_ALL CLEAR_72 Circuits [A-E]_10/25/19 CRAM 1221 42 44 7 1314 7 7 7 10/25/2019 18:00 10/21/19 Activation_ALL CLEAR_72 Circuits [A-E]_10/25/19 CRAM 1221 42 44 7 1314 7 7 7 10/25/2019 18:00 10/21/19 Activation_ALL CLEAR_72 Circuits [A-E]_10/25/19 CRAM 1221 42 44 7 1314 7 7 7 10/25/2019 18:00 10/21/19 Activation_ALL CLEAR_72 Circuits [A-E]_10/25/19 CROSBY 540 7 9 1 557 1 1 1 1 10/25/2019 18:00 10/21/19 Activation_ALL CLEAR_72 Circuits [A-E]_10/25/19 CRUMP 417 1 11 11 11 440 10/25/2019 18:00 10/21/19 Activation_ALL CLEAR_72 Circuits [A-E]_10/25/19 CRUMP 417 1 11 11 11 440 10/25/2019 18:00 10/21/19 Activation_ALL CLEAR_72 Circuits [A-E]_10/25/19 CRUMP 417 1 11 11 11 440 10/25/2019 18:00 10/21/19 Activation_ALL CLEAR_72 Circuits [A-E]_10/25/19 CRUMP 417 1 11 11 11 440 11 10/25/2019 18:00 10/21/19 Activation_ALL CLEAR_72 Circuits [A-E]_10/25/19 CRUMP 417 1 1 11 11 11 11 11 11 11 11 11 11 11	10/25/2019 18:00 10/21/19 Activation_ALL CLEAR_72 Circuits [A-E]_10/25/19	CHOLLA	293		3	8	3	307	3		3
10/25/2019 18:00 10/21/19 Activation_ALL CLEAR_72 Circuits [A-E]_10/25/19 COACHELIA 1 2 3 3 1 1 1 1 1 1 1 1	10/25/2019 18:00 10/21/19 Activation_ALL CLEAR_72 Circuits [A-E]_10/25/19	CLARINET	1641	2	88	24	6	1761	6		6
10/25/2019 18:00 10/21/19 Activation_ALL CLEAR_72 Circuits [A-E]_10/25/19 CODE 882 10 10 902 10/25/2019 18:00 10/21/19 Activation_ALL CLEAR_72 Circuits [A-E]_10/25/19 COLA 703 7 12 4 726 4 4 4 10/25/2019 18:00 10/21/19 Activation_ALL CLEAR_72 Circuits [A-E]_10/25/19 COLLINS 1485 64 19 5 1553 5 5 5 5 10/25/2019 18:00 10/21/19 Activation_ALL CLEAR_72 Circuits [A-E]_10/25/19 CONFERENCE 18 1 1 1 20 10/25/2019 18:00 10/21/19 Activation_ALL CLEAR_72 Circuits [A-E]_10/25/19 COPERHEAD 781 19 3 803 10/25/2019 18:00 10/21/19 Activation_ALL CLEAR_72 Circuits [A-E]_10/25/19 COPERHEAD 781 19 3 803 10/25/2019 18:00 10/21/19 Activation_ALL CLEAR_72 Circuits [A-E]_10/25/19 COPERHEAD 781 19 3 803 10/25/2019 18:00 10/21/19 Activation_ALL CLEAR_72 Circuits [A-E]_10/25/19 CORSAIR 1673 56 56 56 10 1795 10 10/25/2019 18:00 10/21/19 Activation_ALL CLEAR_72 Circuits [A-E]_10/25/19 COPERHEAD 781 10/25/2019 18:00 10/21/19 Activation_ALL CLEAR_72 Circuits [A-E]_10/25/19 COPERHEAD 781 10/25/2019 18:00 10/21/19 Activation_ALL CLEAR_72 Circuits [A-E]_10/25/19 COPERHEAD 781 10/25/2019 18:00 10/21/19 Activation_ALL CLEAR_72 Circuits [A-E]_10/25/19 CROSBY 540 7 9 1 557 1 1 10/25/2019 18:00 10/21/19 Activation_ALL CLEAR_72 Circuits [A-E]_10/25/19 CROSBY 540 7 9 1 557 1 1 10/25/2019 18:00 10/21/19 Activation_ALL CLEAR_72 Circuits [A-E]_10/25/19 CROSBY 540 7 9 1 557 1 1 10/25/2019 18:00 10/21/19 Activation_ALL CLEAR_72 Circuits [A-E]_10/25/19 CROSBY 540 7 9 1 557 1 1 10/25/2019 18:00 10/21/19 Activation_ALL CLEAR_72 Circuits [A-E]_10/25/19 CROSBY 540 7 9 1 557 1 1 10/25/2019 18:00 10/21/19 Activation_ALL CLEAR_72 Circuits [A-E]_10/25/19 CROSBY 540 7 9 1 557 1 1 10/25/2019 18:00 10/21/19 Activation_ALL CLEAR_72 Circuits [A-E]_10/25/19 CROSBY 540 7 9 1 557 1 1 1 10/25/2019 18:00 10/21/19 Activation_ALL CLEAR_72 Circuits [A-E]_10/25/19 CROSBY 540 7 9 1 557 1 1 1 10/25/2019 18:00 10/21/19 Activation_ALL CLEAR_72 Circuits [A-E]_10/25/19 CROSBY 540 7 9 1 557 1 1 1 10/25/2019 18:00 10/21/19 Activation_ALL CLEAR_72 Circuits [A-E]_10/25/19 CROSBY 540 7 9	10/25/2019 18:00 10/21/19 Activation_ALL CLEAR_72 Circuits [A-E]_10/25/19	CLUB OAKS			2			2			
10/25/2019 18:00 10/21/19 Activation_ALL CLEAR_72 Circuits [A-E] 10/25/19 COLA 703 7 12 4 726 4 4 4 726 1 10/25/2019 18:00 10/21/19 Activation_ALL CLEAR_72 Circuits [A-E] 10/25/19 COLLINS 1465 64 19 5 1553 5 5 5 5 5 5 5 5 5	10/25/2019 18:00 10/21/19 Activation_ALL CLEAR_72 Circuits [A-E]_10/25/19	COACHELLA		1	2			3			
10/25/2019 18:00 10/21/19 Activation_ALL CLEAR_72 Circuits [A-E]_10/25/19 COLLINS 1465 64 19 5 1533 5 5 10/25/2019 18:00 10/21/19 Activation_ALL CLEAR_72 Circuits [A-E]_10/25/19 CONFERENCE 18 1 1 1 20 10/25/2019 18:00 10/21/19 Activation_ALL CLEAR_72 Circuits [A-E]_10/25/19 COPPERHEAD 781 19 3 803 10/25/2019 18:00 10/21/19 Activation_ALL CLEAR_72 Circuits [A-E]_10/25/19 CORSAIR 1673 56 56 10 1795 10 10/25/2019 18:00 10/21/19 Activation_ALL CLEAR_72 Circuits [A-E]_10/25/19 CORSAIR 1673 56 56 10 1795 10 10/25/2019 18:00 10/21/19 Activation_ALL CLEAR_72 Circuits [A-E]_10/25/19 COTTONMOUTH 3279 44 52 7 3382 7 7 7 10/25/2019 18:00 10/21/19 Activation_ALL CLEAR_72 Circuits [A-E]_10/25/19 CRAM 1221 42 44 7 1314 7 7 7 10/25/2019 18:00 10/21/19 Activation_ALL CLEAR_72 Circuits [A-E]_10/25/19 CROSBY 540 7 9 1 557 1 1 1 1 1 1 1 440 1 10/25/2019 18:00 10/21/19 Activation_ALL CLEAR_72 Circuits [A-E]_10/25/19 CRUMP 417 1 11 11 440 1 1 1 1 1 1 1 1 1 1 1 1 1 1	10/25/2019 18:00 10/21/19 Activation_ALL CLEAR_72 Circuits [A-E]_10/25/19	CODE	882		10	10		902			
10/25/2019 18:00 10/21/19 Activation_ALL CLEAR_72 Circuits [A-E]_10/25/19 CONFERENCE 18 1 1 20	10/25/2019 18:00 10/21/19 Activation_ALL CLEAR_72 Circuits [A-E]_10/25/19	COLA	703		7	12	4	726	4		4
10/25/2019 18:00 10/21/19 Activation_ALL CLEAR_72 Circuits [A-E]_10/25/19 COPPERHEAD 781 19 3 803 10/25/2019 18:00 10/21/19 Activation_ALL CLEAR_72 Circuits [A-E]_10/25/19 CORSAIR 1673 56 56 10 1795 10 10/25/2019 18:00 10/21/19 Activation_ALL CLEAR_72 Circuits [A-E]_10/25/19 COTTONMOUTH 3279 44 52 7 3382 7 7 7 10/25/2019 18:00 10/21/19 Activation_ALL CLEAR_72 Circuits [A-E]_10/25/19 CRAM 1221 42 44 7 1314 7 7 7 10/25/2019 18:00 10/21/19 Activation_ALL CLEAR_72 Circuits [A-E]_10/25/19 CROSBY 540 7 9 1 557 1 1 11/25/2019 18:00 10/21/19 Activation_ALL CLEAR_72 Circuits [A-E]_10/25/19 CRUMP 417 1 11 11 440 10/25/2019 18:00 10/21/19 Activation_ALL CLEAR_72 Circuits [A-E]_10/25/19 CUDDEBACK 315 6 3 1 325 1 1 11/25/2019 18:00 10/21/19 Activation_ALL CLEAR_72 Circuits [A-E]_10/25/19 DE MILLE 242 3 3 3 1 249 1 1	10/25/2019 18:00 10/21/19 Activation_ALL CLEAR_72 Circuits [A-E]_10/25/19	COLLINS	1465		64	19	5	1553	5		5
10/25/2019 18:00 10/21/19 Activation_ALL CLEAR_72 Circuits [A-E]_10/25/19 CORSAIR 1673 56 56 10 1795 10 10/25/2019 18:00 10/21/19 Activation_ALL CLEAR_72 Circuits [A-E]_10/25/19 COTTONMOUTH 3279 44 52 7 3382 7 7 7 10/25/2019 18:00 10/21/19 Activation_ALL CLEAR_72 Circuits [A-E]_10/25/19 CRAM 1221 42 44 7 1314 7 7 7 10/25/2019 18:00 10/21/19 Activation_ALL CLEAR_72 Circuits [A-E]_10/25/19 CROSBY 540 7 9 1 557 1 1 11/25/2019 18:00 10/21/19 Activation_ALL CLEAR_72 Circuits [A-E]_10/25/19 CRUMP 417 1 11 11 440 10/25/2019 18:00 10/21/19 Activation_ALL CLEAR_72 Circuits [A-E]_10/25/19 CUDDEBACK 315 6 3 1 325 1 1 10/25/2019 18:00 10/21/19 Activation_ALL CLEAR_72 Circuits [A-E]_10/25/19 DE MILLE 242 3 3 3 1 249 1 1 11	10/25/2019 18:00 10/21/19 Activation_ALL CLEAR_72 Circuits [A-E]_10/25/19	CONFERENCE	18		1	1		20			
10/25/2019 18:00 10/21/19 Activation_ALL CLEAR_72 Circuits [A-E] 10/25/19 COTTONMOUTH 3279 44 52 7 3382 7 7 7 10/25/2019 18:00 10/21/19 Activation_ALL CLEAR_72 Circuits [A-E] 10/25/19 CRAM 1221 42 44 7 1314 7 7 7 10/25/2019 18:00 10/21/19 Activation_ALL CLEAR_72 Circuits [A-E] 10/25/19 CROSBY 540 7 9 1 557 1 1 1 1 1 1 1 1 1	10/25/2019 18:00 10/21/19 Activation_ALL CLEAR_72 Circuits [A-E]_10/25/19	COPPERHEAD	781		19	3		803			
10/25/2019 18:00 10/21/19 Activation_ALL CLEAR_72 Circuits [A-E]_10/25/19 CRAM 1221 42 44 7 1314 7 7 7 10/25/2019 18:00 10/21/19 Activation_ALL CLEAR_72 Circuits [A-E]_10/25/19 CROSBY 540 7 9 1 557 1 1 1 1 1 1 1 1 1 1 1 1 1 1 1 1 1	10/25/2019 18:00 10/21/19 Activation_ALL CLEAR_72 Circuits [A-E]_10/25/19	CORSAIR	1673		56	56	10	1795	10		10
10/25/2019 18:00 10/21/19 Activation_ALL CLEAR_72 Circuits [A-E]_10/25/19 CROSBY 540 7 9 1 557 1 1 10/25/2019 18:00 10/21/19 Activation_ALL CLEAR_72 Circuits [A-E]_10/25/19 CRUMP 417 1 11 11 440 10/25/2019 18:00 10/21/19 Activation_ALL CLEAR_72 Circuits [A-E]_10/25/19 CUDDEBACK 315 6 3 1 325 1 1 10/25/2019 18:00 10/21/19 Activation_ALL CLEAR_72 Circuits [A-E]_10/25/19 DE MILLE 242 3 3 1 249 1 1	10/25/2019 18:00 10/21/19 Activation_ALL CLEAR_72 Circuits [A-E]_10/25/19	COTTONMOUTH					7		7		7
10/25/2019 18:00 10/21/19 Activation_ALL CLEAR_72 Circuits [A-E]_10/25/19 CRUMP 417 1 11 11 440 10/25/2019 18:00 10/21/19 Activation_ALL CLEAR_72 Circuits [A-E]_10/25/19 CUDDEBACK 315 6 3 1 325 1 1 10/25/2019 18:00 10/21/19 Activation_ALL CLEAR_72 Circuits [A-E]_10/25/19 DE MILLE 242 3 3 3 1 249 1 1 1 1 1 1 1 1 1	10/25/2019 18:00 10/21/19 Activation_ALL CLEAR_72 Circuits [A-E]_10/25/19	CRAM			42	44	7	1314	7		7
10/25/2019 18:00 10/21/19 Activation_ALL CLEAR_72 Circuits [A-E]_10/25/19 DE MILLE 242 3 3 1 249 1 1	10/25/2019 18:00 10/21/19 Activation_ALL CLEAR_72 Circuits [A-E]_10/25/19	CROSBY			7	9	1		1		1
10/25/2019 18:00 10/21/19 Activation_ALL CLEAR_72 Circuits [A-E]_10/25/19 DE MILLE 242 3 3 1 249 1	10/25/2019 18:00 10/21/19 Activation_ALL CLEAR_72 Circuits [A-E]_10/25/19	CRUMP		1	11	11					
	10/25/2019 18:00 10/21/19 Activation_ALL CLEAR_72 Circuits [A-E]_10/25/19	CUDDEBACK			6	3	1		1		1
10/25/2019 18:00 10/21/19 Activation ALL CLEAR 72 Circuits (A-E) 10/25/19 DILL 1152 1 10 37 7 1207 7	10/25/2019 18:00 10/21/19 Activation_ALL CLEAR_72 Circuits [A-E]_10/25/19	DE MILLE					1		1		1
	10/25/2019 18:00 10/21/19 Activation_ALL CLEAR_72 Circuits [A-E]_10/25/19	DILL	1152	1	10	37	7	1207	7		7

10/25/2019 18:00	10/21/19 Activation ALL CLEAR 72 Circuits [A-E] 10/25/19	DINELY		- 1	- 1			2		1	
			470	'	51	4		526			- 1
	10/21/19 Activation_ALL CLEAR_72 Circuits [A-E]_10/25/19	DONLON DREYER	1391		19	34	5		5		5
	10/21/19 Activation_ALL CLEAR_72 Circuits [A-E]_10/25/19		1012		54	29	11		11		11
	10/21/19 Activation_ALL CLEAR_72 Circuits [A-E]_10/25/19	DUKE			2	29	- 11	76	- 11		- 11
	10/21/19 Activation_ALL CLEAR_72 Circuits [A-E]_10/25/19	DYSART	72 1514		-	42	12		40		12
	10/21/19 Activation_ALL CLEAR_72 Circuits [A-E]_10/25/19	EASTER			71				12		2
	10/21/19 Activation_ALL CLEAR_72 Circuits [A-E]_10/25/19	EGAN	211		1	2	2	216	2		2
	10/21/19 Activation_ALL CLEAR_72 Circuits [A-E]_10/25/19	ELAINE	33					33			
	10/21/19 Activation_ALL CLEAR_72 Circuits [A-E]_10/25/19	ELLIOT	463		15	6	1	485	1		1
	10/21/19 Activation_ALL CLEAR_72 Circuits [A-E]_10/25/19	ENCHANTED	313		48	12	2	375	2		2
	10/21/19 Activation_ALL CLEAR_72 Circuits [A-E]_10/25/19	ESPRESSO	518		14	15	2	549	2		2
	10/21/19 Activation_ALL CLEAR_72 Circuits [A-E]_10/25/19	EVERETT	1987		49	16		2000	4		4
	10/21/19 Activation_ALL CLEAR_72 Circuits [A-E]_10/25/19	EVITA	2543		64	80	12		11	1	12
	10/21/19 Activation_ALL CLEAR_64 Circuits {F-N}_10/25/19	FERRARA	1624	1	78	55	9	1767	8	1	9
	10/21/19 Activation_ALL CLEAR_64 Circuits {F-N}_10/25/19	FLAKE	2013		31	58	9		9		9
	10/21/19 Activation_ALL CLEAR_64 Circuits {F-N}_10/25/19	FLYING D	396		3	12	5	416	5		5
10/25/2019 18:00	10/21/19 Activation_ALL CLEAR_64 Circuits {F-N}_10/25/19	FROZEN			1			1			
10/25/2019 18:00	10/21/19 Activation_ALL CLEAR_64 Circuits (F-N)_10/25/19	GABBERT	2242		79	23	2	2346	2		2
10/25/2019 18:00	10/21/19 Activation_ALL CLEAR_64 Circuits {F-N}_10/25/19	GALAHAD	1852	1	135	12	4	2004	4		4
10/25/2019 18:00	10/21/19 Activation_ALL CLEAR_64 Circuits {F-N}_10/25/19	GILMAN	5		10			15			
10/25/2019 18:00	10/21/19 Activation_ALL CLEAR_64 Circuits {F-N}_10/25/19	GRANDAD	12		11	1		24			
10/25/2019 18:00	10/21/19 Activation_ALL CLEAR_64 Circuits {F-N}_10/25/19	GREAT SALT	484		24	11	1	520	1		1
10/25/2019 18:00	10/21/19 Activation_ALL CLEAR_64 Circuits {F-N}_10/25/19	GREEN VALLEY	369	1	3	7	3	383	3		3
10/25/2019 18:00	10/21/19 Activation_ALL CLEAR_64 Circuits {F-N}_10/25/19	HARRIER	1979	4	58	20	9	2070	9		9
10/25/2019 18:00	10/21/19 Activation_ALL CLEAR_64 Circuits {F-N}_10/25/19	HARTMAN	674		8	2	3	687	3		3
10/25/2019 18:00	10/21/19 Activation_ALL CLEAR_64 Circuits {F-N}_10/25/19	HERO	1302		110	32	9	1453	9		9
10/25/2019 18:00	10/21/19 Activation_ALL CLEAR_64 Circuits {F-N}_10/25/19	HOSPITAL	629		11	3		643			
10/25/2019 18:00	10/21/19 Activation_ALL CLEAR_64 Circuits {F-N}_10/25/19	HUCKLEBERRY	159	2	8	4		173			
10/25/2019 18:00	10/21/19 Activation_ALL CLEAR_64 Circuits (F-N)_10/25/19	HUGHES LAKE	1118	4	53	19	4	1198	4		4
10/25/2019 18:00	10/21/19 Activation_ALL CLEAR_64 Circuits {F-N}_10/25/19	ICE HOUSE	11					11			
10/25/2019 18:00	10/21/19 Activation_ALL CLEAR_64 Circuits {F-N}_10/25/19	IDA	2111	1	62	48	5	2227	5		5
10/25/2019 18:00	10/21/19 Activation_ALL CLEAR_64 Circuits {F-N}_10/25/19	JACK RABBIT	425		2	8	1	436	1		1
10/25/2019 18:00	10/21/19 Activation_ALL CLEAR_64 Circuits {F-N}_10/25/19	JARVIS	824		46	15	2	887	2		2
10/25/2019 18:00	10/21/19 Activation_ALL CLEAR_64 Circuits {F-N}_10/25/19	JENKS LAKE	138		10			148			
10/25/2019 18:00	10/21/19 Activation_ALL CLEAR_64 Circuits {F-N}_10/25/19	JORDAN	988	3	46	23	3	1063	3		3
10/25/2019 18:00	10/21/19 Activation_ALL CLEAR_64 Circuits (F-N)_10/25/19	JUBILEE	472		12	13	1	498	1		1
	10/21/19 Activation_ALL CLEAR_64 Circuits (F-N)_10/25/19	JULIUS	3023	1	37	39	9	3109	9		9
10/25/2019 18:00	10/21/19 Activation_ALL CLEAR_64 Circuits (F-N)_10/25/19	KICKAPOO TRAIL	2782	1	66	61	16	2926	16		16
	10/21/19 Activation_ALL CLEAR_64 Circuits (F-N)_10/25/19	KIMBERLY	44		6			50			
	10/21/19 Activation_ALL CLEAR_64 Circuits (F-N)_10/25/19	KIRBY	1653		67	27	16	1763	16		16
	10/21/19 Activation_ALL CLEAR_64 Circuits {F-N}_10/25/19	KONA	1559		28	34	16	1637	16		16
	10/21/19 Activation_ALL CLEAR_64 Circuits {F-N}_10/25/19	KOREA	1553		32	32	8	1625	8		8
	10/21/19 Activation ALL CLEAR 64 Circuits (F-N) 10/25/19	LA GRANDE	1493		55	70	9	1627	9		9
	10/21/19 Activation_ALL CLEAR_64 Circuits {F-N}_10/25/19	LAUDA			1			1			
	10/21/19 Activation ALL CLEAR 64 Circuits (F-N) 10/25/19	LEMONADE	1485		37	50	5	1577	5		5
	10/21/19 Activation ALL CLEAR 64 Circuits (F-N) 10/25/19	LEXINGTON	543		3	7	2	555	2		2
	10/21/19 Activation_ALL CLEAR_64 Circuits {F-N}_10/25/19	LOCKNER	1448		23	42	9	1522	9		9
	10/21/19 Activation ALL CLEAR 64 Circuits (F-N) 10/25/19	LOMA VISTA	33					33			
	10/21/19 Activation ALL CLEAR 64 Circuits (F-N) 10/25/19	LOPEZ	1395	2	56	13	1	1467	1		1
	10/21/19 Activation_ALL CLEAR_64 Circuits (F-N)_10/25/19	LOUCKS	56					56			
	10/21/19 Activation ALL CLEAR 64 Circuits (F-N) 10/25/19	LYONS	3474	1	95	26	2	3598	2		2
	10/21/19 Activation ALL CLEAR 64 Circuits (F-N) 10/25/19	MALOY	960	1	30	12	1	1004	1		1
	10/21/19 Activation_ALL CLEAR_64 Circuits (F-N)_10/25/19	MAMBA	2019	1	115	22	2	2159	2		2
	10/21/19 Activation_ALL CLEAR_64 Circuits {F-N}_10/25/19	MARCUS	1420		31	34	3	1488	3		3
	10/21/19 Activation_ALL CLEAR_64 Circuits {F-N}_10/25/19	MAXIM	1597		32	39	10		10		10
		MCCLENNY	49		1		10	50	10		10
10/25/2019 18:00	10/21/19 Activation_ALL CLEAR_64 Circuits {F-N}_10/25/19	MODELINIAL	48		- '			30			

		222		4		222		r 1	
10/25/2019 18:00 10/21/19 Activation_ALL CLEAR_64 Circuits {F-N}_10/25/19	MCKEVETT	282		4 1	2	289	2		2
10/25/2019 18:00 10/21/19 Activation_ALL CLEAR_64 Circuits {F-N}_10/25/19	METTLER	487		9 15	3	514	3		3
10/25/2019 18:00 10/21/19 Activation_ALL CLEAR_64 Circuits {F-N}_10/25/19	MIDDLE ROAD	377		33		410			
10/25/2019 18:00 10/21/19 Activation_ALL CLEAR_64 Circuits (F-N)_10/25/19	MOCCASIN	1333		35 23	4	1446	4		4
10/25/2019 18:00 10/21/19 Activation_ALL CLEAR_64 Circuits (F-N)_10/25/19	MONARCH	1593		38 11	1	1643	1		1
10/25/2019 18:00 10/21/19 Activation_ALL CLEAR_64 Circuits (F-N)_10/25/19	MORELLO	55		16		71			
10/25/2019 18:00 10/21/19 Activation_ALL CLEAR_64 Circuits (F-N)_10/25/19	MORGANSTEIN	1911		33	3	2038	3		3
10/25/2019 18:00 10/21/19 Activation_ALL CLEAR_64 Circuits (F-N)_10/25/19	MORONGO	869		22 17	8	916	8		8
10/25/2019 18:00 10/21/19 Activation_ALL CLEAR_64 Circuits (F-N)_10/25/19	MOUNTAIN	245		1 13	2	261	2		2
10/25/2019 18:00 10/21/19 Activation_ALL CLEAR_64 Circuits (F-N)_10/25/19	MUNICH	2353		51 7	1	2412	1		1
10/25/2019 18:00 10/21/19 Activation_ALL CLEAR_64 Circuits (F-N)_10/25/19	NAPA	1078		40 34	5	1157	5		5
10/25/2019 18:00 10/21/19 Activation_ALL CLEAR_64 Circuits (F-N)_10/25/19	NAPOLEON	977	3	29 49	14	1072	14		14
10/25/2019 18:00 10/21/19 Activation_ALL CLEAR_64 Circuits (F-N)_10/25/19	NATIONS	490		10 10	5	515	5		5
10/25/2019 18:00 10/21/19 Activation ALL CLEAR 64 Circuits (F-N) 10/25/19	NEARGATE	1524		33 28	5	1620	5		5
10/25/2019 18:00 10/21/19 Activation ALL CLEAR 64 Circuits (F-N) 10/25/19	NEPAL	988		22 26	4	1040	4		4
10/25/2019 18:00 10/21/19 Activation_ALL_CLEAR_64 Circuits (F-N)_10/25/19	NERO	1997	1	40 45	6	2089	6		6
10/25/2019 18:00 10/21/19 Activation_ALL CLEAR_64 Circuits (F-N)_10/25/19	NORTHPARK	2068		58 46	6	2181	6		6
10/25/2019 18:00 10/21/19 Activation_ALL CLEAR_79 Circuits (O-Z)_10/25/19	OBSERVATORY	4	-	1	·	5			
10/25/2019 18:00 10/21/19 Activation_ALL CLEAR_79 Circuits {0-Z}_10/25/19	OLIVER	5		2		7			
` ` ` ~	ONBORD	1235		31 27	7	1350	7		7
	OSLO	3550		32 10	1	3693	- 1		1
10/25/2019 18:00 10/21/19 Activation_ALL CLEAR_79 Circuits {0-Z}_10/25/19		3000	- '	52 10	1	3033			'
10/25/2019 18:00 10/21/19 Activation_ALL CLEAR_79 Circuits (O-Z)_10/25/19	PANCHITO	2420	1	10 40	22	2220	22		
10/25/2019 18:00 10/21/19 Activation_ALL CLEAR_79 Circuits {O-Z}_10/25/19	PAWNEE	2128	2	40 43	23	2236	22	1	23
10/25/2019 18:00 10/21/19 Activation_ALL CLEAR_79 Circuits {O-Z}_10/25/19	PEARCE	566		7 9	_	583	1		1
10/25/2019 18:00 10/21/19 Activation_ALL CLEAR_79 Circuits {O-Z}_10/25/19	PERRIS	563		22 11	3	599	3		3
10/25/2019 18:00 10/21/19 Activation_ALL CLEAR_79 Circuits {O-Z}_10/25/19	PERSHING	619		8 20		650	3		3
10/25/2019 18:00 10/21/19 Activation_ALL CLEAR_79 Circuits (O-Z)_10/25/19	PHEASANT	169		3 2	2	176	2		2
10/25/2019 18:00 10/21/19 Activation_ALL CLEAR_79 Circuits {O-Z}_10/25/19	PICK	921		34 27	3	987	3		3
10/25/2019 18:00 10/21/19 Activation_ALL CLEAR_79 Circuits {O-Z}_10/25/19	PICKENS	1426		36 10		1474	2		2
10/25/2019 18:00 10/21/19 Activation_ALL CLEAR_79 Circuits {O-Z}_10/25/19	PINE COVE	1296	1	11	5	1361	4	1	5
10/25/2019 18:00 10/21/19 Activation_ALL CLEAR_79 Circuits {O-Z}_10/25/19	POPPET FLATS	583		15 21	4	653	4		4
10/25/2019 18:00 10/21/19 Activation_ALL CLEAR_79 Circuits (O-Z)_10/25/19	POSO PARK	48				48			
10/25/2019 18:00 10/21/19 Activation_ALL CLEAR_79 Circuits (O-Z)_10/25/19	PRONGHORN	818	9	22 19	2	870	2		2
10/25/2019 18:00 10/21/19 Activation_ALL CLEAR_79 Circuits (O-Z)_10/25/19	PURCHASE	147		90 1		238			
10/25/2019 18:00 10/21/19 Activation ALL CLEAR 79 Circuits (O-Z) 10/25/19	PYLE	335		29 2		366			
10/25/2019 18:00 10/21/19 Activation_ALL CLEAR_79 Circuits (O-Z)_10/25/19	RACER	700		13 7	2	722	2		2
10/25/2019 18:00 10/21/19 Activation ALL CLEAR 79 Circuits (O-Z) 10/25/19	RAMAC	766		99 4	1	870	1		1
10/25/2019 18:00 10/21/19 Activation ALL CLEAR 79 Circuits (O-Z) 10/25/19	RANIER	1337		25 44	8	1414	8		8
10/25/2019 18:00 10/21/19 Activation_ALL_CLEAR_79 Circuits {O-Z}_10/25/19	RANKIN	90		1		91			
10/25/2019 18:00 10/21/19 Activation_ALL CLEAR_79 Circuits (O-Z)_10/25/19	RECYCLE			1		1			
10/25/2019 18:00 10/21/19 Activation ALL CLEAR 79 Circuits (O-Z) 10/25/19	RED BOX	21	1	7		29			
10/25/2019 18:00 10/21/19 Activation_ALL CLEAR_79 Circuits {0-Z}_10/25/19	RED MOUNTAIN	296	1	55		352			
' '-	REJADA	972		54 7	3	1037	2		2
10/25/2019 18:00 10/21/19 Activation_ALL CLEAR_79 Circuits {O-Z}_10/25/19		612	- '	6	3	1037			3
10/25/2019 18:00 10/21/19 Activation_ALL CLEAR_79 Circuits {0-Z}_10/25/19	RESORT	3055		58 41	4	/	4		
10/25/2019 18:00 10/21/19 Activation_ALL CLEAR_79 Circuits {O-Z}_10/25/19	RIVA	1478			_	3158 1589	4	_	4
10/25/2019 18:00 10/21/19 Activation_ALL CLEAR_79 Circuits {O-Z}_10/25/19	ROCKWELL			37 59	15		14	1	15
10/25/2019 18:00 10/21/19 Activation_ALL CLEAR_79 Circuits {O-Z}_10/25/19	ROEBUCK	950		11 5		967	1		1
10/25/2019 18:00 10/21/19 Activation_ALL CLEAR_79 Circuits {O-Z}_10/25/19	ROSA	3661		38 87	21	3838	21		21
10/25/2019 18:00 10/21/19 Activation_ALL CLEAR_79 Circuits {O-Z}_10/25/19	RUSTIC	2941		57	7	3094	7		7
10/25/2019 18:00 10/21/19 Activation_ALL CLEAR_79 Circuits (O-Z)_10/25/19	SAN NICHOLAS	3440		02 16			4	1	5
10/25/2019 18:00 10/21/19 Activation_ALL CLEAR_79 Circuits {O-Z}_10/25/19	SANTORINI	1281		32 57	7	1377	7		7
10/25/2019 18:00 10/21/19 Activation_ALL CLEAR_79 Circuits {O-Z}_10/25/19	SAUNDERS	2439		27 19	7	2492	7		7
10/25/2019 18:00 10/21/19 Activation_ALL CLEAR_79 Circuits (O-Z)_10/25/19	SAVORY	1535		55 50	7	1647	7		7
10/25/2019 18:00 10/21/19 Activation_ALL CLEAR_79 Circuits {O-Z}_10/25/19	SCALP	227		18 5	1	251		1	1
10/25/2019 18:00 10/21/19 Activation_ALL CLEAR_79 Circuits {O-Z}_10/25/19	SCHMIDT	1294		46 52	10	1402	10		10
10/25/2019 18:00 10/21/19 Activation_ALL_CLEAR_79 Circuits {O-Z}_10/25/19	SEABOARD	545		31 4		630			

10/25/2019	18:00	10/21/19 Activation_ALL CLEAR_79 Circuits {O-Z}_10/25/19	SESPE	18					18			
10/25/2019		10/21/19 Activation ALL CLEAR 79 Circuits (O-Z) 10/25/19	SEXTON	3182		78	34	5	3299	5		5
10/25/2019		10/21/19 Activation ALL CLEAR 79 Circuits (O-Z) 10/25/19	SEYMOUR			3			3			
10/25/2019		10/21/19 Activation_ALL CLEAR_79 Circuits {O-Z}_10/25/19	SIAM	2051	1	31	29	9	2121	9		9
10/25/2019		10/21/19 Activation_ALL CLEAR_79 Circuits {O-Z}_10/25/19	SKYBORNE	209		10	1	1	221	1		1
10/25/2019		10/21/19 Activation_ALL CLEAR_79 Circuits (O-Z)_10/25/19	SOGGY	898		21	26	7	952	7		7
10/25/2019		10/21/19 Activation_ALL CLEAR_79 Circuits (O-Z)_10/25/19	SPANADA	1070		25	25		1127	7		7
10/25/2019		10/21/19 Activation ALL CLEAR 79 Circuits (0-2)_10/25/19	STEEL	11	1	22		,	34	,		,
10/25/2019				462		10	8	4	484	4		A
		10/21/19 Activation_ALL CLEAR_79 Circuits {0-Z}_10/25/19	STEWART	467		69	4	4	541	4		4
10/25/2019		10/21/19 Activation_ALL CLEAR_79 Circuits {0-Z}_10/25/19	STORES					1		1		1
10/25/2019		10/21/19 Activation_ALL CLEAR_79 Circuits {O-Z}_10/25/19	STRATHERN	2538		82	34	3	2657	3		3
10/25/2019		10/21/19 Activation_ALL CLEAR_79 Circuits {O-Z}_10/25/19	STUBBY	1		5			6			
10/25/2019		10/21/19 Activation_ALL CLEAR_79 Circuits {O-Z}_10/25/19	SUGARLOAF	118		2	1		121			
10/25/2019		10/21/19 Activation_ALL CLEAR_79 Circuits {O-Z}_10/25/19	SWEETWATER	2147		85	42		2285	11		11
10/25/2019	18:00	10/21/19 Activation_ALL CLEAR_79 Circuits {O-Z}_10/25/19	TAHQUITZ	121		9	2		133	1		1
10/25/2019	18:00	10/21/19 Activation_ALL CLEAR_79 Circuits {O-Z}_10/25/19	TAPO	1280		50	24			5		5
10/25/2019	18:00	10/21/19 Activation_ALL CLEAR_79 Circuits {O-Z}_10/25/19	TEJON	445		29	10	3	487	3		3
10/25/2019	18:00	10/21/19 Activation_ALL CLEAR_79 Circuits {O-Z}_10/25/19	TELOMA	578		5	6		589			
10/25/2019	18:00	10/21/19 Activation_ALL CLEAR_79 Circuits {O-Z}_10/25/19	THACHER	2050	1	71	18	4	2144	4		4
10/25/2019	18:00	10/21/19 Activation_ALL CLEAR_79 Circuits {O-Z}_10/25/19	TICO	1873		80	30	8	1991	8		8
10/25/2019	18:00	10/21/19 Activation_ALL CLEAR_79 Circuits (O-Z)_10/25/19	TIMBER CANYON	665		24	5	1	695	1		1
10/25/2019		10/21/19 Activation_ALL CLEAR_79 Circuits {O-Z}_10/25/19	TIVO	20	6	34			60			
10/25/2019		10/21/19 Activation_ALL CLEAR_79 Circuits {O-Z}_10/25/19	TOGA	2031		33	38	6	2108	6		6
10/25/2019		10/21/19 Activation_ALL CLEAR_79 Circuits {O-Z}_10/25/19	TOLL	26		29			55			
10/25/2019		10/21/19 Activation_ALL CLEAR_79 Circuits {O-Z}_10/25/19	TRUMPET	2328		78	47	11	2464	11		11
10/25/2019		10/21/19 Activation_ALL CLEAR_79 Circuits (O-Z)_10/25/19	TUBA	1104	4	60	14		1183	1		1
10/25/2019		10/21/19 Activation_ALL CLEAR_79 Circuits {0-Z}_10/25/19	TUNA	566	1	51	1		619			-
10/25/2019				2147		32	36		2225	10		10
		10/21/19 Activation_ALL CLEAR_79 Circuits {0-Z}_10/25/19	TWIN LAKES	1559		35	37		1643	12		12
10/25/2019		10/21/19 Activation_ALL CLEAR_79 Circuits {0-Z}_10/25/19	VARGAS	2152	4	22	52			8		12
10/25/2019		10/21/19 Activation_ALL CLEAR_79 Circuits {0-Z}_10/25/19	VASQUEZ		1	71				0		0
10/25/2019		10/21/19 Activation_ALL CLEAR_79 Circuits {O-Z}_10/25/19	VERDUGO	2686	1		15			4		4
10/25/2019		10/21/19 Activation_ALL CLEAR_79 Circuits {0-Z}_10/25/19	VETERANS	1923	2	24	19			5		5
10/25/2019		10/21/19 Activation_ALL CLEAR_79 Circuits {O-Z}_10/25/19	VIENTO	2899		114	75		3106	16	2	18
10/25/2019	18:00	10/21/19 Activation_ALL CLEAR_79 Circuits {O-Z}_10/25/19	WINERY	796	3	23	25		848	1		1
10/25/2019	18:00	10/21/19 Activation_ALL CLEAR_79 Circuits {O-Z}_10/25/19	WOBEGONE	1098		19	29			8		8
10/25/2019	18:00	10/21/19 Activation_ALL CLEAR_79 Circuits {O-Z}_10/25/19	YOSEMITE	1209	5	65	36		1319	4		4
10/25/2019	18:00	10/21/19 Activation_ALL CLEAR_79 Circuits {O-Z}_10/25/19	YUBAN	1984		29	33	11	2057	11		11
10/25/2019	18:00	10/21/19 Activation_ALL CLEAR_79 Circuits {O-Z}_10/25/19	ZENDA	307		5	8		320			
10/25/2019	18:00	10/21/19 Activation_ALL CLEAR_79 Circuits {O-Z}_10/25/19	ZONE	1149		56	23	3	1231	3		3
10/25/2019	10:30	10/21/19 Activation SHUTDOWN CalState RAR0868 10/24/19	CALSTATE	6		4			10	0	0	
10/25/2019	19:30	102119 Activation_RESTORED_Shovel_RAR0419_102519	SHOVEL	394		9	8	2	413	1	1	2
10/25/2019		102119 Activation RESTORATION Guitar RAR0402 102519	GUTIAR	9		29			38			0
10/25/2019		102119 Activation_RESTORATION_ACOSTA Circuit {PME6228-2}_102519	ACOSTA	968	1	62	35	4	1070	4		4
10/25/2019		102119 Activation_RESTORATION_CLUB OAKS/KIMBERLY PT Circuit (RAR0686)_10		44		6	50		50			0
10/25/2019		102119 Activation_RESTORATION_CLUB OAKS/KIMBERLY PT Circuit (RAR0686)_10				2			2			0
10/25/2019		102119 Activation_RESTORATION_CODE DE MILLE PT Circuit (RAR3825) 102519		128	2	16		0	147	 		0
10/25/2019				242	2	10	2	1	249	1		1
		102119 Activation_RESTORATION_LOPEZ_DE MILLE PT Circuit {RAR3825}_102519				-	3		29	 ' 		1
10/25/2019		102119 Activation_RESTORATION_RED BOX CB_102519	RED BOX	21 133	1	13	4		149			0
10/25/2019		10/21/19 Activation_2 DAY_18 Circuits_10/25/19	BANTA		2		1		149 295			
10/25/2019		10/21/19 Activation_2 DAY_18 Circuits_10/25/19	BLUE CUT	220		71	4			4.5		
10/25/2019		10/21/19 Activation_2 DAY_18 Circuits_10/25/19	BOOTLEGGER	1398		61	28		1497	10		10
10/25/2019		10/21/19 Activation_2 DAY_18 Circuits_10/25/19	CAMPANULA	1882	1	17	71	15	1986	15		15
10/25/2019		10/21/19 Activation_2 DAY_18 Circuits_10/25/19	PINWHEEL	2	1	2			5			
10/25/2019	20:15	10/21/19 Activation_2 DAY_18 Circuits_10/25/19	REVERSE PEAK	498		47	3		548			
10/25/2019	20:15	10/21/19 Activation_2 DAY_18 Circuits_10/25/19	RHINEDOLLAR	4		26			30			
10/25/2019	20:15	10/21/19 Activation_2 DAY_18 Circuits_10/25/19	SABRINA	182		4	1		187			

10/25/2019 20:1	5 10/21/19 Activation_2 DAY_18 Circuits_10/25/19	SKY HI	1472		29	54	29	1584	27	2	29
10/25/2019 20:1	5 10/21/19 Activation_2 DAY_18 Circuits_10/25/19	SLOPE	1042		4	2		1048			
10/25/2019 20:1	5 10/21/19 Activation_2 DAY_18 Circuits_10/25/19	SNOWDRIFT	744		5			749			
10/25/2019 20:1	5 10/21/19 Activation_2 DAY_18 Circuits_10/25/19	SPORTSMAN	9		5			14			
10/25/2019 20:1	5 10/21/19 Activation_2 DAY_18 Circuits_10/25/19	TEMPEST			1			1			
10/25/2019 20:1	5 10/21/19 Activation_2 DAY_18 Circuits_10/25/19	TETLEY	789		54	16	3	862	3		3
10/25/2019 20:1	5 10/21/19 Activation_2 DAY_18 Circuits_10/25/19	VERDEMONT			10			10			
10/25/2019 20:3	0 102119 Activation_RESTORATION_CASMALIA_ANTON_102519	CASMALIA	1847		127	42	7	2023	7		7
10/25/2019 20:3	0 102119 Activation_RESTORATION_CASMALIA_ANTON_102519	ANTON	237	0	46	1	1	285	1		1
10/25/2019 20:3	0 10/21/19 Activation_RESTORATION_CalState_RAR0868_10/24/19	CALSTATE	6		4			10			
		Totals	286,631	134	9,306	5,478	1,192	302,741	1,173	19	1,192
		Grand Totals	1,031,975	547	34,114	19,861	4,167	1,071,877	4,067	141	4,106

4	Α	В	С	D	Е	F	G	Н	1	J	K	L	М
1				Communica	ations for S	aturday	10/26/1	9					~
2				CUSTOMER MESSAG	ING						CRITICA	AL CARE CUS	TOMERS
3	DATE	TIME SENT	Communication	Circuits	Residential Unassigned	Essential	Major	Medical Baseline	Critical	TOTALS	Delivered	Undelivered	Grand Total
	*******	14:45	10/27/19 Activation_24HR_59 Circuits_10/26/19	AMETHYST	1444		24	51	9	1528	8	1	9
5	******	14:45	10/27/19 Activation_24HR_59 Circuits_10/26/19	BANTA	133	2	13	1		149			
6	***********	14:45	10/27/19 Activation_24HR_59 Circuits_10/26/19	BIRCHIM	511	4	11	9	2	537	2		2
7	*******	14:45	10/27/19 Activation_24HR_59 Circuits_10/26/19	BLUE CUT	220		71	4		295			
8	***********	14:45	10/27/19 Activation_24HR_59 Circuits_10/26/19	BLUE RIDGE	29		2			31			
9	*******	14:45	10/27/19 Activation_24HR_59 Circuits_10/26/19	BOOTLEGGER	1398		61	28	10	1497	10		10
10	*********	14:45	10/27/19 Activation_24HR_59 Circuits_10/26/19	CAIN RANCH	16		4			20			
11	*********	14:45	10/27/19 Activation_24HR_59 Circuits_10/26/19	CALIBER	1335		68	32	12	1447	10	2	12
12	*********	14:45	10/27/19 Activation_24HR_59 Circuits_10/26/19	CAREY	839		8	15	8	870	7	1	8
13	******	14:45	10/27/19 Activation_24HR_59 Circuits_10/26/19	CEDAR PINES	228		6	3		237			
14	*********	14:45	10/27/19 Activation_24HR_59 Circuits_10/26/19	CHILLON	551		6	8	1	566	1		1
15	********	14:45	10/27/19 Activation_24HR_59 Circuits_10/26/19	CONWAY	22	2	4			28			
16	*********	14:45	10/27/19 Activation_24HR_59 Circuits_10/26/19	COWEN	641		13	18	1	673		1	1
17	**********	14:45	10/27/19 Activation_24HR_59 Circuits_10/26/19	CRESTLINE	724		10	7		741			
18	***********	14:45	10/27/19 Activation_24HR_59 Circuits_10/26/19	CUSHENBURY	1		2			3			
19	**********	14:45	10/27/19 Activation_24HR_59 Circuits_10/26/19	DOBLE	1		1			2			
20	**********	14:45	10/27/19 Activation_24HR_59 Circuits_10/26/19	DYNAMO						0			
21	**********	14:45	10/27/19 Activation_24HR_59 Circuits_10/26/19	GARNER	873		26	11	5	915	5		
22	************	14:45	10/27/19 Activation_24HR_59 Circuits_10/26/19	GOODNER	845		24	6	2	877	2		2
23	**********	14:45	10/27/19 Activation_24HR_59 Circuits_10/26/19	JOB	319		6	4		329			
24	***********	14:45	10/27/19 Activation_24HR_59 Circuits_10/26/19	LEBER	175		4	3	1	183		1	1
25	**********	14:45	10/27/19 Activation_24HR_59 Circuits_10/26/19	MACY	661		6	4	2	673	2		2
26	*********	14:45	10/27/19 Activation_24HR_59 Circuits_10/26/19	MANIFOLD						0			
27	*****	14:45	10/27/19 Activation_24HR_59 Circuits_10/26/19	MORITZ	1900		48	43		1993	2		2
28	******	14:45	10/27/19 Activation_24HR_59 Circuits_10/26/19	MOUNTAIN	245		1	13		261	2		2
29	******	14:45	10/27/19 Activation_24HR_59 Circuits_10/26/19	MUFFIN	1462		80	10		1555	3		**
_	***************************************	14:45	10/27/19 Activation_24HR_59 Circuits_10/26/19	MUSTANG	2015		28	65		2126	17	1	18
	***********	14:45	10/27/19 Activation_24HR_59 Circuits_10/26/19	PENSTOCK	1808		60	63	15		13	2	15
	*********	14:45		PICKLE MEADOWS	68	1	13	1		83			
33	*********	14:45		PINWHEEL	2	1	2			5			
	******	14:45		POPPET FLATS	583		45	21	4	653	4		4
_	********	14:45		POTATO	1529		43	35	8	1615	7	1	8
	**********		10/27/19 Activation_24HR_59 Circuits_10/26/19	POWER	792		14	11	5	822	5		
_	**********		10/27/19 Activation_24HR_59 Circuits_10/26/19	PUFF	20	1	4			25	_		
_	########		10/27/19 Activation_24HR_59 Circuits_10/26/19	RAISIN	1679		42	40	9	1770	8	1	ç
_	*********		10/27/19 Activation_24HR_59 Circuits_10/26/19	REVERSE PEAK	498		47	3		548			
-	*********		10/27/19 Activation_24HR_59 Circuits_10/26/19	RHINEDOLLAR	4		26			30	4		
	*********		10/27/19 Activation_24HR_59 Circuits_10/26/19	ROBINSON CREEK	250		4	00	1	255	1		
	**********		10/27/19 Activation_24HR_59 Circuits_10/26/19	RYE	1002		41	26	5	1074	4	1	
	*********		10/27/19 Activation_24HR_59 Circuits_10/26/19	SAGINAW						0			
	*********		10/27/19 Activation_24HR_59 Circuits_10/26/19	SANCHO						0			
_	*********		10/27/19 Activation_24HR_59 Circuits_10/26/19	SAWPIT	4					4			
46	*********	14:45	10/27/19 Activation_24HR_59 Circuits_10/26/19	SCOUT	4								

A	В	С	D	Е	F	G	Н	1	J	K	L	М
########	14:45	10/27/19 Activation 24HR 59 Circuits 10/26/19	SEAFORTH	2207		41	75	32	2355	32		32
########		10/27/19 Activation_24HR_59 Circuits_10/26/19	SEELEY	712		8	14	3	737	3		3
########		10/27/19 Activation_24HR_59 Circuits_10/26/19	SESPE	18					18			
########		10/27/19 Activation 24HR 59 Circuits 10/26/19	SINKER	13					13			
***************************************		10/27/19 Activation_24HR_59 Circuits_10/26/19	SKY HI	1472		29	54	29	1584	27	2	29
########		10/27/19 Activation_24HR_59 Circuits_10/26/19	SKYLAND	827		6	12	3	848	3	_	3
########		10/27/19 Activation_24HR_59 Circuits_10/26/19	STROSNIDER	363	3	32	2	1	401	1		1
########		10/27/19 Activation 24HR 59 Circuits 10/26/19	TEMPEST			1			1			
########		10/27/19 Activation_24HR_59 Circuits_10/26/19	TETLEY	789		54	16	3	862	3		3
########		10/27/19 Activation_24HR_59 Circuits_10/26/19	TIMBER CANYON	665		24	5	1	695	1		1
########		10/27/19 Activation_24HR_59 Circuits_10/26/19	TOLL	26		29			55			
########		10/27/19 Activation 24HR 59 Circuits 10/26/19	TUFA	107		4			111			
***************************************		10/27/19 Activation_24HR_59 Circuits_10/26/19	TWIN PEAKS	1		1			2			
########		10/27/19 Activation_24HR_59 Circuits_10/26/19	UTE						0			
########		10/27/19 Activation_24HR_59 Circuits_10/26/19	VALLEY OF THE MOON	609		5	10		624			
########		10/27/19 Activation 24HR 59 Circuits 10/26/19	VERDEMONT			10			10			
########		10/27/19 Activation_48HR_63 Circuits_10/26/19	ALEXANDER	586		9	10	3	608	3		3
########		10/27/19 Activation_48HR_63 Circuits_10/26/19	ANACONDA	1598		34	45	15	1692	14	1	15
########	14:45		ATENTO	2281	3	94	46	7	2431	7		7
########	14:45		AVANTI	1413	1	99	42	10	1565	10		10
########		10/27/19 Activation_48HR_63 Circuits_10/26/19	BERKLEY	756		10	16	2	784	2		2
########		10/27/19 Activation 48HR 63 Circuits 10/26/19	BROADCAST	3	2	8			13			
########		10/27/19 Activation_48HR_63 Circuits_10/26/19	CAFE	1909		26	48	14	1997	14		14
########		10/27/19 Activation 48HR 63 Circuits 10/26/19	CALSTATE	572		45	2	1	620	1		1
########		10/27/19 Activation_48HR_63 Circuits_10/26/19	CAMP BALDY	159		3	2		164			
########		10/27/19 Activation_48HR_63 Circuits_10/26/19	CARMELITA	2155		32	47	9	2243	9		9
########		10/27/19 Activation_48HR_63 Circuits_10/26/19	CASMALIA	1847		127	42	7	2023	7		7
########		10/27/19 Activation 48HR 63 Circuits 10/26/19	CASSIDY	1242		46	4	3	1295	3		3
########		10/27/19 Activation_48HR_63 Circuits_10/26/19	CASTRO	2305	5	49	20	4	2383	4		4
########		10/27/19 Activation_48HR_63 Circuits_10/26/19	CHOLLA	293		3	8	3	307	3		3
########		10/27/19 Activation 48HR 63 Circuits 10/26/19	CLUB OAKS			2			2			
########		10/27/19 Activation_48HR_63 Circuits_10/26/19	COACHELLA		1	2			3			
########		10/27/19 Activation_48HR_63 Circuits_10/26/19	COBRA	1668		31	11	5	1715	5		5
***************************************		10/27/19 Activation_48HR_63 Circuits_10/26/19	COLA	703		7	12	4	726	4		4
########		10/27/19 Activation_48HR_63 Circuits_10/26/19	CONDOR	1374		48	34	8	1464	8		8
########		10/27/19 Activation_48HR_63 Circuits_10/26/19	COPPERHEAD	781		19	3		803			
########		10/27/19 Activation_48HR_63 Circuits_10/26/19	соттоммоитн	3279		44	52	7	3382	7		7
########		10/27/19 Activation_48HR_63 Circuits_10/26/19	CRAM	1221		42	44	7	1314	7		7
########		10/27/19 Activation_48HR_63 Circuits_10/26/19	CRESCENTA	2420		46	32	4	2502	4		4
########	14:45		CUDDEBACK	315		6	3	1	325	1		1
########	14:45	10/27/19 Activation_48HR_63 Circuits_10/26/19	ЕСНО	1689		13	59	10	1771	10		10
########	14:45	10/27/19 Activation_48HR_63 Circuits_10/26/19	ELLIOT	464		15	6	1	486	1		1
***************************************	14:45		ESPRESSO	518		14	15	2	549	2		2
***************************************	14:45	10/27/19 Activation_48HR_63 Circuits_10/26/19	FERRARA	1624	1	78	55	9	1767	8	1	9
########		10/27/19 Activation_48HR_63 Circuits_10/26/19	GALAHAD	1853	1	135	12	4	2005	4		4
########		10/27/19 Activation_48HR_63 Circuits_10/26/19	GILLIBRAND	2145		37	58	7	2247	7		7
***************************************		10/27/19 Activation_48HR_63 Circuits_10/26/19	GRAPEVINE PEAK						0			0
											-	

Δ	Α	В	С	D	Е	F	G	Н	1	J	K	L	М
94	#########	14:45	10/27/19 Activation_48HR_63 Circuits_10/26/19	HILLS	0	0	0	0	0	0	0		0
95	#########	14:45	10/27/19 Activation_48HR_63 Circuits_10/26/19	JARVIS	824		46	15	2	887	2		2
96	########	14:45	10/27/19 Activation_48HR_63 Circuits_10/26/19	KICKAPOO TRAIL	2782	1	66	61	16	2926	16		16
97	########	14:45	10/27/19 Activation_48HR_63 Circuits_10/26/19	KIMBERLY	44		6			50			
98	########	14:45	10/27/19 Activation_48HR_63 Circuits_10/26/19	KONA	1559		28	34	16	1637	16		16
99	########	14:45	10/27/19 Activation_48HR_63 Circuits_10/26/19	KUEHNER	2995	1	64	54	16	3130	16		16
00	########	14:45	10/27/19 Activation_48HR_63 Circuits_10/26/19	LATTE	0	0	0	0	0	0	0		0
01	########	14:45	10/27/19 Activation_48HR_63 Circuits_10/26/19	MAXIM	1596		32	39	10	1677	10		10
02	########	14:45	10/27/19 Activation_48HR_63 Circuits_10/26/19	MCKEVETT	282		4	1	2	289	2		2
03	########	14:45	10/27/19 Activation_48HR_63 Circuits_10/26/19	METTLER	487		9	15	3	514	3		3
04	########	14:45	10/27/19 Activation_48HR_63 Circuits_10/26/19	MIDDLE ROAD	377		33			410			
05	#########	14:45	10/27/19 Activation_48HR_63 Circuits_10/26/19	MORA	2342	1	67	45	5	2460	5		5
06	########	14:45	10/27/19 Activation_48HR_63 Circuits_10/26/19	MORONGO	869		22	17	8	916	7	1	8
07	#########	14:45	10/27/19 Activation_48HR_63 Circuits_10/26/19	NORTHPARK	2069	3	58	45	6	2181	6		6
80	#########	14:45	10/27/19 Activation_48HR_63 Circuits_10/26/19	ONBORD	1235		81	27	7	1350	7		7
09	#########	14:45	10/27/19 Activation_48HR_63 Circuits_10/26/19	PERSHING	619		8	20	3	650	3		3
10	#########	14:45	10/27/19 Activation_48HR_63 Circuits_10/26/19	PICK	921	2	34	27	3	987	3		3
11	########	14:45	10/27/19 Activation_48HR_63 Circuits_10/26/19	PICKENS	1426		36	10	2	1474	2		2
12	########	14:45	10/27/19 Activation_48HR_63 Circuits_10/26/19	RED BOX	21	1	7			29			
13	#########	14:45	10/27/19 Activation_48HR_63 Circuits_10/26/19	SEYMOUR			3			3			
14	#########	14:45	10/27/19 Activation_48HR_63 Circuits_10/26/19	SHOVEL	738	1	25	14	2	780	2		2
15	########	14:45	10/27/19 Activation_48HR_63 Circuits_10/26/19	SKYBORNE	209		10	1	1	221	1		1
16	#########	14:45	10/27/19 Activation_48HR_63 Circuits_10/26/19	STEARNS	2239		91	46	4	2380	4		4
17	#########	14:45	10/27/19 Activation_48HR_63 Circuits_10/26/19	SUTT	1709	1	45	51	5	1811	5		5
18	########	14:45	10/27/19 Activation_48HR_63 Circuits_10/26/19	SWEETWATER	2148		85	42	11	2286	11		11
19	########	14:45	10/27/19 Activation_48HR_63 Circuits_10/26/19	TAIWAN	561	1	112	18		692			
20	#########	14:45	10/27/19 Activation_48HR_63 Circuits_10/26/19	TANAGER	1473		10	46	13	1542	13		13
21	########	14:45	10/27/19 Activation_48HR_63 Circuits_10/26/19	TIVO	20	6	34			60			
22	########	14:45	10/27/19 Activation_48HR_63 Circuits_10/26/19	TWIN LAKES	2146		32	36	10	2224	10		10
23	########	14:45	10/27/19 Activation_48HR_63 Circuits_10/26/19	VARGAS	1558		35	37	12	1642	12		12
24	########	14:45	10/27/19 Activation_48HR_63 Circuits_10/26/19	VERDUGO	2687	1	71	15	4	2778	4		4
25	#########	14:45	10/27/19 Activation_48HR_63 Circuits_10/26/19	YUBAN	1982		29	34	11	2056	11		11
26													
27				Totals	107,727	47	3,419	2,201	516	113,910	499	17	516
28													
29				Grand Totals	107,727	47	3,419	2,201	516	113,910	499	17	516

48-Hour Notice

Voice/ Voice Mail/TTY:

This is an important safety message from Southern California Edison. Due to forecasted fire weather conditions, Southern California Edison is exploring a potential Public Safety Power Shutoff of electrical lines in the ^city_variable^ area. These conditions may result in SCE turning off your power. SCE anticipates that this may occur on ^Day of week^ ^morning/afternoon/evening^ though it may occur earlier or later depending on actual weather conditions. We encourage you to prepare by having an outage plan and emergency kit. SCE will send daily updates until conditions improve. For more information, please visit sce.com/psps. Downed power line? Stay away, call 911, and SCE at 1-800-611-1911.

Text/SMS:

SCE Safety Alert: Due to forecasted fire weather conditions, Southern California Edison is exploring a potential Public Safety Power Shutoff of electrical lines in the ^city_variable^ area. These conditions may result in SCE turning off your power. SCE anticipates that this may occur on ^Day of week^ ^morning/afternoon/evening^ though it may occur earlier or later depending on actual weather conditions. We encourage you to prepare by having an outage plan and emergency kit. SCE will send daily updates until conditions improve. For more information, please visit sce.com/psps. Downed power line? Stay away, call 911, and SCE at 1-800-611-1911.

E-Mail:

Subject: SCE Safety Alert: Public Safety Power Shutoff (PSPS) 2-Day Notification

From: do not reply@scewebservices.com Southern California Edison

Due to forecasted fire weather conditions, Southern California Edison is exploring a potential Public Safety Power Shutoff of electrical lines in your area. These conditions may result in SCE turning off your power. SCE anticipates that this may occur on 'Day of week' 'morning/afternoon/evening' though it may occur earlier or later depending on actual weather conditions. We encourage you to prepare by having an outage plan and emergency kit. SCE will send daily updates until conditions improve.

The following address(es) are within areas being monitored:

13240 Riverview Dr. Victorville, CA 92395-1234 Service Account: 3-XXX-XX45-67

Meter: 123456-654321

Rate: GS-2

For more info such as expected duration: please visit www.sce.com/psps. Downed power line? Stay away, Call 911, and SCE at 1-800-611-1911.

Thank You, Southern California Edison

24-Hour Notice

Voice /Voice Mail/TTY:

This is an important safety message from Southern California Edison. Due to forecasted fire weather conditions, Southern California Edison continues to explore a potential Public Safety Power Shutoff of electrical lines in the 'city_variable' area. These conditions may result in SCE turning off your power. SCE anticipates that this may occur on 'Day of week' 'morning/afternoon/evening' though it may occur earlier or later depending on actual weather conditions. We encourage you to prepare by having an outage plan and emergency kit. SCE will send daily updates until conditions improve. For more information, please visit sce.com/psps. Downed power line? Stay away, call 911, and SCE at 1-800-611-1911.

Text/SMS:

SCE Safety Alert: Due to forecasted fire weather conditions, Southern California Edison continues to explore a potential Public Safety Power Shutoff of electrical lines in the ^city_variable^ area. These conditions may result in SCE turning off your power. SCE anticipates that this may occur on ^Day of week^ ^morning/afternoon/evening^ though it may occur earlier or later depending on actual weather conditions. We encourage you to prepare by having an outage plan and emergency kit. SCE will send daily updates until conditions improve. For more information, please visit sce.com/psps. Downed power line? Stay away, call 911, and SCE at 1-800-611-1911.

E-Mail:

Subject: SCE Safety Alert: Public Safety Power Shutoff (PSPS) 1-Day Notification

From: do not reply@scewebservices.com Southern California Edison

Due to forecasted fire weather conditions, Southern California Edison continues to explore a potential Public Safety Power Shutoff of electrical lines in your area. These conditions may result in SCE turning off your power. SCE anticipates that this may occur on 'Day of week' 'morning/afternoon/evening' though it may occur earlier or later depending on actual weather conditions. We encourage you to prepare by having an outage plan and emergency kit. SCE will send daily updates until conditions improve.

The following address(es) are within areas being monitored:

13240 Riverview Dr. Victorville, CA 92395-1234 Service Account: 3-XXX-XX45-67

Meter: 123456-654321

Rate: GS-2

For more info such as expected duration: please visit www.sce.com/psps. Downed power line? Stay away, Call 911, and SCE at 1-800-611-1911.

Thank You,

Imminent Notification

Voice/ Voice Mail/TTY:

This an important safety message from Southern California Edison. Due to forecasted fire weather conditions, SCE may proactively turn off power within the next 1 to 4 hours for a Public Safety Power Shutoff to the ^city_variable^ area though it may occur earlier or later depending on actual weather conditions. We encourage you to prepare by having an outage plan and emergency kit. SCE will send updates until conditions improve. For more information, please visit sce.com/psps. Downed power line? Stay away, call 911, and SCE at 1-800-611-1911.

Text/SMS:

SCE Safety Alert: Due to forecasted fire weather conditions, SCE may proactively turn off power within the next 1 to 4 hours for a Public Safety Power Shutoff to the ^city_variable^ area though it may occur earlier or later depending on actual weather conditions. We encourage you to prepare by having an outage plan and emergency kit. SCE will send updates until conditions improve. For more information, please visit sce.com/psps. Downed power line? Stay away, call 911, and SCE at 1-800-611-1911.

E-Mail:

Subject: SCE Safety Alert: Public Safety Power Shutoff (PSPS) Imminent Shutoff Notice

From: do not reply@scewebservices.com Southern California Edison

Due to forecasted fire weather conditions, SCE may proactively turn off power within the next 1 to 4 hours for a Public Safety Power Shutoff to your area though it may occur earlier or later depending on actual weather conditions. We encourage you to prepare by having an outage plan and emergency kit. SCE will send updates until conditions improve.

The following address(es) may be affected:

13240 Riverview Dr. Victorville, CA 92395-1234 Service Account: 3-XXX-XX45-67

Meter: 123456-654321

Rate: GS-2

For more info such as expected duration: please visit www.sce.com/psps. Downed power line? Stay away, Call 911, and SCE at 1-800-611-1911.

Thank You,

De-Energization Notification

Voice/ Voice Mail/TTY:

This is an important safety message from Southern California Edison. Southern California Edison has proactively turned off power to the ^city_variable^ area due to fire weather conditions. We will update you as conditions change. For more information, please visit sce.com/psps. If you see a downed power line, stay away, call 9 1 1, and report this to S C E at 1-800-611-1911.

Text/SMS:

SCE Safety Alert: Southern California Edison has proactively turned off power to the ^city_variable^ area due to fire weather conditions. We will update you as conditions change. For more information, please visit sce.com/psps. If you see a downed power line, stay away, call 9 1 1, and report this to S C E at 1-800-611-1911.

E-Mail:

Subject: SCE Safety Alert: Public Safety Power Shutoff (PSPS) Notification

From: do not reply@scewebservices.com Southern California Edison

This is an important safety message from Southern California Edison. Southern California Edison has proactively turned off power to your area due to fire weather conditions. We will update you as conditions change.

The following address(es) may be affected:

13240 Riverview Dr. Victorville, CA 92395-1234 Service Account: 3-XXX-XX45-67

Meter: 123456-654321

Rate: GS-2

For more information, please visit sce.com/psps. If you see a downed power line, stay away, call 9 1 1, and report this to S C E at 1-800-611-1911.

Thank You,

Re-Energization Notification

Voice /Voice Mail/TTY:

This is an important safety message from Southern California Edison. Southern California Edison proactively turned off power to the 'city_variable' area on 'date variable' date, due to fire weather conditions. Power has now been restored. If your power is still off, please call 1-800-611-1911 or visit sce.com/outage.

Text/SMS:

SCE Safety Alert: Southern California Edison proactively turned off power to the 'city_variable' area on 'date variable' date, due to fire weather conditions. Power has now been restored. If your power is still off, please call 1-800-611-1911 or visit sce.com/outage.

E-Mail:

Subject: SCE Safety Alert: Public Safety Power Shutoff (PSPS) Restoration Notification

From: do not reply@scewebservices.com Southern California Edison

Southern California Edison proactively turned off power to your area on ^date variable^ date, due to fire weather conditions. Power has now been restored.

The following address(es) have been restored:

13240 Riverview Dr. Victorville, CA 92395-1234 Service Account: 3-XXX-XX45-67

Meter: 123456-654321

Rate: GS-2

If your power is still off, please call 1-800-611-1911 or visit sce.com/outage.

Thank You,

All Clear Notification

Voice /Voice Mail/TTY:

This is an important safety message from Southern California Edison. Due to improved fire weather conditions, the 'city_variable' area, has been removed from Public Safety Power Shutoff consideration. No electric service will be proactively turned off at this time. If a non-P S P S outage occurs, S C E will work as quickly as possible to restore your service. For more information, please visit sce.com/psps. If you see a downed power line, stay away, call 911, and report this to S C E at 1-800-611-1911.

Text/SMS:

SCE Safety Alert: Due to improved fire weather conditions, the ^city_variable^ area, has been removed from Public Safety Power Shutoff consideration. No electric service will be proactively turned off at this time. If a non-P S P S outage occurs, S C E will work as quickly as possible to restore your service. For more information, please visit sce.com/psps. If you see a downed power line, stay away, call 911, and report this to S C E at 1-800-611-1911.

E-Mail:

Subject: SCE Safety Alert: Public Safety Power Shutoff (PSPS) Avoided Shutoff Notice

From: do not reply@scewebservices.com Southern California Edison

Due to improved fire weather conditions, your area has been removed from Public Safety Power Shutoff consideration. No electric service will be proactively turned off at this time. If a non-P S P S outage occurs, S C E will work as quickly as possible to restore your service.

The following address(es) have been removed:

13240 Riverview Dr. Victorville, CA 92395-1234 Service Account: 3-XXX-XX45-67

Meter: 123456-654321

Rate: GS-2

For more information please visit our website at www.sce.com/psps. If you see a downed power line, stay away, call 911, and report this to S C E at 1-800-611-1911.

Thank You,

Southern California Edison

<END APPENDIX C>

Appendix D

Date of Initial Notifications to Public Safety/Local Government/ Partners and Critical Infrastructure Providers

Community/Representative	Date
FEDERAL AGENCIES	
DEPARTMENT OF AGRICULTURE	10/21/2019
FEDERAL AVIATION ADMINISTRATIO	10/21/2019
FEDERAL BUREAU OF INVSTIGATION	10/22/2019
IMMIGRATION & NATURALIZATION	10/24/2019
UNITED STATES ARMY CORP OF ENG	10/23/2019
UNITED STATES COAST GUARD	10/23/2019
UNITED STATES FOREST SERVICE	10/21/2019
UNITED STATES SECRET SERVICE	10/22/2019
STATE/REGULATORY AGENCIES	
CALIFORNIA OFFICE OF EMERGENCY SERVICES	10/21/2019
CPUC	10/21/2019
CA DEPT OF CORRECTIONS & REHAB	10/21/2019
CALIF STATE DEPT OF FORESTRY	10/24/2019
CALIFORNIA STATE HIGHWY PATROL	10/21/2019
CALTRANS	10/21/2019
DEPARTMENT OF MOTOR VEHICLES	10/22/2019
INYO COUNTY (Tier 2/Tier 3)	
INYO COUNTY OEM	10/24/2019
FRONTIER COMMUNICATIONS CORP	10/24/2019
KERN COMMUNITY COLLEGE DISTRCT	10/24/2019
ROUND VALLEY JOINT ELEMENTARY	10/24/2019
KERN COUNTY (Tier 2/Tier 3)	
KERN COUNTY OEM	10/21/2019
AAT COMMUNICATIONS CORP	10/21/2019
AERO ENERGY LLC	10/25/2019
AMERICAN FOUNDATION TIB CAL PR	10/21/2019
AMERICAN TOWER CORPORATION	10/22/2019
AT&T	10/21/2019
AT&T CORPORATION	10/21/2019
AT&T MOBILITY	10/22/2019
AT&T WIRELESS SERVICES	10/21/2019
ATT MOBILITY	10/23/2019
BAKERSFIELD, CITY OF	10/23/2019
BEAR VALLEY SPRINGS ASSOC	10/23/2019
BNSF RAILWAY CO	10/22/2019
BOHN, ROBERT J	10/22/2019
BRYANT, JOHN T	10/21/2019
CALIENTE UNION ELEMENTARY	10/21/2019
CALWIND RESOURCES	10/25/2019
CEI, INC	10/21/2019
CINGULAR WIRELESS, LLC	10/22/2019

CORAM ENERGY LLC	10/25/2019
CREIGHTON, WILLIAM D	10/22/2019
CROWN CASTLE	10/23/2019
EL TEJON UNIFIED SCHOOL DIST	10/21/2019
FRAZIER MOUNTAIN WIRELESS	10/23/2019
FRONTIER COMMUNICATIONS CORP	10/22/2019
GIRL SCOUTS OF GREATER LA	10/23/2019
GOLDEN HILLS COMMUNITY SVC DS	10/21/2019
GOLDEN HILLS SANITATION CO INC	10/21/2019
GTE MOBILENET INCORPORATED	10/21/2019
HALL AMBULANCE SVS	10/21/2019
HIGH DESERT BROADCASTING	10/22/2019
HOMENETMEN WESTERN U.S. REGION	10/23/2019
KERN COUNTY SUPT OF SCHOOLS	10/21/2019
KERN VALLEY MASONIC TEMPLE ASN	10/22/2019
KERN, COUNTY OF	10/21/2019
KERNVILLE UNION SCHOOL DIST	10/22/2019
LIBERTY AMBULANCE	10/22/2019
MIL POTRERO MUTUAL WATER CO	10/23/2019
NATIONAL FARM WORKERS SERVICE	10/21/2019
NISC/NEXTEL	10/21/2019
OAK CREEK WIND POWER, LLC	10/24/2019
ORO GRANDE SCHOOL DISTRICT	10/21/2019
PACIFIC BELL CORP	10/21/2019
PEAK TO PEAK MOUNTAIN CHARTER	10/23/2019
PINON PINES ESTATES	10/23/2019
PROPATH, INC	10/21/2019
QWEST COMMUNICATIONS CORP	10/21/2019
RACE COMMUNICATION	10/21/2019
RESOURCE II/PAJUELA PEAK	10/24/2019
RISING TREE WIND FARM LLC	10/23/2019
SO FORK WOMENS CLUB	10/22/2019
SOLEDAD ENRICHMENT ACTION INC	10/21/2019
SOUTH FORK UNION ELEMENTARY SD	10/22/2019
SOUTHERN PACIFIC CO	10/21/2019
SPRINT NEXTEL CORPORATION	10/21/2019
SRS-TEHACHAPI, LLC	10/21/2019
STALLION SPRINGS C S D	10/21/2019
T MOBILE WEST, LLC	10/21/2019
TEHACHAPI UNIFIED SCHOOL DIST	10/21/2019
TEHACHAPI, CITY OF	10/21/2019
UNION PACIFIC RAILROAD CO	10/21/2019
V F POST 9791	10/23/2019

VENTURA COUNTY BOY SCOUTS OF A	10/23/2019
VERIZON WIRELESS	10/21/2019
WELDON FIRE DEPT	10/22/2019
ZAYO GROUP HOLDINGS, INC.	10/25/2019
ZITO WEST HOLDINGS 619	10/23/2019
LOS ANGELES COUNTY (Zone 1/Tier 2/Tier 3)	
LA COUNTY OEM	10/21/2019
ACTON AGUA DULCE SCHOOL DIST	10/21/2019
AGUA DULCE WOMENS CLUB	10/21/2019
AIR COMMUNICATION SERVICES INC	10/22/2019
AMERESCO CHIQUITA ENERGY LLC	10/23/2019
AMERICAN BROADCASTING COMPANY	10/22/2019
AMERICAN LEGION POST 507	10/24/2019
AMERICAN MED RESPON	10/22/2019
AMERICAN MEDICAL RESPONSE	10/21/2019
AMERICAN MEDICAL RESPONSE INC	10/21/2019
AMERICAN TOWER CORPORATION	10/21/2019
ANGELS LIGHT HOSPICE	10/23/2019
ARMENIAN STRS ACADM	10/24/2019
AT&T	10/22/2019
AT&T CORPORATION	10/21/2019
AT&T MOBILITY	10/21/2019
AT&T OF CALIFORNIA	10/24/2019
AT&T WIRELESS SERVICES	10/21/2019
AZUSA UNIFIED SCHOOL DISTRICT	10/21/2019
B.P.O.E. 2379 01	10/23/2019
BAYSHORE SOLAR A, LLC	10/21/2019
BAYSHORE SOLAR C, LLC	10/21/2019
BELL HOME CARE STAFFING LLC	10/24/2019
BLUE RIDGE COMMUNICATIONS SITE	10/24/2019
BOEING COMPANY, THE	10/24/2019
BOY SCOUTS OF AMERICA	10/22/2019
BRIDGE TO HOME	10/24/2019
CACTUS RADIO CLUB INC	10/21/2019
CALIFORNIA INSTITUTE OF TECH	10/21/2019
CANYON COUNTRY DIALYSIS LLC	10/22/2019
CARE AMBULANCE SERVICE INC	10/23/2019
CASTAIC UNION SCHOOL DIST	10/24/2019
CENTRAL ANTELOPE DRY RANCH B	10/21/2019
CHANCELLOR MEDIA CORPORATION	10/22/2019
CHATSWORTH HILLS ACADEMY	10/22/2019
CINCINNATI BELL INCORPORATED	10/23/2019
CINGULAR WIRELESS	10/24/2019

CINGULAR WIRELESS, LLC	10/21/2019
CITRUS COMMUNITY COLLEGE	10/21/2019
CLEAR WIRE COMMUNICATIONS LLC	10/22/2019
COLUMBIAN CLUB INC	10/23/2019
COMMUNICATIONS RELAY, LLC	10/23/2019
COMMUNITY TV OF SO CAL INC	10/22/2019
COSTA DE ORO TV INC	10/22/2019
COVINA VALLEY UNIFIED SCH DIST	10/21/2019
COX PCS ASSETS	10/24/2019
CRESCENTA CANADA YMCA	10/23/2019
CRESPO, ROMAN	10/23/2019
CROWN CASTLE NG WEST LLC	10/23/2019
CVIN, LLC	10/22/2019
DAVITA, INC	10/23/2019
DELL HOME HEALTH CARE INC	10/23/2019
DESCANSO GARDENS GUILD	10/24/2019
EDUCATION MANAGEMENT SYSTEMS	10/23/2019
ELECTRIC LIGHT WAVE	10/22/2019
ELLIS COMMUNICATIONS KDOC,LLC	10/22/2019
FOX TELEVISION STATIONS INC	10/22/2019
FRESENIUS MEDICAL CARE AG	10/21/2019
FRONTIER COMMUNICATIONS CORP	10/21/2019
FTS MASTER TENANT 2, LLC	10/24/2019
FTS PROJECT OWNER 2, LLC	10/24/2019
GEISLER, MARTIN	10/21/2019
GIRL SCOUTS OF GREATER LA	10/23/2019
GLENDALE ELECTRONIC	10/22/2019
GLENDALE UNIFIED SCHOOL DIST	10/23/2019
GLENDORA UNIFIED SCHOOL DIST	10/21/2019
GLENDORA, CITY OF	10/23/2019
GLOBAL SIGNAL INC	10/21/2019
GORMAN LEARNING CENTER, INC	10/22/2019
GORMAN SCHOOL DISTRICT	10/21/2019
GREEN VALLEY COMM CLUB	10/21/2019
HARRIS CORPORATION	10/21/2019
HUGHES ELIZABETH LAKES USD	10/21/2019
ILEAD AGUA DULCE CORP.	10/21/2019
ILEAD SCHOOL DEVELOPEMENT	10/21/2019
INSINITE CHEMICAL AND SERVICE	10/23/2019
INSITE TOWERS LLC	10/22/2019
INSPIRE CHARTER SCHOOL	10/21/2019
INTERNAL REVENUE SERVICE	10/22/2019
JET PROPULSION LAB	10/23/2019

10/22/2019
10/22/2019
10/22/2019
10/23/2019
10/24/2019
10/22/2019
10/22/2019
10/22/2019
10/22/2019
10/24/2019
10/23/2019
10/23/2019
10/23/2019
10/21/2019
10/22/2019
10/22/2019
10/23/2019
10/22/2019
10/21/2019
10/21/2019
10/21/2019
10/22/2019
10/21/2019
10/22/2019
10/23/2019
10/24/2019
10/22/2019
10/22/2019
10/21/2019
10/21/2019
10/23/2019
10/23/2019
10/23/2019
10/21/2019
10/21/2019
10/21/2019
10/22/2019
10/22/2019
10/22/2019
10/23/2019
10/24/2019
10/22/2019
10/22/2019

NRG SOLAR ALPINE	10/22/2019
OAKMONT OF VALENCIA LLC	10/24/2019
OKESOLA, DOROTHY	10/23/2019
OLD WT MASONIC ASSO	10/23/2019
OUR LADY PERPETUAL HELP SCHOOL	10/24/2019
PACIFIC BELL CORP	10/21/2019
PACIFICA FOUNDATION	10/22/2019
PALMDALE SCHOOL DISTRICT	10/24/2019
PALMDALE WATER DISTRICT	10/24/2019
PENNY LANE SENIOR CARE SERVICE	10/23/2019
PORTAL RIDGE SOLAR, LLC	10/21/2019
PUBLIC SAFETY COMM DIV (PSCD)	10/22/2019
QUALITY LONG TERM CARE INC	10/21/2019
RADIANCE SOLAR 4 LLC	10/21/2019
RADIANCE SOLAR 5 LLC	10/21/2019
RODEO SOLAR C2 LLC	10/21/2019
RODEO SOLAR D2, LLC	10/21/2019
ROY BROTHERS DRILLING INC	10/24/2019
ROYALE HOME HEALTH CARE	10/23/2019
SAN GABRIEL VALLEY YMCA	10/24/2019
SANDRA ENERGY LLC	10/21/2019
SANTA CLARITA COMM COLLEGE DST	10/23/2019
SANTA CLARITA CONVELESCENT COR	10/24/2019
SANTA CLARITA DIALYSIS	10/24/2019
SANTA CLARITA HOME HEALTH	10/24/2019
SANTA CLARITA, CITY OF	10/22/2019
SANTA MONICA MALIBU UNIFIED	10/23/2019
SAUGUS UNION SCHOOL DISTRICT	10/23/2019
SERATTI, JERI L	10/21/2019
SERENE HOSPICE CARE, INC	10/23/2019
SOLAR STAR CALIFORNIA XLIV LLC	10/24/2019
SOUTHERN CALIFORNIA REGIONAL	10/21/2019
SOUTHERN PACIFIC CO	10/21/2019
SPRINT NEXTEL CORPORATION	10/21/2019
SPRINT PCS ASSETS	10/23/2019
SPRINT TELEPHONY PCS L.P	10/21/2019
SPRINT UNITED MANAGEMENT CO	10/23/2019
SULPHUR SPRINGS SCHOOL DIST	10/22/2019
T MOBILE USA	10/21/2019
T MOBILE WEST, LLC	10/21/2019
TOUCHTEL CORP	10/22/2019
TOUCHTEL INC	10/23/2019
TRINITY CHRISTIAN CNTR OF SNTA	10/22/2019

U C SANTA BARBARA	10/23/2019
UNIVISION COMMUNICATIONS INC	10/22/2019
UNIVISION RADIO LOS ANGLES,INC	10/22/2019
USA BROADCASTING OF SOUTHERN C	10/22/2019
VERIZON CALIFORNIA	10/21/2019
VERIZON WIRELESS	10/21/2019
VFW POST 6885	10/21/2019
WEST ANTELOPE VALLEY HISTORICA	10/21/2019
WESTSIDE UNION SCHOOL DIST	10/21/2019
WILLIAM S HART UNION H S DIST	10/22/2019
WILLS, CATALINA	10/23/2019
WINKLER, MIKE	10/23/2019
MONO COUNTY (Tier 2/Tier 3)	
MONO COUNTY OES	10/24/2019
CA BROADBAND COOPERATIVE, INC.	10/25/2019
EASTERN SIERRA UNIFIED SCH DIS	10/25/2019
FRONTIER COMMUNICATIONS CORP	10/24/2019
JUNE LAKE FIRE DEPT	10/24/2019
JUNE LAKE PUBLIC UTILITY DIST	10/24/2019
LEE VINING FIRE DIST	10/25/2019
LOS ANGELES, CITY OF	10/25/2019
MONO CITY FIRE DEPT	10/25/2019
NATIONAL PARK SERVICE	10/25/2019
PARADISE FIRE DIST	10/24/2019
ROBERTS, FRANK	10/24/2019
T MOBILE WEST, LLC	10/24/2019
ORANGE COUNTY (Tier 2/Tier 3)	
ORANGE COUNTY OEM	10/21/2019
AMERICAN TOWER CORPORATION	10/22/2019
AT&T CORPORATION	10/21/2019
AT&T WIRELESS SERVICES	10/21/2019
BOY SCOUTS OF AMERICA	10/21/2019
CINGULAR WIRELESS	10/22/2019
CINGULAR WIRELESS, LLC	10/24/2019
CLEAR WIRE COMMUNICATIONS LLC	10/22/2019
COX CALIFORNIA PCS	10/21/2019
COX COMMUNICATIONS CALIF, LLC	10/21/2019
CREAN LUTHERAN HIGH SCHOOL	10/23/2019
CROWN CASTLE NG WEST LLC	10/24/2019
GLOBAL SIGNAL INC	10/22/2019
IRVINE RANCH WATER DISTRICT	10/21/2019
IRVINE, CITY OF	10/24/2019
KAY, JAMES A	10/23/2019

KEC ENGINEERING	10/24/2019
KIERTON INC.	10/22/2019
LA PURISIMA SCHOOL	10/22/2019
LIBERMAN BROADCASTING, INC	10/22/2019
LODESTAR TOWERS, INC	10/22/2019
MOBILITIE INVESTMENTS II LLC	10/21/2019
MONTESSORI AT THE PARK	10/22/2019
NADESAN, AGANTHA	10/24/2019
NEW ORANGE HILLS INC	10/23/2019
NEXTEL COMMUNICATIONS	10/21/2019
NEXTEL COMMUNICATIONS, INC	10/21/2019
NISC/NEXTEL	10/21/2019
ORANGE COUNTY BOARD EDUCATION	10/22/2019
ORANGE COUNTY FIRE AUTHORITY	10/22/2019
ORANGE COUNTY SANITATION DIST	10/24/2019
ORANGE UNIFIED SCHOOL DISTRICT	10/22/2019
ORANGE, CITY OF	10/23/2019
ORANGE, COUNTY OF	10/21/2019
PACIFIC BELL CORP	10/22/2019
PLEASANTS PEAK FACILITY CORP	10/22/2019
PUBLIC SAFETY COMM DIV (PSCD)	10/22/2019
RANCHO SANTIAGO COLLEGE	10/21/2019
SADDLEBACK VALLEY UNIF SCH DST	10/22/2019
SANTA ANA WATERSHED PROJECT	10/23/2019
SHEPARD ACADEMICS	10/23/2019
SPECTRASITE COMMUNICATION INC.	10/22/2019
SPRINT CORPORATE	10/24/2019
SPRINT NEXTEL CORPORATION	10/21/2019
SPRINT PCS ASSETS	10/21/2019
SPRINT TELEPHONY PCS L.P	10/21/2019
ST MICHAELS ABBEY	10/22/2019
T MOBILE USA	10/21/2019
T MOBILE WEST, LLC	10/21/2019
TOUCHTEL CORP	10/22/2019
TRABUCO CANYON WATER	10/23/2019
TRANS CORRIDOR AGENCY	10/21/2019
TUSTIN UNIFIED SCHOOL DISTRICT	10/23/2019
US MOBILE WIRELESS LLC	10/22/2019
VERIZON WIRELESS	10/21/2019
VILLA PARK, CITY OF	10/23/2019
RIVERSIDE COUNTY (Tier 2/Tier 3)	
RIVERSIDE COUNTY OEM	10/21/2019
ABRAMS,M AND ABRAMS,L	10/22/2019

AIR TOUCH CELLULAR	10/24/2019
ALPHA MEDIA LLC	10/22/2019
AMERICAN COMPANION & CAREGIVER	10/23/2019
AMERICAN LEGION 01	10/24/2019
AMERICAN LEGION POST 800	10/24/2019
AMERICAN MED RESPON	10/24/2019
AMERICAN TOWER CORPORATION	10/21/2019
AT&T CORPORATION	10/21/2019
AT&T WIRELESS SERVICES	10/21/2019
BANNING UNIFIED SCHOOL DIST	10/21/2019
BEAUMONT LIONS CLUB	10/23/2019
BEAUMONT MANOR LLC	10/24/2019
BEAUMONT UNIFIED SCHOOL DIST	10/24/2019
BEAUMONT, CITY OF	10/23/2019
BNSF RAILWAY CO	10/23/2019
CALIFORNIA INLAND EMPIRE BSA	10/24/2019
CINGULAR WIRELESS	10/21/2019
CINGULAR WIRELESS, LLC	10/21/2019
CORONA, CITY OF	10/23/2019
CORONA-NORCO SCHOOL DISTRICT	10/23/2019
COX CALIFORNIA PCS	10/21/2019
CROWN CASTLE NG WEST LLC	10/22/2019
DAVID KLEIS III, LLC	10/24/2019
DAVITA, INC	10/24/2019
DESERT HOT SPRINGS, CITY OF	10/22/2019
DOL OF BEAUMONT LLC	10/23/2019
EASTERN MUNICIPAL WATER DIST	10/21/2019
EDOM HILLS PROJECT 1 LLC	10/22/2019
EMPIRE TRANSPORTATION, INC	10/21/2019
ENERGY DEVELOPMENT AND CONS	10/22/2019
FRONTIER COMMUNICATIONS CORP	10/21/2019
HALEY, JAMES R	10/22/2019
HALL, SUSAN D	10/22/2019
HARRIS CORPORATION	10/24/2019
HEMET UNIFIED SCHOOL DISTRICT	10/22/2019
HEMET VALLEY ADVENTIST SCHOOL	10/24/2019
HEMET VALLEY AMBULANCE SERVICE	10/24/2019
HEMET, CITY OF	10/24/2019
HIGHLAND ACADAMEY CHARTER	10/24/2019
HRHK LLC	10/23/2019
IDYLLWILD ARTS FOUNDATION	10/24/2019
IDYLLWILD FIRE DEPT	10/24/2019
IDYLLWILD WATER DISTRICT	10/24/2019

J L STONE VFW	10/22/2019
JESSICA JIMENEZ	10/21/2019
JURUPA COMMUNITY SERVICE DIST	10/24/2019
JURUPA UNIFIED SCHOOL DISTRICT	10/24/2019
KVMD TV	10/21/2019
LAUDA, BERT	10/21/2019
LAZER BROADCASTING	10/23/2019
LIVING WATERS HOSPICE	10/23/2019
LOMA LINDA UNVRSTY MEDICAL CNT	10/23/2019
MARVO HOLSTEINS DAIRY	10/21/2019
MASCARO, STEPHEN J	10/21/2019
MCI GROUP	10/24/2019
MESA WIND POWER CORPORATION	10/24/2019
METROLINK	10/21/2019
METROPCS CALIFORNIA, LLC	10/22/2019
MISSION SPRINGS WATER DISTRICT	10/22/2019
MOBILITIE LLC	10/21/2019
MORONGO BAND MISSION INDIANS	10/21/2019
NEXTEL COMMUNICATIONS	10/22/2019
NEXTEL COMMUNICATIONS, INC	10/21/2019
NUVIEW UNION SCHOOL DISTRICT	10/21/2019
OAK GROVE INSTITUTE	10/21/2019
ORANGE COUNTY TRANSPORTATION	10/23/2019
ORO GRANDE SCHOOL DISTRICT	10/22/2019
PACIFIC BELL CORP	10/24/2019
PALM GROVE HEALTHCARE	10/22/2019
PALM SPRINGS UNIFIED SCHL DIST	10/22/2019
PARKER, FRED	10/24/2019
PEDLEY COMMUTER RAIL	10/24/2019
PERRIS ELEMENTARY SCHOOL DIST	10/21/2019
PERRIS, CITY OF	10/21/2019
R CARRILLO COM ASSN	10/24/2019
R.C.T.C.	10/22/2019
RIVERSIDE COMMUNITY COLLEGE	10/22/2019
RIVERSIDE COUNTY FACILITIES MG	10/21/2019
RIVERSIDE COUNTY FIRE DEPT	10/21/2019
RIVERSIDE COUNTY OFC EDUCATION	10/21/2019
RIVERSIDE COUNTY TRANS	10/21/2019
RIVERSIDE TELEPORT CORPORATION	10/21/2019
RIVERSIDE, COUNTY OF	10/21/2019
RIVERSIDE, EDA COUNTY OF	10/21/2019
ROMOLAND SCHOOL DISTRICT	10/22/2019
RSDE CO FIRE PROTECTION	10/21/2019

SAN GORGONIO GIRL SCOUTS SAN JACINTO UNIFIED SCH DIST SAN JACINTO, CITY OF SANTA ANA WATERSHED PROJECT SCOTT, JOSEPH R SHARONDALE MESA OWNERS ASSOC SOBOBA INDIAN RESERVATION 10/21/2019 10/23/2019 10/23/2019
SAN JACINTO, CITY OF 10/21/2019 SANTA ANA WATERSHED PROJECT 10/23/2019 SCOTT, JOSEPH R 10/25/2019 SHARONDALE MESA OWNERS ASSOC 10/23/2019
SANTA ANA WATERSHED PROJECT 10/23/2019 SCOTT, JOSEPH R 10/25/2019 SHARONDALE MESA OWNERS ASSOC 10/23/2019
SCOTT, JOSEPH R 10/25/2019 SHARONDALE MESA OWNERS ASSOC 10/23/2019
SHARONDALE MESA OWNERS ASSOC 10/23/2019
SOBOBA INDIAN RESERVATION 10/21/2019
20/21/2013
SOUTH WEST PUMP& DRILLING INC 10/22/2019
SOUTHERN PACIFIC CO 10/21/2019
SPRING AMBULANCE 10/22/2019
SPRINT NEXTEL 10/24/2019
SPRINT NEXTEL CORPORATION 10/21/2019
SPRINT TELEPHONY PCS L.P 10/23/2019
SPRINT UNITED MANAGEMENT CO 10/21/2019
ST JAMES CATHOLIC CHURCH 10/21/2019
ST JAMES SCHOOL 10/21/2019
ST JUDE SCHOOL 10/21/2019
SUNE DB APNL, LLC 10/21/2019
SYMONS EMERGENCY SPECIALTIES 10/22/2019
T A RIVARD INC 10/24/2019
T MOBILE USA 10/21/2019
T MOBILE WEST, LLC 10/21/2019
TAYLOR, THOMAS L 10/24/2019
TBU INC 10/23/2019
TELAR CORP. 10/22/2019
TEMECULA VALLEY UNIF SCH DIST 10/24/2019
THE LIONS CLUB 10/24/2019
UNION PACIFIC RAILROAD CO 10/21/2019
UNIVERSITY CALIF RIVERSIDE 10/22/2019
VAL VERDE UNIFIED SCHOOL DIST 10/21/2019
VERIZON 10/21/2019
VERIZON WIRELESS 10/21/2019
VYVX, INC 10/21/2019
WESTCHEM INC 10/23/2019
WHITEWATER MAINTENANCE CORP 10/24/2019
WILMON CORPORATION 10/24/2019
WINDPOWER PARTNERS 1993 10/22/2019
YUCAIPA VALLEY WATER DISTRICT 10/25/2019
SAN BERNARDINO COUNTY (Tier 2/Tier 3)
SAN BERNARDINO COUNTY OEM 10/21/2019
1ST STEP INDEPENDENT LIVING 10/23/2019
ALTA LOMA SCHOOL DISTRICT 10/24/2019
ALTA VISTA PUBLIC CHARTER 10/23/2019

AMATURO GP LTD, THE	10/21/2019
AMERICAN LEGION POST 421	10/24/2019
AMERICAN LEGION POST 426	10/21/2019
AMERICAN LEGION POST 777	10/21/2019
AMERICAN LEGION SAN BERNARDINO	10/21/2019
AMERICAN TOWER CORPORATION	10/21/2019
ARROW BEAR PK CO WATER DIST	10/24/2019
ARROWHEAD CONVALESCENT HOME	10/21/2019
ASA CHARTER SCHOOL	10/21/2019
ASSUMPTION CATHOLIC	10/21/2019
ASTOLFO, MICHAEL	10/24/2019
AT&T	10/23/2019
AT&T CORPORATION	10/21/2019
AT&T MOBILITY	10/24/2019
AT&T WIRELESS SERVICES	10/21/2019
AVENUE H, LLC	10/21/2019
B.P.O.E. 896	10/21/2019
BERLINGTON NORTHERN	10/24/2019
BIG BEAR WATER WASTE AGENCY	10/23/2019
BNSF RAILWAY CO	10/21/2019
BOYS & GIRLS CLUB OF YUCCA VLY	10/24/2019
BRASWELL ENTERPRISES INC	10/23/2019
BURLINGTON NORTHERN SANTA FE	10/21/2019
CAL PACIFIC TOWERS LLC	10/21/2019
CAL STATE UNIV SAN BERNARDINO	10/21/2019
CALIMESA OPERATIONS, LLC	10/21/2019
CENTER FOR YOUTH & COMMNTY DEV	10/21/2019
CHINO HILLS, CITY OF	10/24/2019
CHINO VALLEY IND FIRE DEPT	10/24/2019
CHINO VALLEY USD	10/24/2019
CINGULAR WIRELESS	10/21/2019
CINGULAR WIRELESS, LLC	10/21/2019
CLEAR WIRE COMMUNICATIONS LLC	10/21/2019
COMM HOSP SAN BERNARDINO	10/21/2019
COMMUNICATIONS RELAY, LLC	10/24/2019
COX CALIFORNIA PCS	10/21/2019
CRESTLINE LAKE ARROWHEAD WATER	10/21/2019
CRESTLINE SANITATION DISTRICT	10/21/2019
CROWN CASTLE	10/21/2019
CROWN CASTLE INTERNATIONAL	10/21/2019
DAVITA, INC	10/24/2019
DVA RENAL HEALTH CARE	10/24/2019
EAST VALLEY WATER DISTRICT	10/22/2019

NEW HORIZON CARE	10/22/2019
NEXTEL COMMUNICATIONS	10/24/2019
NEXTEL COMMUNICATIONS, INC	10/21/2019
ORANGE, COUNTY OF	10/24/2019
OUR LADY OF DESERT SCHOOL	10/24/2019
PACIFIC BELL CORP	10/21/2019
PETRONE, DONALD L	10/24/2019
PIPE JACKING UNLIMITED	10/21/2019
PORTUGUESE AMER CLB	10/24/2019
REDLANDS UNIFIED SCHOOL DIST	10/24/2019
REDLANDS, CITY OF	10/24/2019
REGENTS OF THE UCLA	10/24/2019
REMOTE COMMUNICATION SYST INC	10/24/2019
RIALTO UNIFIED SCHOOL DISTRICT	10/21/2019
RIM OF THE WORLD UNIF SCH DIST	10/21/2019
RUNNING SPRINGS WATER DISTRICT	10/24/2019
S BDNA YORK RT BLDG	10/21/2019
SAN BERNARDINO CITY UNIF SCH	10/21/2019
SAN BERNARDINO COUNTY FIRE	10/21/2019
SAN BERNARDINO MTNS COMM HOSP	10/24/2019
SAN BERNARDINO WOMENS CLUB	10/21/2019
SAN BERNARDINO, CITY OF	10/21/2019
SAN BERNARDINO, COUNTY OF	10/21/2019
SAN GORGONIO GIRL SCOUTS	10/21/2019
SAN MANUEL BAND OF INDIANS	10/23/2019
SAN RIVER RADIO	10/24/2019
SIERRA CLUB	10/23/2019
SNOWLINE JOINT UNIFIED SCH DIS	10/24/2019
SOUTHERN PACIFIC CO	10/24/2019
SPECTRASITE COMMUNICATION INC.	10/21/2019
SPRINT NEXTEL	10/23/2019
SPRINT NEXTEL CORPORATION	10/21/2019
SPRINT TELEPHONY PCS L.P	10/21/2019
SPRINT UNITED MANAGEMENT CO	10/21/2019
ST ANTHONYS SCHOOL	10/21/2019
T MOBILE USA	10/21/2019
T MOBILE WEST, LLC	10/21/2019
TOUCHTEL CORP	10/21/2019
UNION PACIFIC RAILROAD CO	10/25/2019
V F W POST 5551	10/23/2019
VERIZON	10/21/2019
VERIZON WIRELESS	10/21/2019
VTRN OF FOREIGN WAR	10/21/2019

WAGON TRAIN ROAD LLC	10/21/2019
	10/21/2013
YOUNG MENS CHRISTIAN CENTINELA	10/23/2019
YUC VLY POST 7347	10/22/2019
YUCAIPA ELKS 2389	10/24/2019
YUCAIPA JOINT UNIFIED SCH DIST	10/21/2019
YUCAIPA WOMANS CLUB	10/21/2019
YUCAIPA, CITY OF	10/21/2019
YUCCA VALLEY ELKS 2314	10/24/2019
SANTA BARBARA COUNTY (Tier 2/Tier 3)	
SANTA BARBARA COUNTY OEM	10/23/2019
AT&T CORPORATION	10/23/2019
FRONTIER COMMUNICATIONS CORP	10/23/2019
GTE MOBILENET INCORPORATED	10/23/2019
MCI GROUP	10/23/2019
SANTA BARBARA, COUNTY OF	10/23/2019
SOUTHERN PACIFIC CO	· · ·
	· · ·
	, ,
	10/23/2019
BOY SCOUTS OF AMERICA	· · ·
FRONTIER COMMUNICATIONS CORP	10/24/2019
VENTURA COUNTY (Tier 2/Tier 3)	
VENTURA COUNTY OEM	10/21/2019
A-1 HOME HEALTH SERVICES INC.	10/22/2019
AAA HOME HEALTH CARE INC	10/23/2019
ADEGOKE, CECILIA A	10/23/2019
AIR TOUCH CELLULAR	10/23/2019
AMERICAN LEGION	10/22/2019
AMERICAN MEDICAL RESPONSE	10/22/2019
AMERICAN TOWER CORPORATION	10/21/2019
ANSPAUGH, BRUCE	10/21/2019
ASSOCIATION FOR COMMTY EDUC IN	10/22/2019
ASSUMPTION CHURCH	10/23/2019
AT & T LIGHTSPEED	
	· · ·
AT&T CORPORATION	· · ·
AT&T MOBILITY	····
AT&T WIRELESS SERVICES	10/21/2019
ATT MOBILITY	· · ·
BAKER PETROLITE CORPORATION	
BBH8 INC	· · ·
MCI GROUP SANTA BARBARA, COUNTY OF SOUTHERN PACIFIC CO SPRINT NEXTEL CORPORATION TULARE COUNTY (Tier 2/Tier 3) TULARE COUNTY OEM BOY SCOUTS OF AMERICA FRONTIER COMMUNICATIONS CORP VENTURA COUNTY (Tier 2/Tier 3) VENTURA COUNTY OEM A-1 HOME HEALTH SERVICES INC. AAA HOME HEALTH CARE INC ADEGOKE, CECILIA A AIR TOUCH CELLULAR AMERICAN LEGION AMERICAN MEDICAL RESPONSE AMERICAN TOWER CORPORATION ANSPAUGH, BRUCE ASSOCIATION FOR COMMTY EDUC IN ASSUMPTION CHURCH AT & T LIGHTSPEED AT&T AT&T CORPORATION AT&T MOBILITY AT&T WIRELESS SERVICES ATT MOBILITY AVETISYAN, ANGELINA BAKER PETROLITE CORPORATION	10/23/2019 10/23/2019 10/23/2019 10/23/2019 10/23/2019 10/24/2019 10/24/2019 10/22/2019 10/23/2019 10/23/2019 10/23/2019 10/22/2019 10/22/2019 10/22/2019 10/21/2019 10/23/2019 10/21/2019 10/23/2019 10/23/2019 10/23/2019 10/23/2019 10/23/2019 10/23/2019 10/23/2019 10/21/2019 10/21/2019 10/21/2019

BOYS & GIRLS CLUB OF SIMI VLY	10/23/2019
BOYS & GIRLS CLUB OF VENTURA	10/23/2019
BPOE LODGE 2492	10/22/2019
BRIGGS ELEMENTARY SCH DIST	10/21/2019
BUENA VENTURA CLUB	10/23/2019
CABRERA, BENJAMIN	10/23/2019
CALIFORNIA VIRTUAL ACADEMYS	10/22/2019
CALLEGUAS MUNICIPAL WATER DIST	10/23/2019
CAMROSA WATER DISTRICT	10/24/2019
CAPS TV	10/23/2019
CARE FIRST HOME HEALTH CARE IN	10/23/2019
CERTIFIED HOME HEALTHCARE INC	10/23/2019
CHILTON, SHELLEY	10/24/2019
CINGULAR WIRELESS	10/21/2019
CINGULAR WIRELESS, LLC	10/22/2019
CITY OF DREAMS HOME HEALTHCARE	10/23/2019
COMFORT CARE HOSPICE PROVIDERS	10/23/2019
COMMUNITY MEMORIAL HOSPITAL	10/23/2019
COMSAT INC	10/21/2019
COUNTY OF VENTURA	10/22/2019
COX CALIFORNIA PCS	10/21/2019
CUMULUS RADIO CORPORATION	10/23/2019
DAVITA, INC	10/21/2019
EDUCATION MANAGEMENT SYSTEMS	10/23/2019
ELLIOTT, RODNEY L	10/21/2019
ENTRAVISION COMMUNICATIONS CRP	10/23/2019
FAITHFUL HOSPICE CARE INC	10/23/2019
FILL/PIRU MEM DIST	10/21/2019
FILLMORE COUNTRY CLUB LLC	10/21/2019
FILLMORE LIONS CLUB	10/21/2019
FILLMORE SEARCH AND RESCUE	10/21/2019
FILLMORE UNIFIED SCHOOL DIST	10/21/2019
FILLMORE, CITY OF	10/21/2019
FREE SPIRIT HOSPICE, INC	10/23/2019
FRESENIUS USA INCORPORATED	10/23/2019
FRICKE, MICHAEL B	10/23/2019
FRONTIER COMMUNICATIONS CORP	10/21/2019
GLOBAL SIGNAL INC	10/23/2019
GOFF, WAYNE	10/23/2019
GOLD COAST BROADCASTING	10/21/2019
GRACE BRETHREN JR HIGH SCHOOL	10/23/2019
GREENFIELD CARECENTER OF FILMO	10/21/2019
GUMBA, ROMEO	10/23/2019

H & A HOSPICE INC 10/23/20	19
HANSEN WELL SERVICE 10/22/20	19
HAPPY VALLEY FOUNDATION 10/22/20	19
HOLY CROSS SCHOOL 10/23/20	19
HORIZON HEALTH CARE SYSTEMS 10/23/20	19
I O O F HALL 10/23/20	19
INTELSAT CORPORATION 10/21/20	19
IV TECH CHARTER SCHOOL 10/21/20	19
JC HEALTHCARE SRVCS INC 10/23/20	19
KNIGHTS OF COLUMBUS CA STATE 10/23/20	19
LAYNE CHRISTENSEN COMPANY 10/21/20	19
LAZER BROADCASTING 10/21/20	19
LIBERTY MOBILE WIRELESS LLC 10/23/20	19
LINDEEN, GORDON 10/23/20	19
LOTUS OXNARD CORPORATION 10/23/20	19
LOYAL ORDER MOOSE 10/23/20	19
LOYAL ORDER OF MOOSE 10/24/20	19
MAGNIFICENT HEALTH CARE SYSTEM 10/23/20	19
MESA UNION ELEM SCH DIST 10/21/20	19
METROLINK 10/21/20	19
MONICA ROS SCHOOL 10/22/20	19
MOORPARK ARTS FOUNDATION 10/21/20	19
MOORPARK UNIFIED SCHOOL DIST 10/21/20	19
MOORPARK, CITY OF 10/21/20	19
MOTHER OF DIVINE GRACE, INC 10/22/20	19
MUPU ELEMENTARY SCH DIST 10/21/20	19
MV TRANSPORTATION 10/21/20	19
N G C GROUP 10/23/20	19
NEXTEL COMMUNICATIONS, INC 10/21/20	19
NISC/NEXTEL 10/21/20	19
OCEAN VIEW ELEM SCHOOL DIST 10/24/20	19
OJAI AMBULANCE 10/23/20	19
OJAI VALLEY SANITATION DIST 10/23/20	19
OJAI VALLEY SCHOOL 10/22/20	19
OJAI WOMENS CLUB 10/22/20	19
OJAI, CITY OF 10/22/20	19
PACIFIC BELL CORP 10/23/20	19
PACIFIC TELEPHONE LLC 10/22/20	19
PINECREST SCHOOLS 10/23/20	19
PIRU PETRO CLUB 10/21/20	19
PLEASANT VALLEY SCHOOL DIST 10/23/20	19
PREMIERE CARE SIMI 10/23/20	19
PRUNER HEALTH SERVICES 10/23/20	19

PURVES, JAMES 10/21/20)19
QWEST COMMUNICATIONS CORP 10/21/20)19
REMOTE COMMUNICATION SYST INC 10/21/20)19
SALEM MEDIA GROUP, INC. 10/23/20)19
SAN BUENAVENTURA MASONIC CTR 10/23/20)19
SANTA CLARA ELEM SCH DIST 10/21/20)19
SANTA CLARA WASTE WATER 10/21/20)19
SANTA PAULA HOSPITAL 10/21/20)19
SANTA PAULA LODGE F/AM 10/24/20)19
SANTA PAULA POST ACUTE LLC 10/23/20)19
SANTA PAULA UNIFIED SCH DIST 10/21/20)19
SANTA PAULA, CITY OF 10/21/20)19
SE VENTURA CO YMCA 10/23/20)19
SEASONS SIMI VALLEY AR, LP 10/23/20)19
SENIOR JOY INC. 10/21/20)19
SERENITY HOSPICE CARE INC 10/23/20)19
SIMI DIALYSIS CENTER LLC 10/23/20)19
SIMI HILLS SUBTENANT LP 10/23/20)19
SIMI PLAZA HOME CARE INC 10/23/20)19
SIMI VALLEY COLUMBIAN CLUB 10/23/20)19
SIMI VALLEY HOSPITAL 10/22/20)19
SIMI VALLEY MASONIC TEMPLE 10/23/20)19
SIMI VALLEY UNIFIED SCHOOL DIS 10/22/20)19
SIMI VALLEY, CITY OF 10/21/20)19
SOMARATNE, ANUSHA 10/23/20)19
SOUTHERN CALIFORNIA REGIONAL 10/22/20)19
SOUTHERN PACIFIC CO 10/23/20)19
SPLA LODGE 291 F/AM 10/24/20)19
SPRINT CORPORATE 10/23/20)19
SPRINT NEXTEL CORPORATION 10/21/20)19
SPRINT PCS ASSETS 10/23/20)19
SPRINT TELEPHONY PCS L.P 10/21/20)19
SPRINT UNITED MANAGEMENT CO 10/23/20)19
ST BONAVENTURE 10/23/20)19
ST JOSEPHS CONVALESCENT HOSPTL 10/22/20)19
ST ROSE OF LIMA 10/23/20)19
ST SEBASTIAN SCHOOL 10/24/20)19
STRATEGIC COMMUNICATIONS GROUP 10/23/20)19
SUMMIT HOME HEALTH, INC 10/23/20)19
SUNRISE AT WOODRANCH 10/23/20)19
SV POLICE OFCR ASSN 10/23/20)19
SWEENEY, DEBBIE 10/23/20)19
T MOBILE USA 10/21/20)19

T MOBILE WEST	10/22/2019
T MOBILE WEST, LLC	10/21/2019
TEXACO EXPLORATION AND PROD	10/23/2019
THACHER SCHOOL	10/22/2019
THOMAS AQUINAS COLLEGE	10/21/2019
THOUSAND OAKS, CITY OF	10/24/2019
UC REGENTS	10/23/2019
UNION PACIFIC RAILROAD CO	10/23/2019
UNITED CHEMICAL	10/21/2019
UNITED HEARTS HOSPICE HEALTH	10/23/2019
UNIV OF SOUTHERN CALIFORNIA	10/22/2019
UNIVERSAL PREV HOMEHEALTH CARE	10/23/2019
USA AG SUPPLY INC	10/21/2019
VFW	10/22/2019
VENTURA COUNTY ARTS COUNCIL	10/23/2019
VENTURA COUNTY BOY SCOUTS OF A	10/23/2019
VENTURA COUNTY COMM COLL DIST	10/21/2019
VENTURA ODDFELLOWS, THE	10/23/2019
VENTURA POST ACUTE LLC	10/23/2019
VENTURA REGIONAL SANITATION DT	10/21/2019
VENTURA UNIFIED SCHOOL DIST	10/23/2019
VENTURA, CITY OF	10/23/2019
VENTURA, COUNTY OF	10/21/2019
VEOLIA NORTH AMERICA SERV INC	10/21/2019
VERIZON WIRELESS	10/21/2019
VET MEMORIAL BLDG	10/21/2019
VETERNS OF FORIGN01	10/23/2019
VISTA REAL CHARTER HS	10/23/2019
WESTLAKE HOSPICE CARE INC	10/23/2019
WOOD-CLAEYSSENS FOUNDATION	10/24/2019
WOULD	10/23/2019

Appendix E De-Energization Information

Circuit	Isolation Device	Customers on Circuit	Date / Time De-Energized	Date/Time Re-energized All Load	Residential Unassigned	Essential	Major	Medical Baseline	Critical Care
McKevett 4kV	CB	289	10/23/19 23:47	10/24/19 14:47	282	0	4	1	2
Castro 16kV	CB	2380	10/23/19 23:47	10/25/19 12:18	2305	5	49	20	4
Gnatcatcher 12kV	CB	1447	10/24/19 2:41	10/24/19 22:36	1345	0	46	47	10
Tanager 12kV	CB	1538	10/24/19 2:41	10/25/19 1:02	1473	0	10	46	13
Condor 12kV	CB	1464	10/24/19 2:41	10/25/19 13:35	1374	0	48	34	8
Mettler 12kV	CB	514	10/24/19 2:42	10/24/19 22:36	487	0	9	15	3
Cuddeback 12kV	СВ	323	10/24/19 2:43	10/24/19 22:06	315	0	6	3	1
Huckleberry 12kV	CB	172	10/24/19 3:45	10/25/19 13:07	158	2	8	4	0
Tahquitz 12kV	CB	133	10/24/19 3:45	10/25/19 14:51	121	0	9	2	1
Mora 12kV	СВ	2459	10/24/19 3:49	10/25/19 14:13	2342	1	67	45	5
Taiwan 12kV	RAR0950	71	10/24/19 4:04	10/25/19 11:52					
Casmalia 12kV	CB	2021	10/24/19 4:04	10/25/19 14:41	1847	0	127	42	7
Amethyst 12kV	СВ	1528	10/24/19 4:47	10/25/19 12:49	1444	0	24	51	9
Acosta 12kV	СВ	1242	10/24/19 4:48	10/25/19 14:28	1139	1	63	36	4
Club Oaks 33kV	RAR0686	2	10/24/19 5:33	10/25/19 17:01	0	0	2	0	0
Sutt 12kV	RAR0825	27	10/24/19 5:35	10/25/19 17:20	19	0	8	0	0
Echo 12kV	RAR0826	87	10/24/19 5:38	10/25/19 14:58	82	0	2	2	1
Anton	CB RAR0217 RAR0621	285	10/24/19 6:08	10/25/19 15:41	237	o	47	1	1
Estaban 16kV	RAR0569 RAR7446	356	10/24/19 7:17	10/25/19 13:40	310	0	44	2	0
Trumpet 16kV	PS0167	272	10/24/2019 7:51	10/24/19 10:10	10	0	2	0	0
Petit 16kV	RAR0250	22	10/24/19 8:12	10/25/19 12:29	8	0	14	0	0
Rainbow 16kV	RAR1941	19	10/24/19 8:14	10/25/19 10:18	17	0	2	0	0
Loucks 12kV	CB	56	10/24/2019 8:51	10/25/19 20:49	56	0	0	0	0
Davenport 16kV	CB	1459	10/24/19 8:51	10/28/19 19:02	1386	1	37	23	13
Arlene 16kV	CB	1561	10/24/2019 8:59	10/27/19 15:48	1484	0	35	36	6
Shovel 12kV	RAR0419	413	10/24/2019 9:07	10/27/19 10:53	394	0	9	8	2
Maciel 12kV	RAR6072	14	10/24/2019 9:27	10/25/19 6:38	10	0	4	0	0
Energy 16kV	СВ	1807	10/24/2019 9:41	10/25/19 17:05	1702	4	83	16	5
CalState 12kV	RAR0868	10	10/24/2019 9:48	10/25/19 18:41	6	0	4	0	0
Python 16kV	CB	1423	10/24/2019 10:35	10/25/19 13:31	1342	3	45	28	7
Guitar 16kV	RAR0402	43	10/24/2019 10:36	10/25/19 16:48	9	0	29	0	0
Bouquet 16kV	CB	734	10/24/2019 10:46	10/26/19 14:56	681	7	24	20	2
Sand Canyon 16kV	CB	2205	10/24/2019 11:12	10/28/19 17:56	2071	2	73	52	8
Lopez 16kV	RAR3825	147	10/24/2019 11:22	10/25/19 17:28	129	1	16	1	0
Stubby 33kV	RAR0670	183	10/24/2019 11:23	10/24/19 11:17	0	0	0	0	0
Gunsite 2.4kV	RAR0670	5	10/24/2019 11:23	10/24/19 13:10	2	0	3	0	0
Pheasant 12kV	RAR0670	175	10/24/2019 11:23	10/24/19 13:10	168	0	3	2	2
Balcom 16kV	CB	1538	10/24/2019 11:33	10/25/19 11:52	1476	1	45	12	2
Steel 12kV	RAR1637	34	10/24/2019 11:43	10/25/19 9:27	11	1	22	0	0
Zone 16kV	СВ	1231	10/24/2019 11:47	10/25/19 1:27	1149	0	56	23	3
Tuba 16kV	RAR0225	25	10/24/2019 13:07	10/25/19 3:25	2	2	21	0	0
Dartmouth 12kV	СВ	1335	10/24/2019 17:04	10/25/19 11:35	1221	0	62	40	12
Red Box 4KV	RAR9578	29	10/24/2019 21:10	10/25/19 13:50	21	1	7	0	0
De Mille 4kV	RAR3825	249	10/25/2019 17:28	10/25/19 17:28	242	0	3	3	1
Shovel 12kV	PS0621	9	10/26/2019 16:54	10/27/19 10:53	2	0	7	0	0
Kimberly 2.4kV	CB	50	10/24/2019 05:33	10/25/19 17:01	44	0	6	0	0

Officer Verification

I am an officer of the applicant corporation herein and am authorized to make this verification on its behalf. I am informed and believe that the matters stated in the foregoing document are true.

I declare under penalty of perjury that the foregoing is true and correct.

Executed this 7th day of November, 2019 at Irwindale, California.

Phil Herrington

Senior Vice President,

Transmission& Distribution



■ Print

MEETING DATE November 19, 2019

Departments: Public Works

TIME REQUIRED 5 minutes PERSONS Tony Dublino, Director of Public APPEARING Works

SUBJECT Civic Center Update APPEARING BEFORE THE

BOARD

AGENDA DESCRIPTION:

(A brief general description of what the Board will hear, discuss, consider, or act upon)

Monthly update on the progress of the Mono County Civic Center at 96 Thompson Way in Mammoth Lakes

DLI	ותאראי	мь	NDED	$\Lambda \Gamma$	ICANI:
-			1	$\neg \cup I$	IVIV.

None, informational only.

FISCAL IMPACT:

None, informational only.

CONTACT NAME: Tony Dublino

PHONE/EMAIL: 760.932.5459 / tdublino@mono.ca.gov

SEND COPIES TO:

MINUTE ORDER REQUESTED:

TYES VO

ATTACHMENTS:

Click to download

History

Time Who Approval

11/13/2019 5:05 PM County Administrative Office Yes
11/13/2019 7:14 PM County Counsel Yes
11/13/2019 5:33 PM Finance Yes



MONO COUNTY DEPARTMENT OF PUBLIC WORKS

Post Office Box 457 • 74 North School Street • Bridgeport, California 93517 760.932.5440 • Fax 760.932.5441 • monopw@mono.ca.gov • www.monocounty.ca.gov

Date: November 19, 2019

To: Honorable Chair and Members of the Board of Supervisors

From: Tony Dublino, Director of Public Works

Subject: Mono County Civic Center – Monthly Update

The following information is intended to inform the Board and the public about the current status of the Civic Center project.

Current Status

Permit Submittals and Issuance

All packages (3 of 3) of plans have been submitted and approved at this time. The County continues to receive and review/approve Architects Supplement Instructions (ASI's) that provide clarifications to various elements of the project.

Construction

Exterior

As of Thursday 11/14, the roof underlayment is in place and the windows are temporarily 'dried in.' Sealants have been placed between wall panels and touch-up concrete work is nearly complete. The standing seam metal roofing is scheduled for delivery and installation the first week of December, and the window and doors are scheduled for delivery and installation the last week of November.

Interior

On the interior of the building, the entire first floor has been framed, with all mechanical, electrical and plumbing systems roughed in. The second floor has mechanical, electrical and plumbing work underway along with framing, which is approximately half complete. Following framing, drywall work will begin in the first week of December, followed by insulation and acoustic ceiling.

Site

Final grading on the site is complete, with the concrete curb and gutter, ADA parking areas, and perimeter walkways all in place. Because of the favorable weather conditions, the 'first lift' of asphalt paving is scheduled to be completed occur on Monday and Tuesday of this week. This will provide functional access and parking to accommodate construction activities through the winter, with a fresh 'second lift' occurring in the spring of 2020.

Interagency Coordination

Nothing to report at this time.

Design

The County has requested pricing on the addition of a small number of walls throughout the first floor, to create an enclosed office for the CAO, as well as to create a buffer between incompatible uses in the open office areas.

The County has also inquired about costs related to the 'framing out' of the second floor where the current design has an open, vaulted ceiling from the first floor. This effort would create an additional 800 square feet of usable space within the building. Once an estimate has been received, staff will bring this consideration to the Board for consideration and approval.

Budget and Estimate

No updates since the last report.

Value Engineering

There have been no value engineering concepts proposed or adopted since the last meeting.

Move—Transition Team

Staff has coordinated the first of several meetings of the Civic Center Transition Team, which will be preparing the Departments for the relocation to the new space. At this time, tasks are focused on the creation of an accurate inventory of all furnishings that will have to be moved, in order to inform bids/estimates from interested moving companies. Future tasks include the identification of surplus furniture that may be available for other Departments or for public auction, to the creation of new business cards and letterheads with the new address.

Schedule

No changes to the schedule since the last update - the schedule is now 3 weeks behind the initial schedule, with substantial completion in March of 2020, with occupancy as soon as building commissioning can be completed.

If you have any questions regarding this item, please contact Tony Dublino at tdublino@mono.ca.gov (760) 932-5459.

Respectfully submitted,

Tony Dublino / Director of Public Works



Print

MEETING DATE November 19, 2019

Departments: Public Works - Solid Waste

TIME REQUIRED 20 minutes PERSONS Justin Nalder

SUBJECT Solid Waste Update APPEARING BEFORE THE

BOARD

AGENDA DESCRIPTION:

(A brief general description of what the Board will hear, discuss, consider, or act upon)

Update and discussion on recommendations from the 2019 Grand Jury Report relating to future solid waste services.

RECOMMENDED ACTION:

Receive information and provide staff with direction as needed.

FISCAL IMPACT:

None - informational only

CONTACT NAME: Justin Nalder

PHONE/EMAIL: 760-932-5453 / jnalder@mono.ca.gov

SEND COPIES TO:

MINUTE ORDER REQUESTED:

TYES VO

ATTACHMENTS:

Click to download

Staff Report

History

TimeWhoApproval11/13/2019 3:23 PMCounty Administrative OfficeYes

11/13/2019 4:48 PM County Counsel Yes 11/13/2019 5:41 PM Finance Yes



MONO COUNTY DEPARTMENT OF PUBLIC WORKS SOLID WASTE DIVISION

Post Office Box 457 • 74 North School Street • Bridgeport, California 93517 760.932.5440 • Fax 760.932.5441 • monopw@mono.ca.gov • www.monocounty.ca.gov

Date: November 19, 2019

To: Honorable Board of Supervisors

From: Justin Nalder, Solid Waste Superintendent / Environmental Manager

Subject: Solid Waste Update

Recommended Action: Receive information for discussion and provide staff direction as

needed.

Fiscal Impact: None, informational only.

Background:

On September 17, 2019 the Board approved a response to the Mono County Grand Jury 2018-2019 Final Report. The Grand Jury's Recommendation #2 was for the County to:

- 1. Partner with the Town
- 2. Use the Pumice Valley Landfill site
- 3. Improve the site to locate a biomass reactor.

In the Board's response, it was explained that each recommendation required additional analysis, and committed to prepare the items for discussion by December 2, 2019. Today's item is intended to meet that commitment.

From the Board response:

1. The scope and parameters of the analysis of a long-term partnership with the Town relating to Solid Waste must include (at least) the analysis of the logistics and economic impacts of transporting waste from the Town to Pumice Valley by both franchise haulers as well as self-haulers, and whether such a proposal meets the interest of the Town government, its citizens, and its waste hauler.

Discussion:

County and Town staff have been actively and cooperatively participating on the Solid Waste Task Force providing information and advice on future solid waste operations. Both parties are in discussions on jointly producing educational outreach material. Additionally, County staff has approved the Town's request to conduct a feasibility study of siting a biomass reactor at the Pumice Valley Landfill in addition to analyzing the associated economics of such an endeavor, including transportation of waste materials from the Town to Pumice Valley Landfill. Results of this study should provide sufficient information to determine if a long-term partnership is in the best interest of the Town government, its citizens and its waste hauler.

From the Board response:

2. The scope and parameters of the analysis of using the Pumice Valley site for such programs must include (at least) the potential environmental impacts of increasing volume and other programs, and the political and economic considerations of utilizing the site for these purposes against other available options.

Discussion:

The Town is currently contracted with Environmental Diversion Solutions of Lake Forest, CA to conduct feasibility of a biomass reactor. Critical elements are siting, resource availability, hauling logistics, marketable material production and infrastructure financing. Pumice Valley has been identified as a primary option for location of a biomass reactor. The footprint of the site has enough available space that such an operation could be co-located along with County infrastructure without interrupting typical landfill operations. The feasibility study will identify incoming waste streams suitable as feedstock which could be diverted from the County operation. Potential benefits of heat and electricity output will also be analyzed. Multiple site visits to Pumice Valley have already been conducted with cooperating parties including the Town Manager- Dan Holler, Vice President of Environmental Diversion Solutions- Jim McCarthy, General Manager of Mammoth Disposal- Roger Brown, District Manager of Waste Connections - Susan VanDelinder and Project Engineer for Geologic Associates - Caleb Miller.

As stated in the staff report provided to the Board on May 7, 2019, several future solid waste services have been identified and recommended to be conducted at the Pumice Valley Landfill. These operations include handling regional volumes of industrial materials destined either for landfill or for diversion. Mono County has contracted with Geologic Associates for conceptual facility design, siting and cost estimates for infrastructure needed to run future operations. Cost estimates produced will allow for consideration of economic impacts on increasing scope and volume of these programs.

The social and political feasibility of primary solid waste operations being moved to Pumice Valley Landfill continues to be developed as presentations occur at community meetings throughout Mono County. Further research will be needed to appropriately analyze potential environmental impacts should the economic data warrant the pursuit of identified operations at Pumice Valley.

From the Board Response:

3. The scope and analysis of improving the site to locate a 'biomass reactor' must include (at least) the consideration of the environmental impacts of such infrastructure, whether the 'transformation' of material will actually count as diversion in future years, the cost and availability of delivering the output of a biomass reactor to market, and the economic considerations as compared to other available options.

Discussion:

The potential for a definite long-term agreement between the Town and the County as it relates to siting and operating a biomass reactor at the Pumice Valley Landfill site has yet to be determined. Considerations are being given to utilizing the same consultants to streamline

future design / review work while avoiding a duplication of efforts. Environmental impacts of locating a biomass reactor at the Pumice Valley Landfill will be identified through Town's feasibility study should the Town Council approve use of current grant funds to further pursue the biomass reactor project. Additional environmental remediation design and costs, as they relate to stormwater at the Pumice Valley site, are being completed by way of contract with Geologic Associates.

CalReycle may yet determine new acceptance criteria for diversion credits accepted from transformation and/or biomass conversion processes of material through a biomass reactor (e.g. production of biochar). If the definition excludes credits for planned operations it could hinder the County's ability in reaching diversion goals established.

As provided to the Board on December 5, 2017, in the Recommendation to the Mono County Board of Supervisors for Future Regional Solid Waste Services, operations of other solid waste services are still planned to be solicited through the competitive request for proposal (RFP) process.

If you have any questions regarding this item, please contact me at 932-5453.

Respectfully submitted,

Justin Nalder

Solid Waste Superintendent



■ Print

MEETING DATE November 19, 2019 **Departments: Board of Supervisrs**

TIME REQUIRED 5 minutes **PERSONS Chair Peters**

SUBJECT 2019 / 2020 California State

APPEARING BEFORE THE Association of Counties (CSAC) **BOARD** Nominations

AGENDA DESCRIPTION:

(A brief general description of what the Board will hear, discuss, consider, or act upon)

Nomination of a member and alternate to serve on the California State Association of Counties (CSAC) Board of Directors for 2019/20. Appointment of individuals nominated by the Board is made by the CSAC Executive Committee and appointments are for one year.

RECOMMENDED ACTION:

Appoint Supervisor Peters to serve on the CSAC Board of Directors for the 2019/2020 Association year beginning December 5, 2019; appoint Supervisor Jennifer Kreitz to serve as the alternate.

FISCAL IMPACT:

Fiscal impact limited to cost to attend meetings and conferences, estimated at \$2,700 per Supervisor, which is included in the General Fund budget.

CONTACT NAME: Scheereen Dedman

PHONE/EMAIL: x5538 / sdedman\@mono.ca.gov

SEND COPIES TO:

MINUTE ORDER REQUESTED:

☐ YES
▼ NO

ATTACHMENTS:

Click to download

CSAC Memo

Current CSAC Roster

<u>Selection Form CSAC</u>

Time	Who	Approval
11/13/2019 2:55 PM	County Administrative Office	Yes
11/12/2019 10:00 AM	County Counsel	Yes
11/13/2019 5:37 PM	Finance	Yes



California State Association of Counties 1100 K Street, Suite 101 Sacramento, CA 95814 Phone (916) 327-7500 Facsimile (916) 321-5047

October 17th, 2019

TO: Chairs, Boards of Supervisors

FROM: Graham Knaus, Executive Director

RE: Selection of CSAC Board of Directors Members

Under provisions of the CSAC Constitution, members of the Board of Directors and alternates are nominated by their respective boards of supervisors and appointed by the Executive Committee to a one-year terms of office commencing with the first day of the CSAC annual conference. This year, that will be on Tuesday, December 3rd, 2019. Any member of your Board of Supervisors is eligible for the directorship.

CSAC's Board of Directors holds its first meeting of each year at the association's annual conference. Thus, it is important that your county has its newly appointed board representative at this first meeting. Enclosed is a list of current directors, along with a form for use in notifying us of your Board's nomination.

The new Board of Directors will meet at the annual conference, first by caucus (urban, suburban, and rural) to nominate CSAC officers and Executive Committee members, and again as a full Board to elect the 2020 Executive Committee and to conduct other business. Details of these meetings will be sent to you at a later date. Please note that under the CSAC Constitution, Executive Committee members are elected from the membership of the Board of Directors.

If you have any questions or need further information, please contact Korina Jones of my staff at (916) 327-7500 x508 or by email at kjones@counties.org.

Enclosures

cc: 2019 Board of Directors
Clerks, Board of Supervisors

CALIFORNIA STATE ASSOCIATION OF COUNTIES

Board of Directors 2019

SECTION	President:	Virginia Bass, Humboldt
U=Urban	First Vice President:	Lisa Bartlett, Orange
S=Suburban	Second Vice President:	James Gore, Sonoma
R=Rural	Immediate Past President:	Leticia Perez, Kern

SECTION	COUNTY	DIRECTOR
U	Alameda County	Keith Carson
R	Alpine County	Terry Woodrow
R	Amador County	Richard Forster
S	Butte County	Debra Lucero
R	Calaveras County	Merita Callaway
R	Colusa County	Denise Carter
U	Contra Costa County	John Gioia
R	Del Norte County	Chris Howard
R	El Dorado County	Sue Novasel
U	Fresno County	Buddy Mendes
R	Glenn County	John Viegas
R	Humboldt County	Estelle Fennell
S	Imperial County	Raymond Castillo
R	Inyo County	Jeff Griffiths
S	Kern County	Zack Scrivner
R	Kings County	Craig Pedersen
R	Lake County	Moke Simon
R	Lassen County	Chris Gallagher
U	Los Angeles County	Mark Ridley-Thomas
R	Madera County	Brett Frazier
S	Marin County	Damon Connolly
R	Mariposa County	Miles Menetrey
R	Mendocino County	Carre Brown
S	Merced County	Lee Lor
R	Modoc County	Patricia Cullins
R	Mono County	John Peters
S	Monterey County	Luis Alejo
S	Napa County	Belia Ramos
R	Nevada County	Ed Scofield
U	Orange County	Lisa Bartlett
S	Placer County	Bonnie Gore
R	Plumas County	Lori Simpson
U	Riverside County	Chuck Washington
U	Sacramento County	Susan Peters

R	San Benito County	Jamie De La Cruz
U	San Bernardino County	Janice Rutherford
U	San Diego County	Greg Cox
U	San Francisco City & County	TBA
U	San Joaquin County	Bob Elliott
S	San Luis Obispo County	Bruce Gibson
U	San Mateo County	Carole Groom
S	Santa Barbara County	Das Williams
U	Santa Clara County	Susan Ellenberg
S	Santa Cruz County	Bruce McPherson
S	Shasta County	Leonard Moty
R	Sierra County	Lee Adams
R	Siskiyou County	Ed Valenzuela
S	Solano County	Erin Hannigan
S	Sonoma County	Susan Gorin
S	Stanislaus County	Vito Chiesa
R	Sutter County	Dan Flores
R	Tehama County	Robert Williams
R	Trinity County	Judy Morris
S	Tulare County	Amy Shuklian
R	Tuolumne County	Karl Rodefer
U	Ventura County	Kelly Long
S	Yolo County	Jim Provenza
R	Yuba County	Doug Lofton

ADVISORS

Bruce Goldstein, County Counsels Association, Past President, Sonoma County Birgitta Corsello, California Association of County Executives, President, Solano County



California State Association of Counties 1100 K Street, Suite 101 Sacramento, CA 95814 Phone (916) 327-7500 Facsimile (916) 321-5047

NOMINATION OF CSAC BOARD OF DIRECTORS MEMBER FOR YEAR 2019 – 2020

The Board of Supervisors nominates the following named Supervisor(s) to a position on the CSAC Board of Directors for the 2019 – 2020 Association year beginning Tuesday, December 3rd, 2019.

County Name:	
Director:	
Alternate(s):	
Name of individual com	pleting form:
Does the Board of Direc San Francisco, San Franc	tors member plan to attend the CSAC Annual Conference (Dec. 3 – 6, 2019) in cisco County?
Yes:	No:

PLEASE RETURN BY NOVEMBER 13, 2019 TO:

Korina Jones California State Association of Counties 1100 K Street, Suite 101 Sacramento, CA 95814

Email: kjones@counties.org

Fax: (916) 441-5507



■ Print

MEETING DATE November 19, 2019

Departments: Board of Supervisors

TIME REQUIRED 5 minutes PERSONS Chair Peters

SUBJECT Appointment of 2020 RCRC APPEARING

Delegates

BEFORE THE
BOARD

AGENDA DESCRIPTION:

(A brief general description of what the Board will hear, discuss, consider, or act upon)

Each year the Mono County Board of Supervisors appoints a Delegate and two alternates to serve on the RCRC board. The Delegate and first alternate (for RCRC and Golden State Finance Authority Boards) are Mono County Supervisors; the second alternate (who serves on the RCRC Environmental Services Joint Powers Authority) is typically the Solid Waste Superintendent. RCRC has requested confirmation of delegates/alternates for the 2020 calendar year.

RECOMMENDED ACTION:

Appoint Supervisor Stacy Corless as the 2020 RCRC delegate; appoint Supervisor John Peters as the first alternate; appoint Justin Nalder as the second alternate (to the RCRC ESJPA board in his capacity as Solid Waste Superintendent). These appointments will expire in December 2020.

FISCAL IMPACT: None.
CONTACT NAME: Scheereen Dedman PHONE/EMAIL: x5538 / sdedman@mono.ca.gov
SEND COPIES TO:
MINUTE ORDER REQUESTED: YES NO
ATTACHMENTS: Click to download
Memos and Forms

History

TimeWhoApproval11/13/2019 2:56 PMCounty Administrative OfficeYes

11/12/2019 10:03 AM 11/13/2019 5:36 PM County Counsel Finance

Yes

Yes



RCRC Board of Directors To:

RCRC Board Alternates

RCRC Member County CAO's

RCRC Member County Clerks of the Board

Greg Norton, President & CEO From:

Date: October 21, 2019

Designation of the 2020 RCRC Board of Directors, Delegates and Re:

Alternates - ACTION REQUIRED

As we're approaching the end of another year, this is a reminder that annually the Rural County Representatives of California (RCRC) requires confirmation of each member county's Delegate and Alternate to the RCRC Board of Directors. The first RCRC Board Meeting of 2020 will be held on January 15th in Sacramento. That same evening, RCRC will hold its Annual Installation of Officers and Rural Leadership Awards Reception.

To ensure we have the necessary Delegate and Alternate confirmations, once determined, please utilize the attached designation form to provide your county's election/appointment. Please forward the formal confirmation to RCRC as soon as The confirmation can be sent via e-mail PDF to Maggie Chui at possible. mchui@rcrcnet.org, or mailed to:

Rural County Representatives of California 1215 K Street, Suite 1650 Sacramento, CA 95814

Attn: Maggie Chui

Please do not hesitate to contact me if you have any questions or require additional information. Thank you for your assistance with this information.

Attachment

RCRC Designation Form



<u>Designation of 2020 Delegate and Alternate Supervisors for the</u> <u>Rural County Representatives of California (RCRC) Board of Directors</u>

Date:	
County:	
Delegate:	Supervisor
Alternate:	Supervisor
Authorizatio	n:

RCRC 2020 Meeting Calendar

	C 2020 Meeting Calendar	
January 2020 Wednesday, January 15, 2020 Wednesday, January 15, 2020 Thursday, January 16, 2020	RCRC Board Meeting RCRC Installation Reception CSAC Executive Committee	RCRC Board Room Sacramento Sacramento
February 2020 Wednesday, February 19, 2020 Thursday, February 20, 2020 February 29-March 4, 2020	RCRC Executive Committee CSAC Board Meeting NACo Legislative Conference	RCRC Board Room Sacramento Washington D.C.
March 2020 Wednesday, March 11, 2020 Thursday, March 12, 2020	RCRC Board Meeting ESJPA Board Meeting	RCRC Board Room RCRC Board Room
<u>April 2020</u> Thursday, April 16, 2020 <i>Wednesday, April 22-23, 2020</i>	CSAC Executive Committee RCRC Board Meeting	Sacramento Merced County
May 2020 May 13 -15, 2020 Wednesday, May 20, 2020 May 27 - 28, 2020 Thursday, May 28, 2020	NACo WIR Conference RCRC Executive Committee CSAC Legislative Conference CSAC Board Meeting	Mariposa County Sacramento Sacramento Sacramento
<u>June 2020</u> Wednesday, June 17, 2020 Thursday, June 18, 2020	RCRC Board Meeting ESJPA Board Meeting	RCRC Board Room RCRC Board Room
<u>July 2020</u> Wednesday, July 8, 2020 July 17-20, 2020	RCRC Executive Committee NACo Annual Conference	RCRC Board Room Orange County, Orlando, FL
August 2020 Thursday, August 6, 2020 <i>Wednesday, August 12, 2020</i> Thursday, August 13, 2020	CSAC Executive Committee **RCRC Board Meeting** ESJPA Board Meeting	Sacramento <i>RCRC Board Room</i> RCRC Board Room
September 2020 Thursday, September 3, 2020 September 16-17, 2020 Friday, September 18, 2020	CSAC Board Meeting RCRC Annual Meeting RCRC Board Meeting	Sacramento Napa County Napa County
October 2020 October 7 - 9, 2020 Wednesday, October 14, 2020 Thursday, October 15, 2020	CSAC Executive Retreat RCRC Executive Committee ESJPA Board Meeting	TBA RCRC Board Room RCRC Board Room
<u>November 2020</u> Wednesday, November 11, 2020	RCRC Executive Committee	RCRC Board Room
December 2020 December 1 - 4, 2020 Thursday, December 3, 2020 Wednesday, December 9, 2020 Thursday, December 10, 2020 December 9 - 11, 2020	CSAC Annual Meeting CSAC Board Meeting RCRC Board Meeting ESJPA Board Meeting CSAC Officers' Retreat	Los Angeles County Los Angeles County <i>RCRC Board Room</i> RCRC Board Room Napa County





To: GSFA Board of Directors

GSFA Board Alternates

GSFA Member County CAO's

GSFA Member County Clerks of the Board

From: Greg Norton, Executive Director

Date: October 21, 2019

Re: Designation of the 2020 GSFA Board of Directors, Delegates and

Alternates - ACTION REQUIRED

Annually the Golden State Finance Authority (GSFA) requires confirmation of each member county's Delegate and Alternate to the GSFA Board of Directors. The first GSFA Board Meeting of 2020 will be held on January 15th in Sacramento.

Upon determination, please provide confirmation of your county's election/appointment, and forward the formal confirmation to GSFA as soon as possible. The confirmation can be sent via e-mail PDF to Maggie Chui at mchui@rcrcnet.org or mailed to:

Golden State Finance Authority 1215 K Street, Suite 1650 Sacramento, CA 95814 Attn: Maggie Chui

Please do not hesitate to contact me if you have any questions or require additional information. Thank you for your assistance with this information.

Attachment

☐ GSFA Designation Form



<u>Designation of 2020 Delegate and Alternate Supervisors for</u> <u>Golden State Finance Authority (GSFA) Board of Directors</u>



CHAIR — MICHAEL KOBSEFF, SISKIYOU COUNTY VICE CHAIR — DENISE CARTER, COLUSA COUNTY EXECUTIVE DIRECTOR — GREG NORTON

TECHNICAL ADVISORY GROUP (TAG)
TAG CHAIR — JIM MCHARGUE, AMADOR COUNTY
TAG VICE CHAIR — TODD STORTI, BUTTE COUNTY
PROGRAM MANAGER — STACI HEATON

To: ESIPA Board of Directors

ESJPA Alternates ESJPA CAO's

ESJPA Clerks of the Board

From: Greg Norton, Executive Director

Date: November 1, 2019

Re: Designation of the 2020 ESJPA Delegates and Alternates -**ACTION REQUIRED**

The first ESJPA Board Meeting of 2020 will be held on Thursday, <u>March 12</u>th in Sacramento. Please complete the attached designation form specifying the official Delegate and Alternate for your county.

Upon the official determination by the county, please provide confirmation of your county's election/appointment. Please forward the formal confirmation to RCRC as soon as possible. The confirmation can be sent via e-mail to mchui@rcrcnet.org, or mailed to:

Rural County Representatives of California 1215 K Street, Suite 1650 Sacramento, CA 95814 Attn: Maggie Chui

Please note that the ESJPA bylaws require that a Supervisor be the Delegate. **Alternates are generally a staff member in charge of solid waste/recycling programs for the county.** While there is no limit on the number of county staff who may attend the ESJPA meetings, only the officially designated Delegate or Alternate from each county will have voting rights.

Additionally, please note that all Delegates and Alternates will be required to comply with the ESJPA conflict of interest code and file a Form 700.

Please do not hesitate to contact me at gnorton@rcrcnet.org or Staci Heaton, ESJPA Program Manager, at sheaton@rcrcnet.org if you have any questions or require additional information. Thank you for your assistance in this matter.

Attachments

ESIPA Designation Form



Designation of 2020 Delegate and Alternates for the

Rural Counties' Environmental Services Joint Powers Authority (ESJPA)

Board of Directors

Date:		
County:		
Delegate:	Supervisor	_
1 st Alternate	p:	-
2 nd Alternate	9:	_
the member co meetings, only	is generally a staff member who is in charge of solid waste /recounty. While there is no limit on the number of county staff who now the officially designated Delegate or Alternate will have voting ates and Alternates will be required to comply with the ESJPA or Form 700.	nay attend the ESJPA g rights. Please note
Authorization	on:	

ESJPA 2019 Delegate and Alternate Roster

County	Delegate	Alternate	2nd Alternate
Alpine	David Griffith	Terry Woodrow	
Amador	Brian Oneto	Jim McHargue	
Butte	Doug Teeter	Todd Storti	
Calaveras	Jack Garamendi	Gary Tofanelli	Joshua Pack
Colusa	Denise Carter	Michael Azevedo	
Del Norte	Gerry Hemmingsen	Tedd Ward	
El Dorado	Lori Parlin	Greg Stanton	Mark Moss
Glenn	John Viegas	Cole Grube	Talia Richardson
Imperial	Michael Kelley	John Gay	Ed Delgado
Inyo	Matt Kingsley	Rick Benson	
Lake	Moke Simon	Lars Ewing	
Lassen	Aaron Albaugh	Tom Valentino	Gracie Phillips
Madera	David Rogers	Ahmad Alkhayyat	Jared Carter
Mariposa	Kevin Cann	Mike Healy	Sam Cerveny
Modoc	Geri Byrne	Kathie Rhoads	Chester Robertson
Mono	Stacy Corless	John Peters	Justin Nalder
Nevada	Dan Miller	Susan Hoek	
Plumas	Kevin Goss	Sharon Thrall	Robert Perreault
Shasta	Les Baugh	John Heath	Pat Minturn
Sierra	Lee Adams	Peter Huebner	Tim Beals
Siskiyou	Michael Kobseff	Ethan Garrett	Arthur Boyd
Tehama	Bob Williams	Rachel Ross	
Trinity	John Fenley	Diane Rader	
Tuolumne	Sherri Brennan	Karl Rodefer	Gretchen Olsen



■ Print

MEETING DATE November 19, 2019 **Departments: Board of Supervisors**

TIME REQUIRED 5 minutes **PERSONS** Chair Peters

Letter of Support for California **SUBJECT**

APPEARING BEFORE THE Department of Fish & Wlldlife **BOARD** Proposition 1 Grant Application

AGENDA DESCRIPTION:

(A brief general description of what the Board will hear, discuss, consider, or act upon)

The proposed letter is in support of a Proposition 1 Grant Application to the California Department of Fish & Wildlife for the John Muir Trail Foundation Wilderness Restoration Program, in the Ansel Adams Wilderness.

RECOMMENDED ACTION:

Approve and authorize Chair to sign letter of support.

FISCAL IMPACT:

None.

CONTACT NAME: Shannon Kendall

PHONE/EMAIL: x5533 / skendall@mono.ca.gov

SEND COPIES TO:

MINUTE ORDER REQUESTED:

☐ YES
☐ NO

ATTACHMENTS:

Click to download

Draft Support Letter

History

Who **Approval** Time

County Administrative Office 11/14/2019 10:47 AM Yes 11/14/2019 10:47 AM County Counsel Yes 11/14/2019 11:57 AM Finance Yes



BOARD OF SUPERVISORS COUNTY OF MONO

P.O. BOX 715, BRIDGEPORT, CALIFORNIA 93517 (760) 932-5533 • FAX (760) 932-5531 Shannon Kendall, Clerk of the Board

California Department of Fish and Wildlife P.O. Box 944209 Sacramento, CA 94244-2090

Re: California Department of Fish & Wildlife, Watershed Restoration Grant Program, October 1, 2019 PSN: John Muir Trail Foundation Wilderness Restoration Project (Ansel Adams Wilderness)

To Whom It May Concern,

On behalf of the Mono County Board of Supervisors, I am writing in support of the above-referenced California Department of Fish & Wildlife (CDFW) Proposition 1 grant application and urge the CDFW's approval. Funding from this grant, and the supporting private donor pledges from the John Muir Trail Foundation, will provide the organization and planning to launch urgently needed mountain meadow, watershed and habitat restoration along an important section of the John Muir Trail (JMT) in the Ansel Adams Wilderness in the Inyo National Forest.

The Sierra Nevada wilderness that is accessed by the historic John Muir Trail has been subjected to very high visitor use for decades that has sharply spiked in recent years. This sustained and increasing public use is such that degradation of the wilderness, watershed and habitat along the most frequented trails and campsites must now be repaired and restored. This program, with matching public and private funds, will start that work and lead to improved local watershed management and general ecological function.

We understand the JMTF Wilderness Restoration Program replicates a program called In the Wild that has been successfully employed by Yosemite National Park since 2012 along a 9-mile segment of the JMT between Tuolumne Meadows and the southeast end of Lyell Canyon. Funded and supported by Yosemite Conservancy, the Department of Interior and Hetch Hetchy Water & Power Company, it is now in its eighth year of operation and is an established and proven model of success. With the support of Yosemite National Park, National Park Service for questions and guidance as the program rolls out, our area will be in the best position to make effective use of this state funding.

We respectfully join Yosemite Conservancy, the Town of Mammoth Lakes, the Sierra Club, the Sierra Club Foundation and others in support of the CDFW grant application by the John Muir

Trail Foundation Wilderness Restoration Program, Ansel Adams Wilderness in the Inyo National Forest. Thank you.

Respectfully Submitted,

John Peters Chair, Mono County Board of Supervisors



<u></u> Print

MEETING DATE	November 19, 2019
--------------	-------------------

Time

TIME REQUIRED

SUBJECT

Closed Session - Human Resources

APPEARING
BEFORE THE
BOARD

AGENDA DESCRIPTION:

(A brief general description of what the Board will hear, discuss, consider, or act upon)

CONFERENCE WITH LABOR NEGOTIATORS. Government Code Section 54957.6. Agency designated representative(s): Steve Barwick, Stacey Simon, Dave Butters, Janet Dutcher, and Anne Larsen. Employee Organization(s): Mono County Sheriff's Officers Association (aka Deputy Sheriff's Association), Local 39 - majority representative of Mono County Public Employees (MCPE) and Deputy Probation Officers Unit (DPOU), Mono County Paramedic Rescue Association (PARA), Mono County Public Safety Officers Association (PSO), and Mono County Sheriff Department's Management Association (SO Mgmt). Unrepresented employees: All.

RECOMMENDED ACTION:	
FISCAL IMPACT:	
CONTACT NAME: PHONE/EMAIL: /	
SEND COPIES TO:	
MINUTE ORDER REQUESTED: ☐ YES ☑ NO	
ATTACHMENTS:	
Click to download No Attachments Available	
History	

Approval

Who



History

Time

REGULAR AGENDA REQUEST

Print

MEETING DATE	November 19, 2019	
TIME REQUIRED SUBJECT	Closed Session - Public Employment	PERSONS APPEARING BEFORE THE BOARD
	AGENDA D	ESCRIPTION:
(A	brief general description of what the Bo	pard will hear, discuss, consider, or act upon)
PUBLIC EMPLOYEE	PERFORMANCE EVALUATION. Govern	nment Code section 54957. Title: County Administrative Officer.
RECOMMENDI	ED ACTION:	
FISCAL IMPAC	T:	
CONTACT NAME: PHONE/EMAIL: /		
SEND COPIES TO:		
MINUTE ORDER REQUESTED: ☐ YES ☑ NO		
ATTACHMENTS:		
Click to download		
No Attachments Available		

Approval

Who



Print

MEETING DATE	November	19, 2019
--------------	----------	----------

TIME REQUIRED

SUBJECT Closed Session - Exposure to

Litigation

APPEARING BEFORE THE BOARD

PERSONS

AGENDA DESCRIPTION:

(A brief general description of what the Board will hear, discuss, consider, or act upon)

CONFERENCE WITH LEGAL COUNSEL – ANTICIPATED LITIGATION. Significant exposure to litigation pursuant to paragraph (2) of subdivision (d) of Government Code section 54956.9. Number of potential cases: one.

RECOMMENDED	ACTION:		
FISCAL IMPACT	:		
CONTACT NAME PHONE/EMAIL:			
SEND COPIES TO:			
MINUTE ORDER	REQUESTED:		
TYES NO			
ATTACHMENTS	:		
Click to download			
No Attachments Available			
History			
Time	Who	Approval	



☐ Print

MEETING DATE November 19, 2019

TIME REQUIRED

SUBJECT

Closed Session - Existing Litigation

APPEARING
BEFORE THE
BOARD

AGENDA DESCRIPTION:

(A brief general description of what the Board will hear, discuss, consider, or act upon)

CONFERENCE WITH LEGAL COUNSEL – EXISTING LITIGATION. Paragraph (1) of subdivision (d) of Government Code section 54956.9. Name of case: *United States, Walker River Paiute Tribe v. Walker River Irrigation District et al*, U.S. District Court of Nevada, Case No. 3:73-cv-00127-MMD-WGC.

RECOMMENDED ACTION:
FISCAL IMPACT:
CONTACT NAME: Jason Canger PHONE/EMAIL: (760) 924-1712 / jcanger@mono.ca.gov
SEND COPIES TO:
MINUTE ORDER REQUESTED: ☐ YES ☑ NO
ATTACHMENTS:
Click to download No Attachments Available

History

Time	Who	Approval
11/13/2019 2:57 PM	County Administrative Office	Yes
11/13/2019 12:50 PM	County Counsel	Yes
11/13/2019 5:37 PM	Finance	Yes



History

Time

REGULAR AGENDA REQUEST

Print

MEETING DATE	November 19, 2019		
TIME REQUIRED SUBJECT	Afternoon Session	PERSONS APPEARING BEFORE THE BOARD	
	AGE	NDA DESCRIPTION:	
(A	brief general description of v	hat the Board will hear, discuss, consider, or act upon)	
	THE AFTERNOON SESSION	I WILL RECONVENE NO EARLIER THAN 1:00 P.M.	
RECOMMEND	RECOMMENDED ACTION:		
FISCAL IMPACT:			
CONTACT NAME: PHONE/EMAIL: /			
SEND COPIES TO:			
MINUTE ORDER REQUESTED:			
☐ YES ☑ NO			
ATTACHMENTS:			
Click to download			
No Attachments Available			

Approval

Who